

Sum of Number_of_Casualties
417883

417883

Urban_or_Rural...

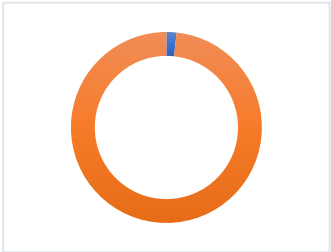
Rural

Urban

Row Labels	Sum of Number_of_Casualties
Fatal	7135
Serious	59312
Slight	351436
Grand Total	417883

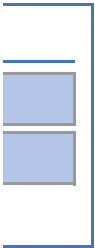
Fatal Severity

Fatal	7135	1.7%
Others	410748	98.3%



Row Labels	Sum of Number_of_Casualties
Agricultural vehicle	1032
Cars	333485
Bus	12798
Van	33472
Bike	33672
Others	3424
Grand Total	417883

1032
333485
12798
33472
33672
3424



Accident Date

All Periods

YEARS ▼

2021

2022

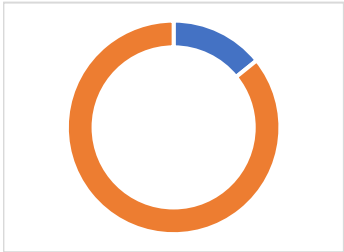
2023

◀

▶

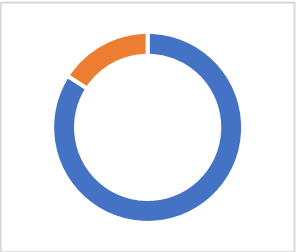
Serious Severity

Serious	59312
Others	358571



Slight Severity

14.2% Slight	351436	84.1%
85.8% Others	66447	15.9%



Car Casualty

Car	333485	79.8%
Others	84398	20.2%

