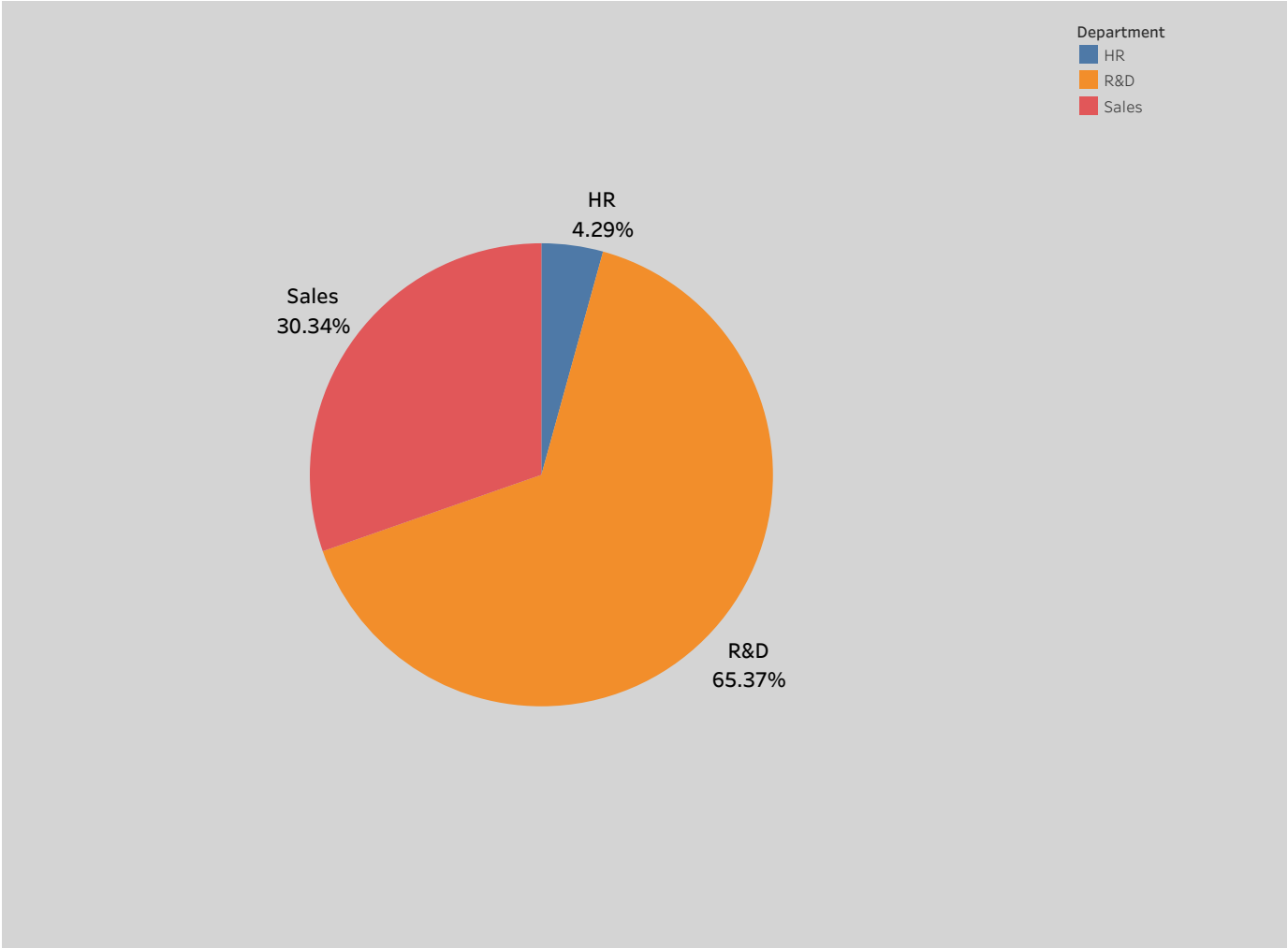


HR Analytics Storyline

R&D deartment has the highest no.of attrition rate i.e.,56.12% ..	The highest no.of employees i.e., 213 are employed at the age of ..	Empolyee are expected to be satisfified sales executive job ro..	Most if the attrtition occurs in the field of Life Sciences
---	---	--	---



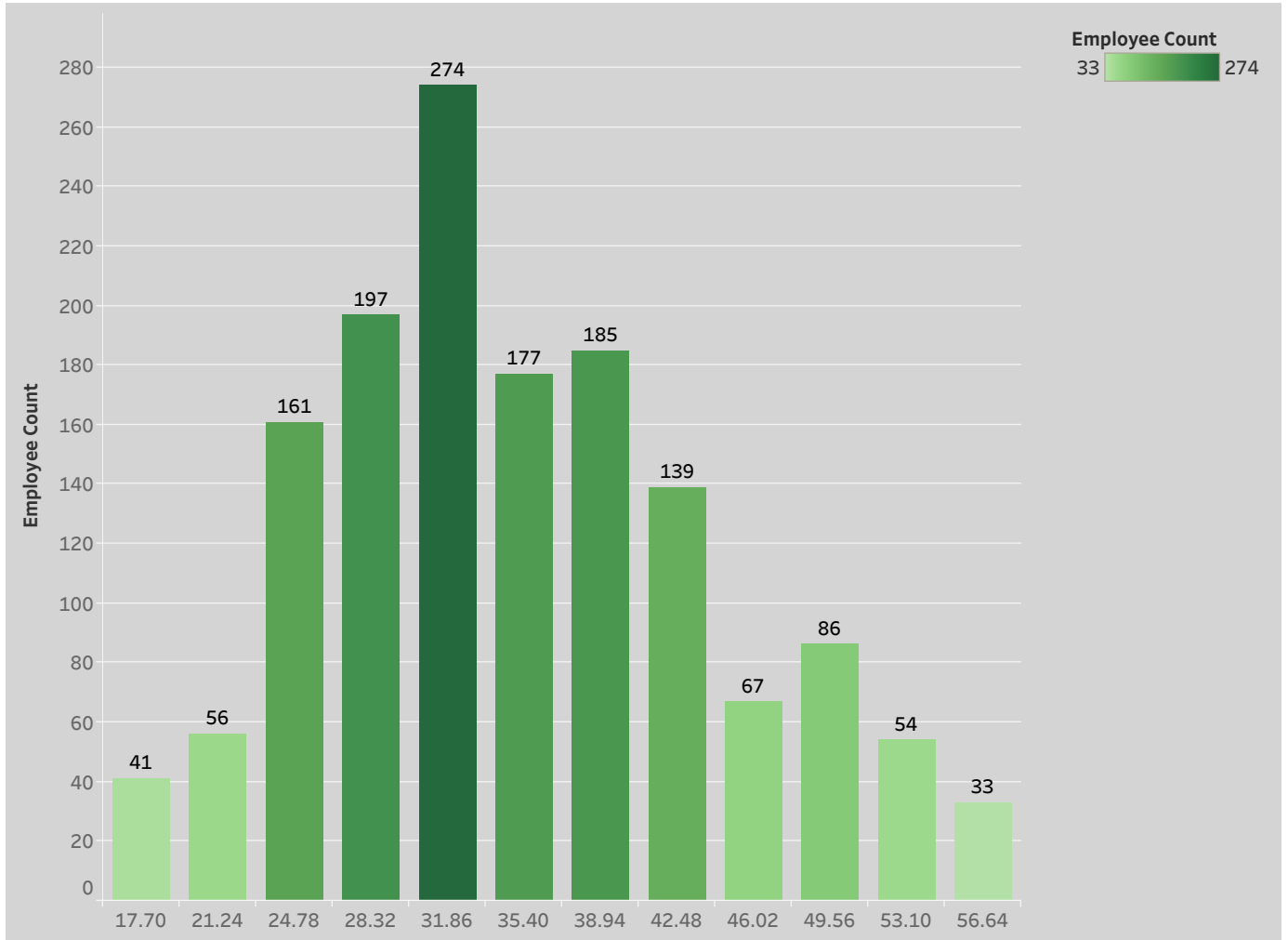
HR Analytics Storyline

R&D deartment has the highest
no.of attrition rate i.e.,56.12% ..

The highest no.of employees i.e.,
213 are employed at the age of ..


Empolyee are expected to be
satisfised sales executive job ro..

Most if the attrrtion accurs in the
field of Life Sciences



HR Analytics Storyline

R&D deartment has the highest no.of attrition rate i.e.,56.12% ..	The highest no.of employees i.e., 213 are employed at the age of ..	Empolyee are expected to be satisfised sales executive job ro..	Most if the attrtition occurs in the field of Life Sciences
---	---	---	---

Job Role	Job Satisfaction				Grand Total	Employee Count 10  112
	1	2	3	4		
Healthcare Representative	26	19	43	43	131	
Human Resources	10	16	13	13	52	
Laboratory Technician	56	48	75	80	259	
Manager	21	21	27	33	102	
Manufacturing Director	26	32	49	38	145	
Research Director	15	16	27	22	80	
Research Scientist	54	53	90	95	292	
Sales Executive	69	54	91	112	326	
Sales Representative	12	21	27	23	83	
Grand Total	289	280	442	459	1,470	

HR Analytics Storyline

R&D deartment has the highest no.of attrition rate i.e.,56.12% ..

The highest no.of employees i.e., 213 are employed at the age of ..

Empolyee are expected to be satisfified sales executive job ro..

Most if the attrrtion occurs in the field of Life Sciences

