

INR
Currency

Total Quantity
116,649

Total Amount
78,592,678

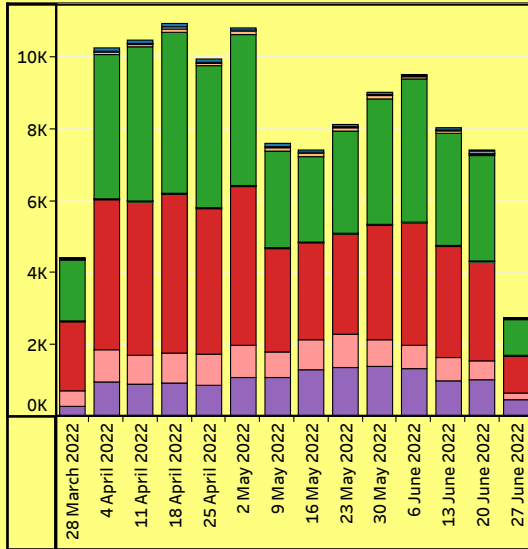
Category
All

Total product
7,190

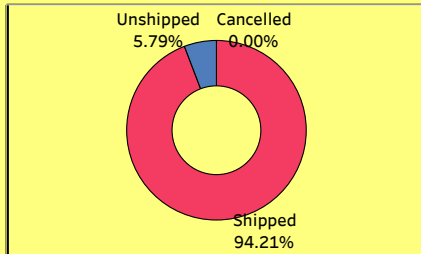
Total Size
11

Total Categories
9

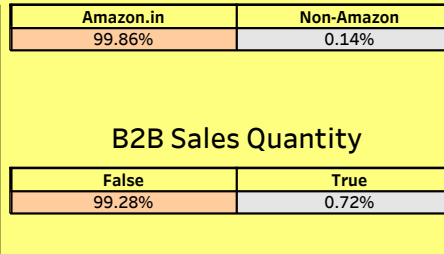
Quatity by Week and Category



Quantity by Courier Status and Category



Quantity by Sales Channels and Category



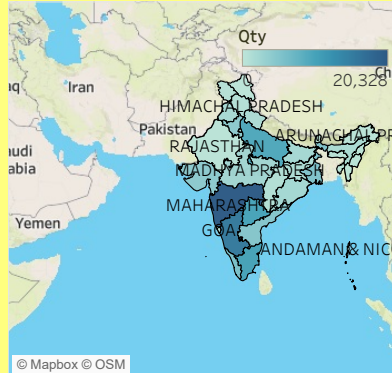
Top 10 State Quality and Category - Ship Service Level

MAHARASHTRA	Expedited	14,790
	Standard	5,538
KARNATAKA	Expedited	11,747
	Standard	4,154
TAMIL NADU	Expedited	7,612
	Standard	2,800
TELANGANA	Expedited	7,469
	Standard	2,784
UTTAR PRADESH	Expedited	6,563
	Standard	2,936
DELHI	Expedited	4,376
	Standard	1,780
KERALA	Expedited	3,904
	Standard	1,909
WEST BENGAL	Expedited	3,853
	Standard	1,465
ANDHRA PRADESH	Expedited	3,425
	Standard	1,394
Gujarat	Expedited	2,744
	Standard	1,405

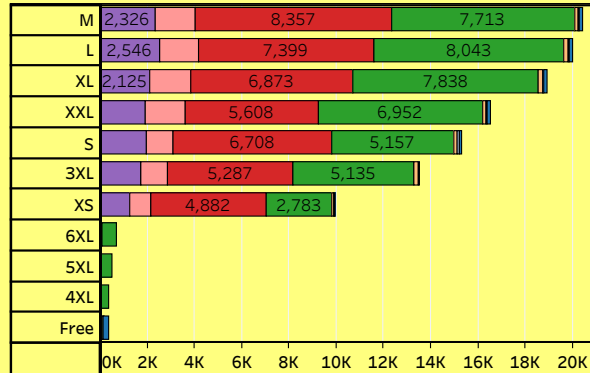
Quantity by Status and Category

Shipped	78,009
Shipped - Delivered t...	28,886
Cancelled	5,657
Shipped - Returned t...	1,970
Shipped - Picked Up	977
Pending	657
Pending - Waiting fo...	283
Shipped - Returning ..	150
Shipped - Out for Del...	35
Shipped - Rejected b...	11
Shipping	8
Shipped - Lost in Tra...	5
Shipped - Damaged	1

Map:Quantity by State



Quantity by Size and Category



Amount by Week and Category

