

# Sales Overview

Year

2019

2020

2021

Month

Jan

Feb

Mar

Apr

May

Jun

Jul

Aug

Sep

Oct

Nov

Dec

Customer City

All

Sub Category

All

Category

All

Product Name

All

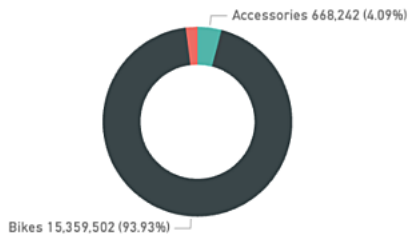
## Sales vs Budget

**16,351,550**

15,300,000.00

1,051,550 ↑

## Sales by Product Category

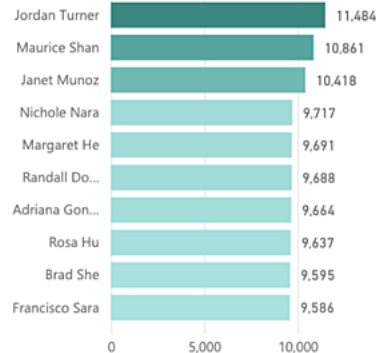


## Sales and Budget by Month

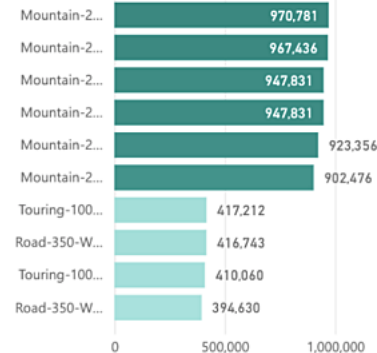
● Sales ● Budget



## Sales by Top 10 Customers



## Sales by Top 10 Products



## Sales by Customer City

