

Sales Performance

2019

\$10,36M

Total Sales

\$4,29M

Total Profit

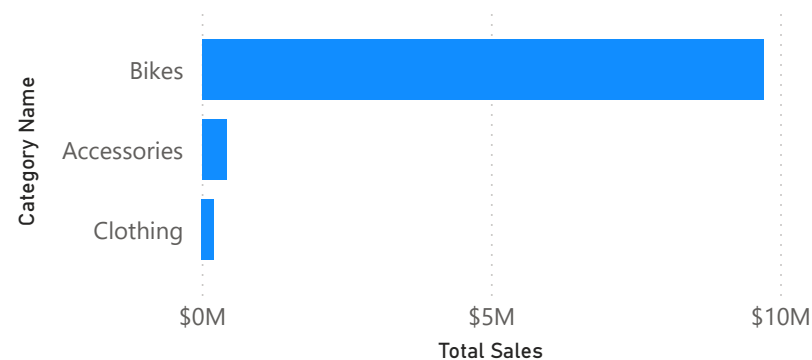
34K

Total Quantity Sold

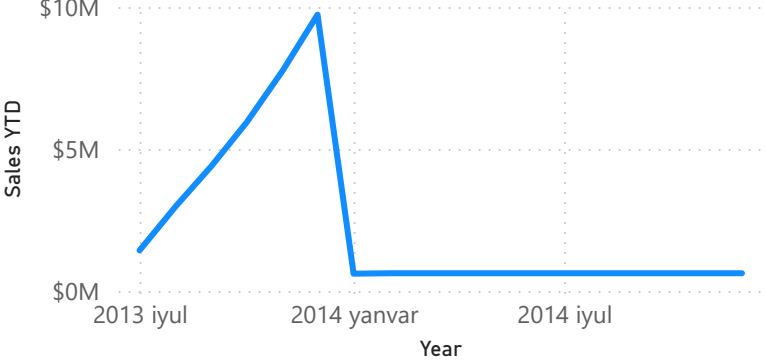
FiscalYear

2013

Total Sales by Category



Sales by Year



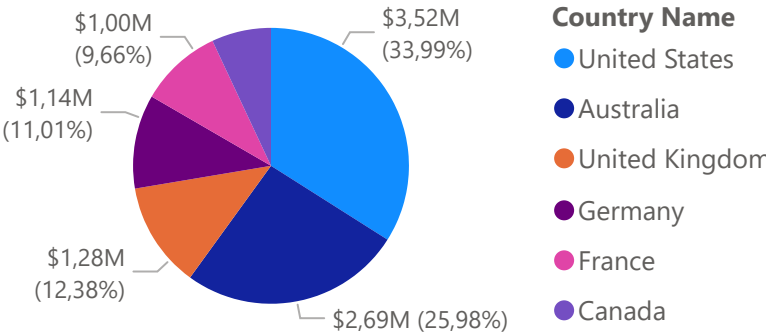
EnglishProductCategoryName

- ☐ (Blank)
- ☐ Accessories
- ☐ Bikes
- ☐ Clothing
- ☐ Components

Sales Growth and Growth Target by FiscalYear

0,06✓
Goal: 5,00% (+28.49%)

Sales by Countries



EnglishCountryRegionName

- ☐ Australia
- ☐ Canada
- ☐ France
- ☐ Germany
- ☐ United Kingdom
- ☐ United States