

# HR ANALYTICS DASHBOARD

## gender distribution



Count Of Employee

1470

Attrition

16.1%

Attrition

237

Avg Monthly Income

6.5K

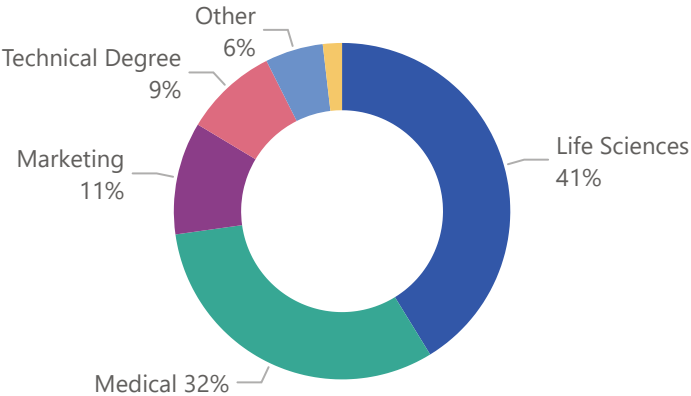
Avg Age Employee

36.92

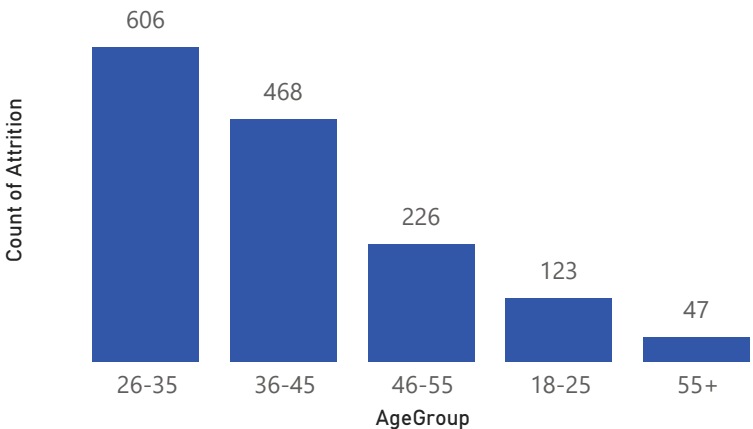
Year At Company

7.01

## Attrition by EducationField



## Attrition by Age



## JobRole

JobRole	1	2	3	4	Total
Healthcare Representative	2	2	1	4	9
Human Resources	5	2	3	2	12
Laboratory Technician	20	8	21	13	62
Manager	1	2	1	1	5
Manufacturing Director	2	2	4	2	10
Research Director	0	1	1	0	2
Research Scientist	13	10	15	9	47
Sales Executive	16	9	18	14	57
Sales Representative	7	10	9	7	33
Total	66	46	73	52	237

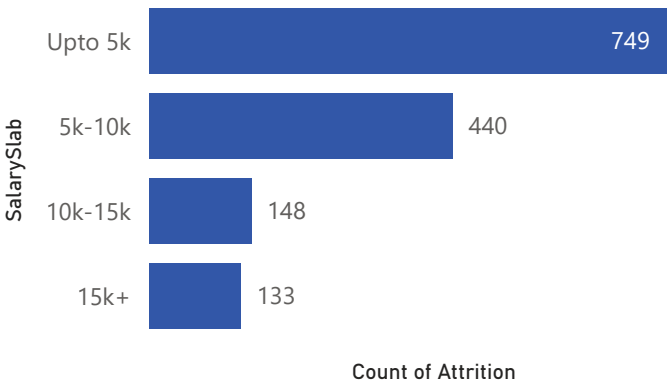
Department

Human Resou...

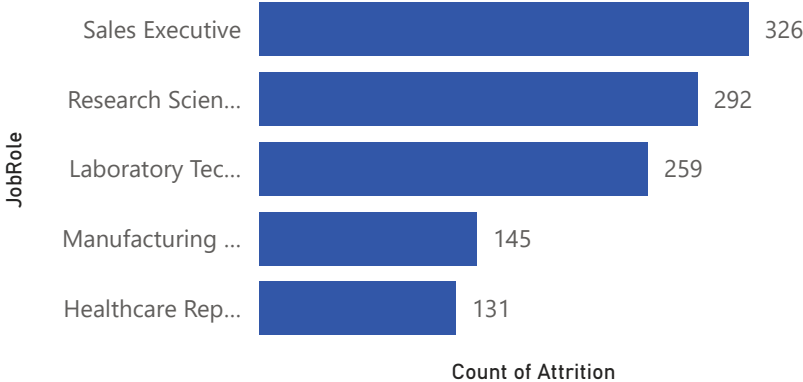
Resea... & Devel...

Sales

## Salary Slab



## Job Role



## Year At Company

