

COFEE SHOP SALES

\$698.5K

Total Sales

1.44

Average order

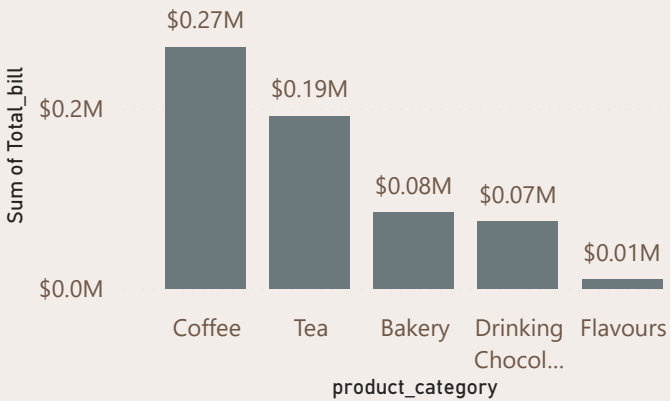
4.68

Average bill per person

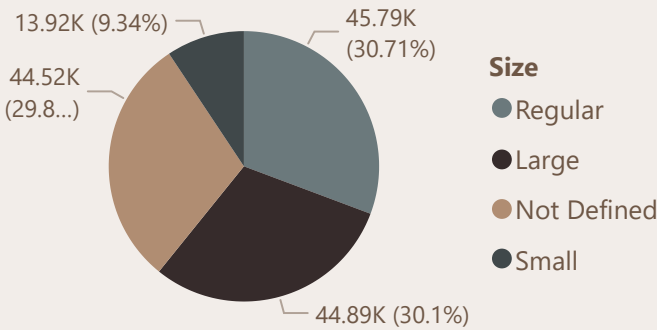
149.12K

Total FootFall


Sum of Total_bill by product_category



Count of transaction_qty by Size



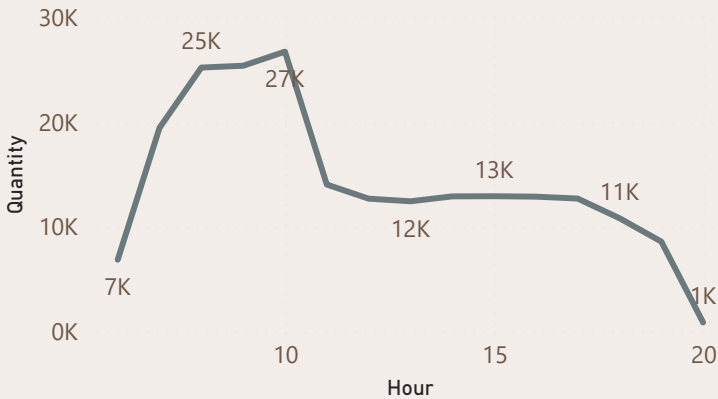
Footfall & Sales Over Various Store location



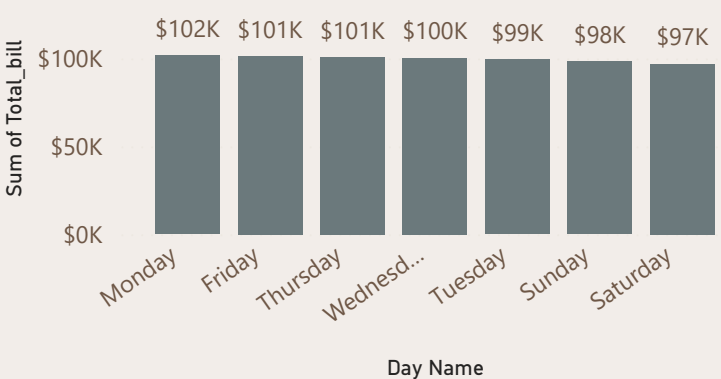
Month Name

- ☐ April
- ☐ February
- ☐ January
- ☐ June
- ☐ March
- ☐ May

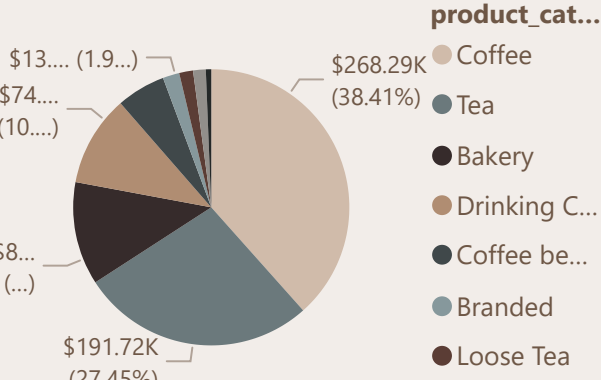
Quantity Ordered Based on Hours



Sum of Total_bill by Day Name



Category % Distribution



Day Name

- ☐ Friday
- ☐ Monday
- ☐ Saturday
- ☐ Sunday
- ☐ Thursday
- ☐ Tuesday
- ☐ Wednesd...

Top 5 Product

product_type	Sum of Total_bill
Barista Espresso	\$91,345
Brewed Black tea	\$46,590
Brewed Chai tea	\$75,714
Gourmet brewed coffee	\$69,135
Hot chocolate	\$74,441
Total	\$357,225

store_location	Sum of Total_bill
Astoria	\$231,586
Hell's Kitchen	\$236,336
Lower Manhattan	\$230,574
Total	\$698,496

product_category	Sum of Total_bill
Bakery	\$84,344
Branded	\$13,607
Coffee	\$268,291
Coffee beans	\$40,008
Drinking Chocolate	\$74,441
Flavours	\$10,386
Loose Tea	\$11,302
Packaged Chocolate	\$4,400
Tea	\$191,717
Total	\$698,496

store_location	Count of transaction_id
Astoria	50599
Hell's Kitchen	50735
Lower Manhattan	47782
Total	149116

Hour	Sum of transaction_qty
6	6865
7	19449
8	25197
9	25370
10	26713
11	14035
12	12690
13	12439
14	12907
15	12923
16	12881
17	12700
18	10826
19	8595
20	880
Total	214470

Day Name	Sum of Total_bill
Friday	\$101,326
Monday	\$101,619
Saturday	\$96,865
Sunday	\$98,285
Thursday	\$100,680
Tuesday	\$99,437
Wednesday	\$100,284
Total	\$698,496

Month Name	Sum of Total_bill
April	\$118,868
February	\$76,152
January	\$81,587
June	\$166,439
March	\$98,770
May	\$156,680
Total	\$698,496

Size	Count of transaction_qty
Large	44885
Not Defined	44518
Regular	45789
Small	13924
Total	149116

product_category	Sum of Total_bill
Bakery	\$84,344
Coffee	\$268,291
Coffee beans	\$40,008
Drinking Chocolate	\$74,441
Tea	\$191,717
Total	\$658,801