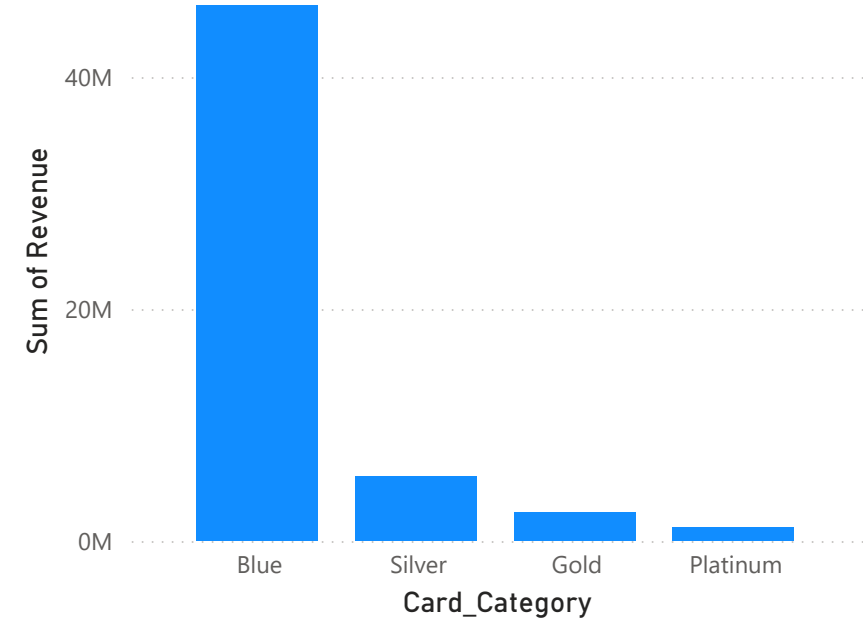
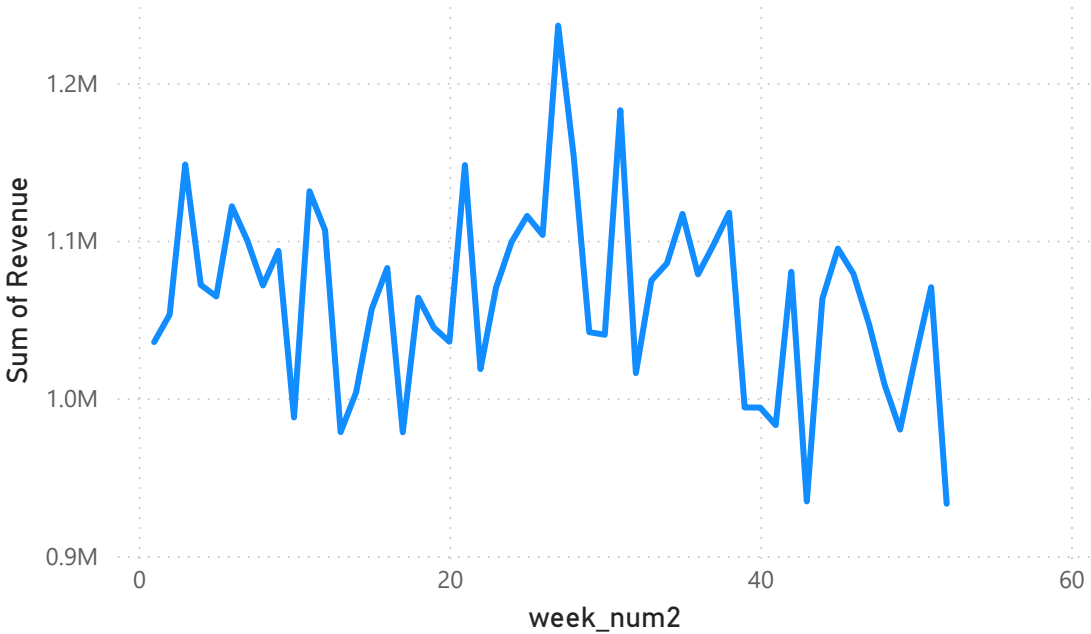




Sum of Revenue by Card_Category



Sum of Revenue by week_num2



week_num2	Previous_Week_Revenue	Current_Week_Revenue	wow_revenue
52	1070439	933134	-12.8%
51	1026549	1070439	4.3%
50	980152	1026549	4.7%
49	1008777	980152	-2.8%
48	1047120	1008777	-3.7%
47	1078915	1047120	-2.9%
46	1094927	1078915	-1.5%
45	1063063	1094927	3.0%
44	934631	1063063	13.7%
43	1080205	934631	-13.5%
42	982974	1080205	9.9%
41	994114	982974	-1.1%
40	994184	994114	-0.0%
39	1117638	994184	-11.0%
38	1097403	1117638	1.8%

Delinquent_Acc	Blue-collar	Businessman	Govt	Retirees	Selfemployeed	White-collar	Total
0	14.76%	17.81%	13.97%	9.15%	23.82%	14.41%	93.93%
1	0.86%	1.00%	1.12%	0.60%	1.65%	0.84%	6.07%
Total	15.62%	18.81%	15.09%	9.75%	25.47%	15.26%	100.00%

Activation_30_Days	%GT Count of Delinquent_Ac
0	42.53%
1	57.47%
Total	100.00%

Credit Card Transaction Report

Week_Start_Date

All

state_cd

All

Revenue

55M

Total Interest

7.8M

Amount

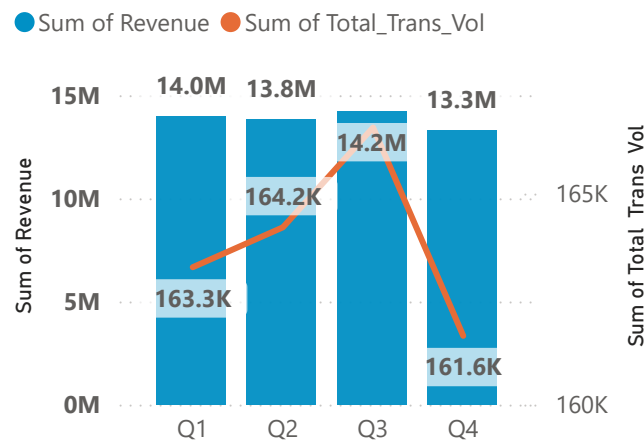
45M

Count

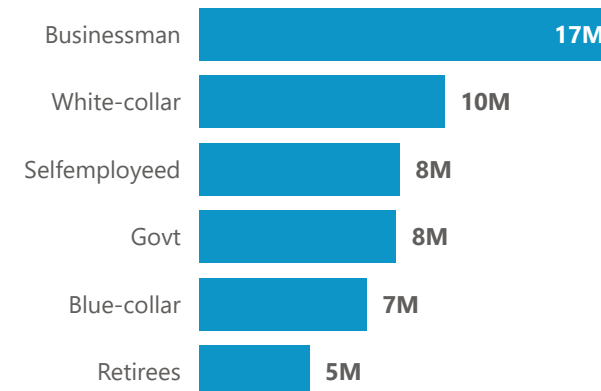
656K

Card_Category	Sum of Revenue	Sum of Total_Trans_Amt	Sum of Interest_Earned
Platinum	1135608	953314	161629
Gold	2454072	2024078	373784
Silver	5586332	4586746	812081
Blue	46139398	36957875	6495888
Total	55315410	44522013	7843382

QTR Revenue and Total Transaction Count



Revenue by Job Type



Low

Med

High

Silver

Blue

Gold

Platinum

Q4

Q3

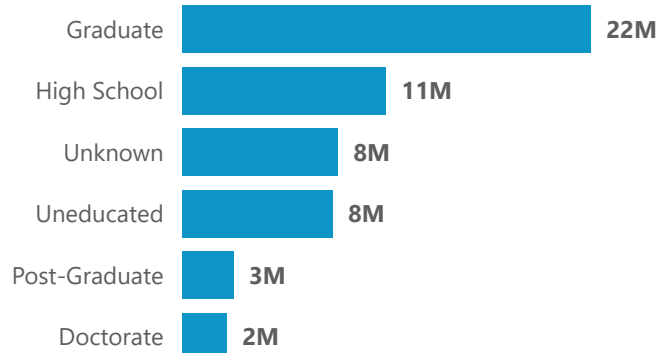
Q2

Q1

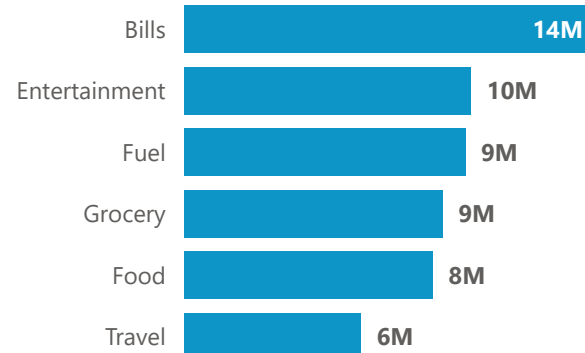
F

M

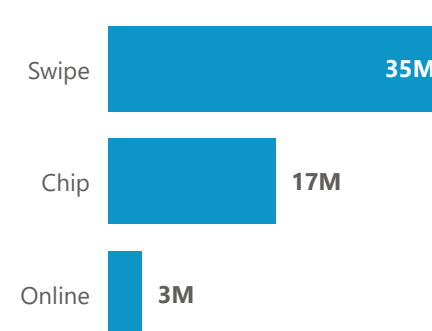
Revenue by Education Type



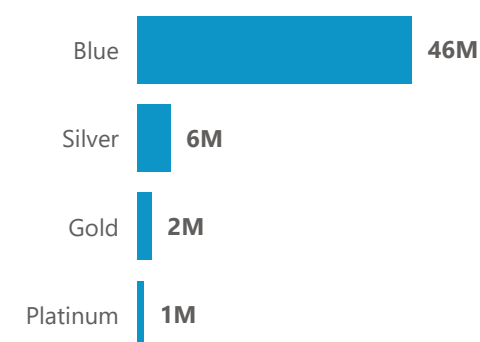
Revenue by Expenditure Type



Revenue by Card Type



Revenue by Card Type



Credit Card Customer Report

Week_Start_Date

All

Silver

Blue

Gold

Platinum

Revenue

55M

Total Interest

7.8M

Income

576M

CSS

3.19

Swipe

Online

Chip

M

30M

F

25M

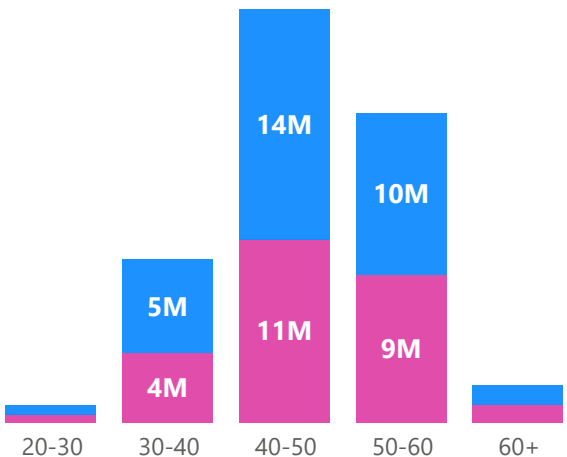
Q4

Q3

Q2

Q1

Revenue by Age Group



Customer_Job

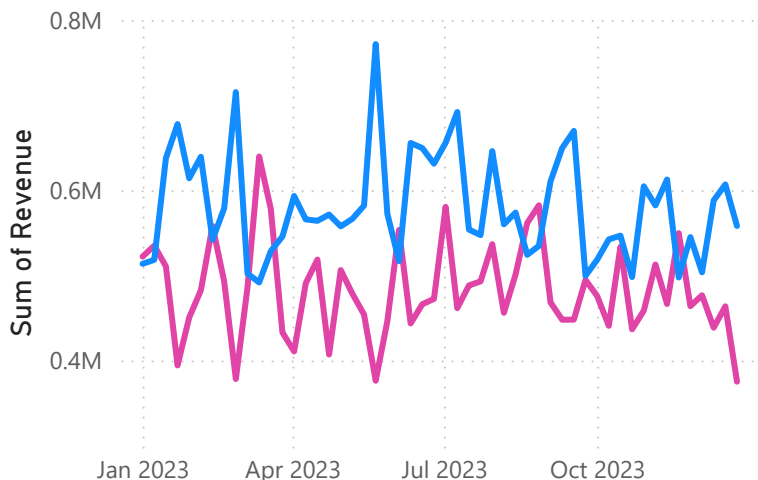
Sum of Revenue

Sum of Interest_Earned

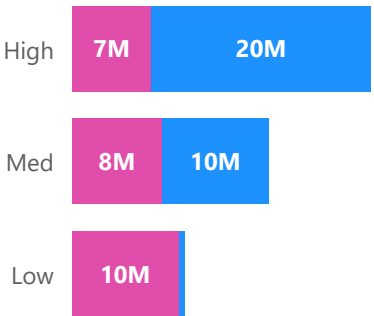
Sum of Income

Businessman	17387832	2539390	186959919
White-collar	10114656	1441074	103930055
Selfemployeed	8261758	1119742	75313288
Govt	8111701	1160016	88773989
Blue-collar	6904279	952801	72262158
Retirees	4535184	630359	48675030
Total	55315410	7843382	575914439

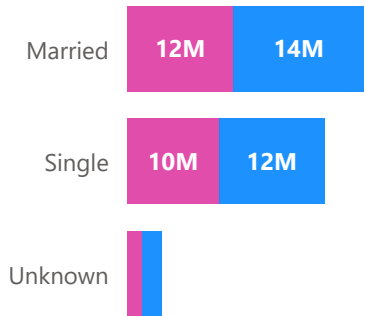
Sum of Revenue by Year, Month, Day and Gender



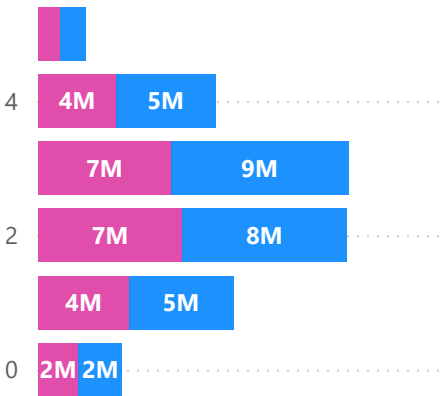
Revenue by Income Group



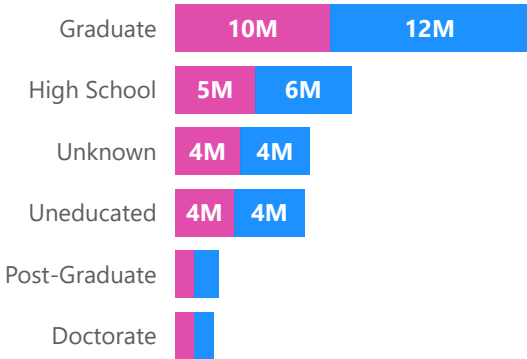
Revenue by Martial status



Revenue by Dependent Count



Revenue by Education Level



Top 5 States

