



Sales Dashboard

2019



City

All

Day

- ☐ Sunday
- ☐ Monday
- ☐ Tuesday
- ☐ Wednesday
- ☐ Thursday
- ☐ Friday
- ☐ Saturday

Month

- ☐ Jan 19
- ☐ Feb 19
- ☐ Mar 19
- ☐ Apr 19
- ☐ May 19
- ☐ Jun 19
- ☐ Jul 19
- ☐ Aug 19
- ☐ Sep 19
- ☐ Oct 19
- ☐ Nov 19
- ☐ Dec 19



34.49M

TOTAL SALES



209K

SALES QUANTITY



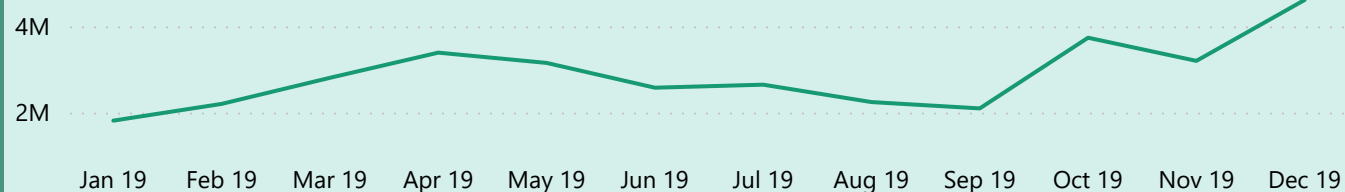
0.59%

PROFIT MARGIN

Product

All

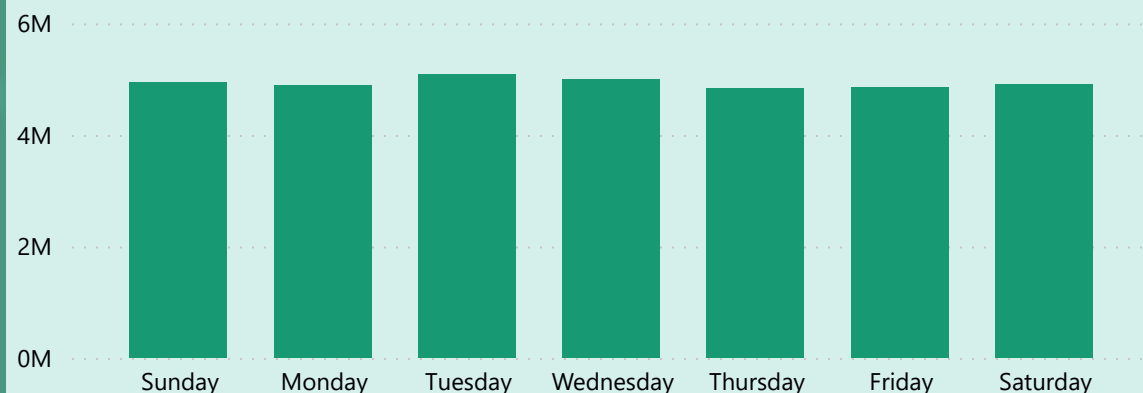
Sales Trend by Month



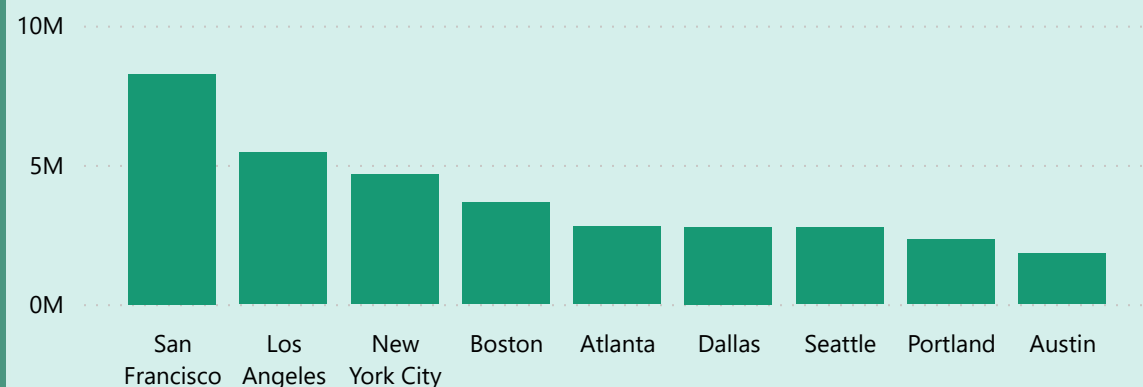
Top 5 Product by Sales



Sales Distribution by Weekday



Sales by City



Top 5 Product by Sold Quantity

