



Finance Dashboard

Component

All

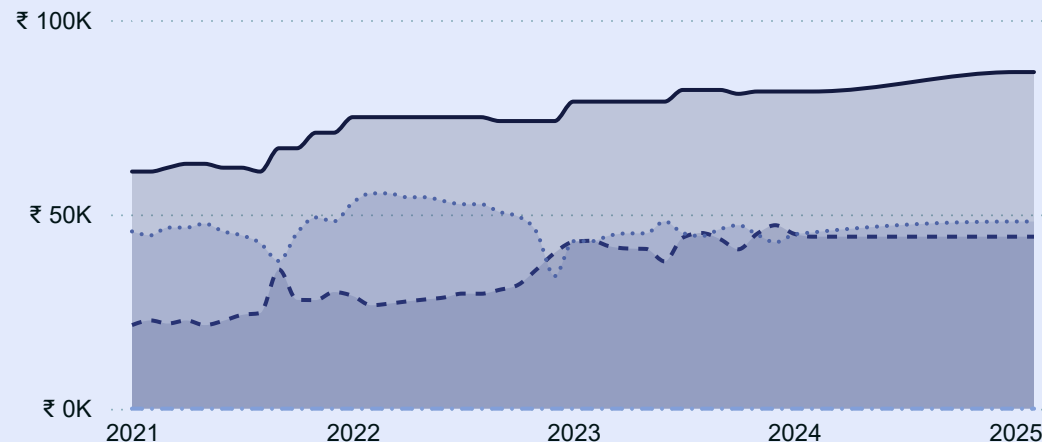


2024

2025

Income, Expense, Savings and Target by Year and Month

Income Expense Savings Target



₹ 2.97M
Income

Income Growth%
3.01% ▲

46%
Expense%

Expense Growth%
3.36% ▲

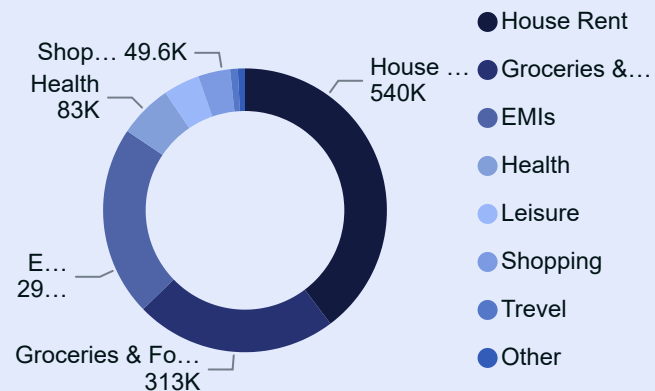
63%
Saving%

Exp vs Sav%
-17.59% ▼

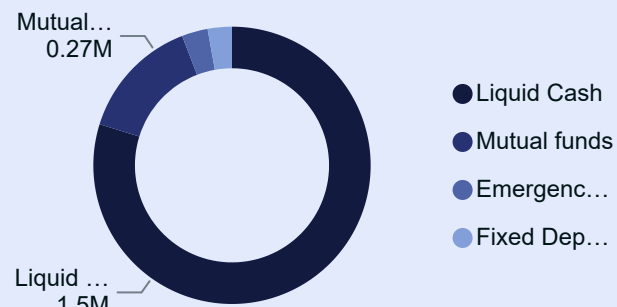
₹ 3.49M
Total Worth

Monthly Growth%
2.66% ▲

Spendings



Savings



Type	2021	2022	2023
Expense	₹ 3,03,333	₹ 3,64,318	₹ 5,14,09
Income	₹ 7,71,000	₹ 8,96,000	₹ 9,64,20
Savings	₹ 5,44,400	₹ 6,10,900	₹ 5,39,70
Target	₹ 3	₹ 4	₹
Total	₹ 16,18,736	₹ 18,71,222	₹ 20,17,99



INCOME

Component

All

Income
₹ 2.97M

Income Growth%
3.01% ▲

Avg Monthly Income
74.19K

Best Month
Jan-25

Highest Income Source
Salary

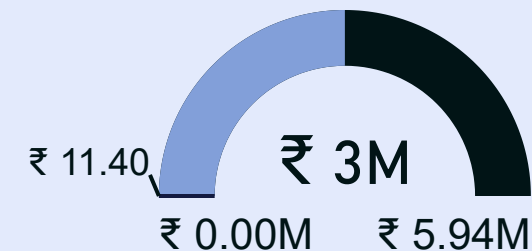
Highest Income Value
2.80M



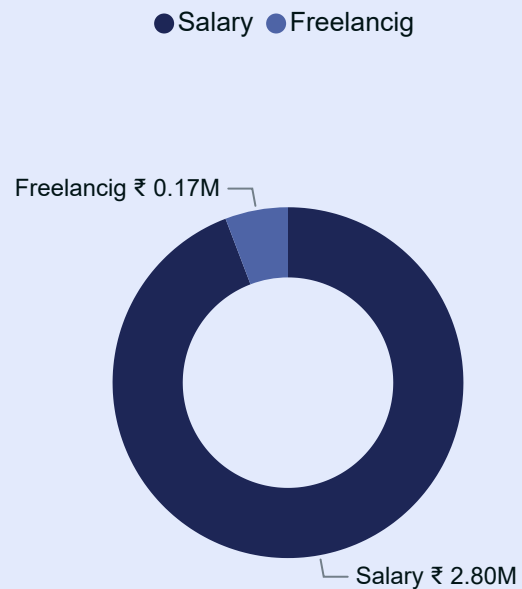
2024

2025

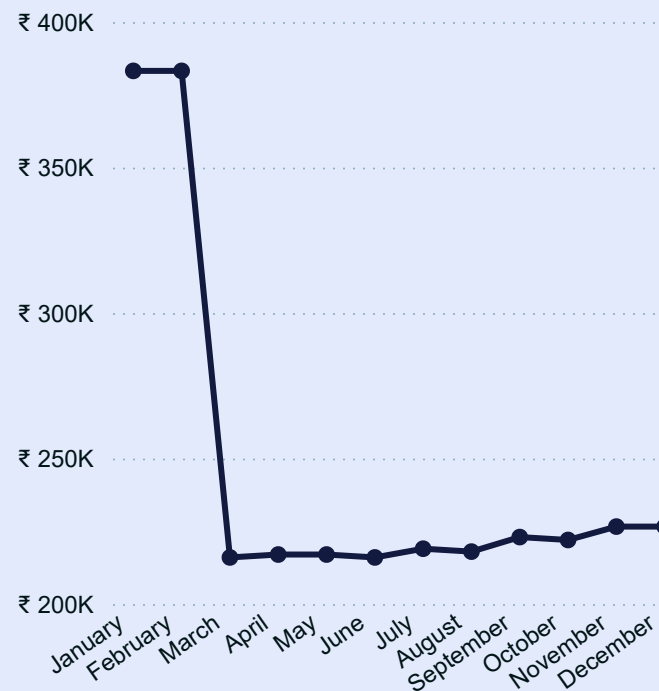
Income and Target



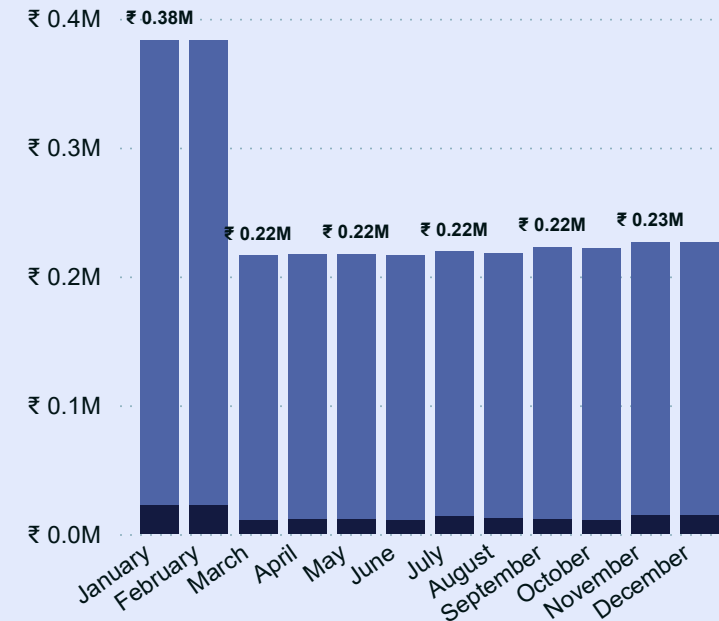
Income by Component



Income by Month



Income by Month and Component





Expenses

Component

All

Expense
1.36M

Expense Growth Display

3.36% ▲

Avg Monthly Expenses
33.99K

Most Expense Month

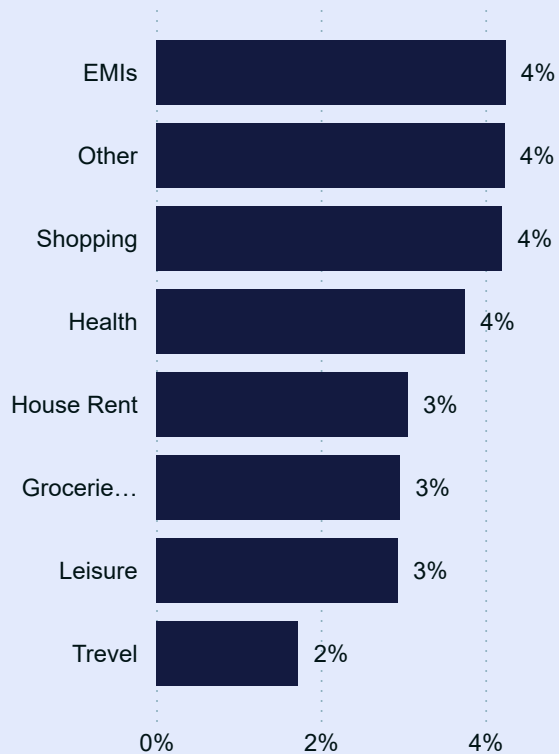
Dec-23

Highest Expenses Source
House Rent

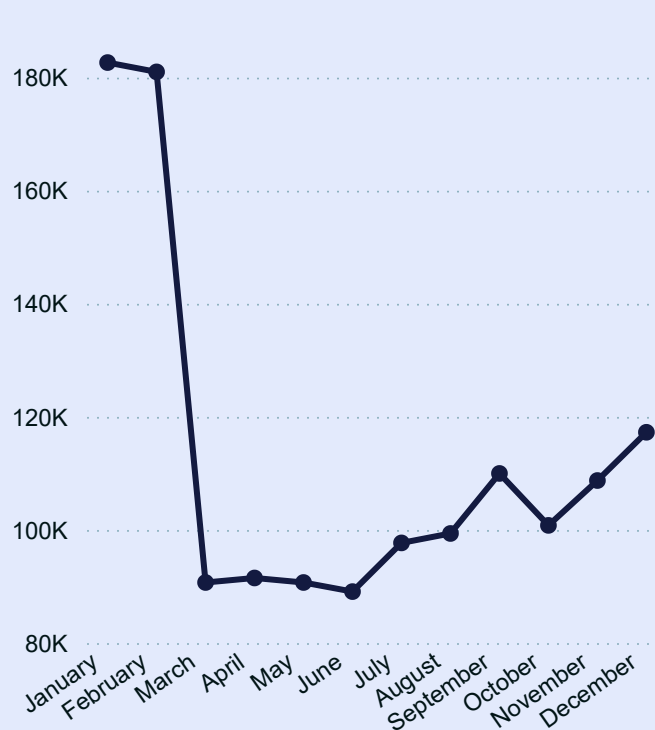
Highest Expense Value

540.00K

Expense Growth% by Component



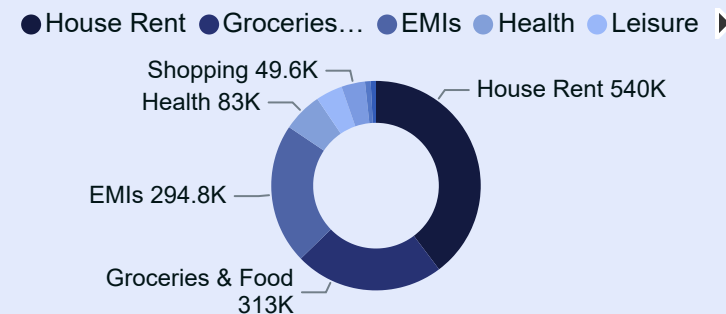
Expense by Month



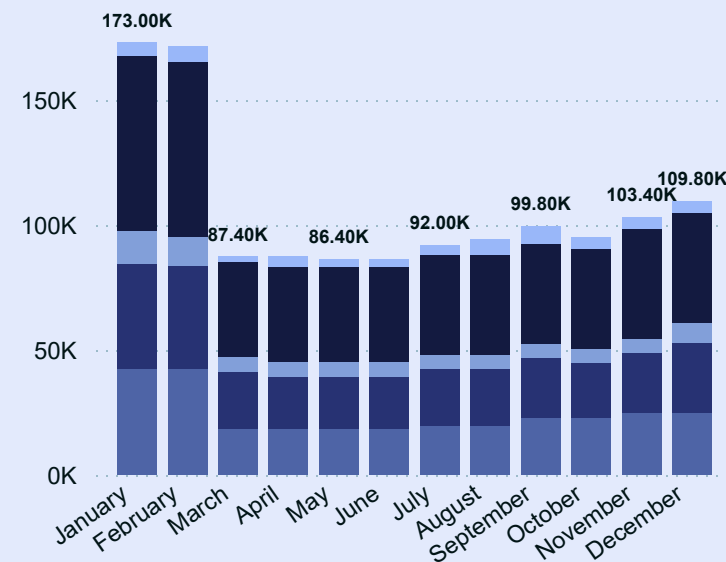
2024

2025

Expense by Component



Expense by Month and Component





Savings

Component

All

Savings
1.88M

Savings Growth%
3%

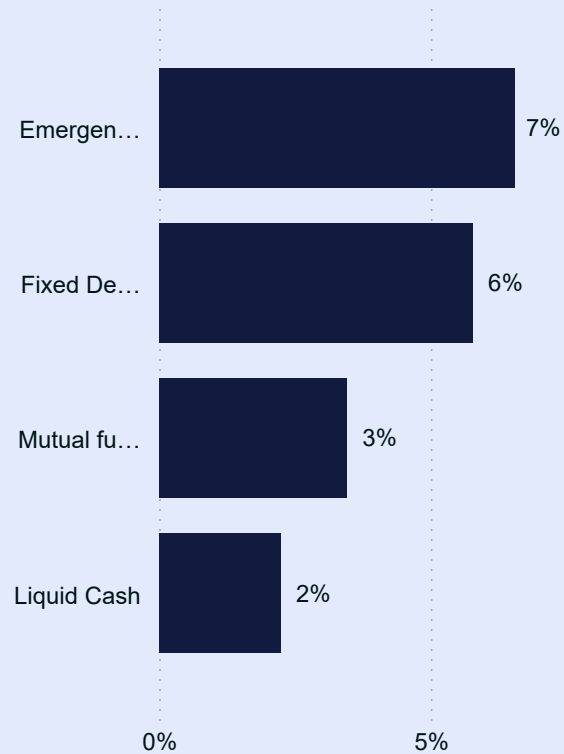
Avg Monthly Savings
47.04K

Best Savings Month
Mar-22

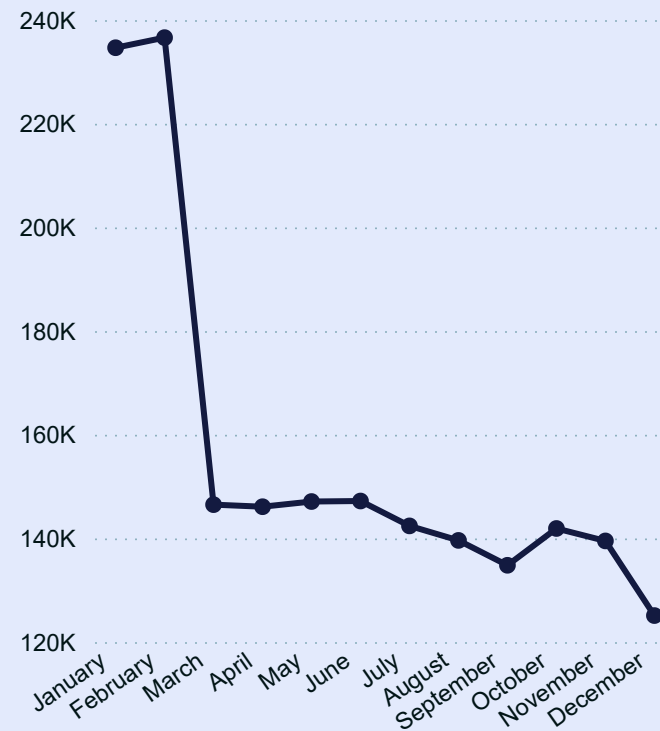
Highest Savings Source
Liquid Cash

Highest Savings Value
1.50M

Savings Growth% by Component



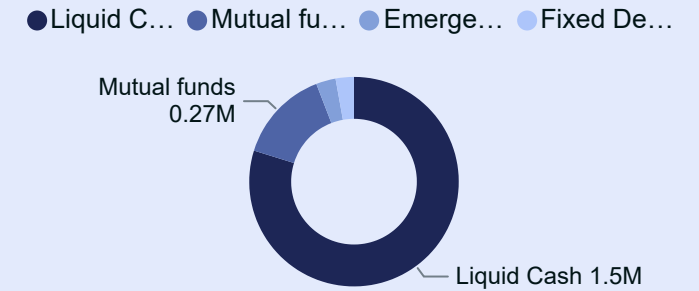
Savings by Month



2024

2025

Savings by Component



Income, Expense and Savings by Year

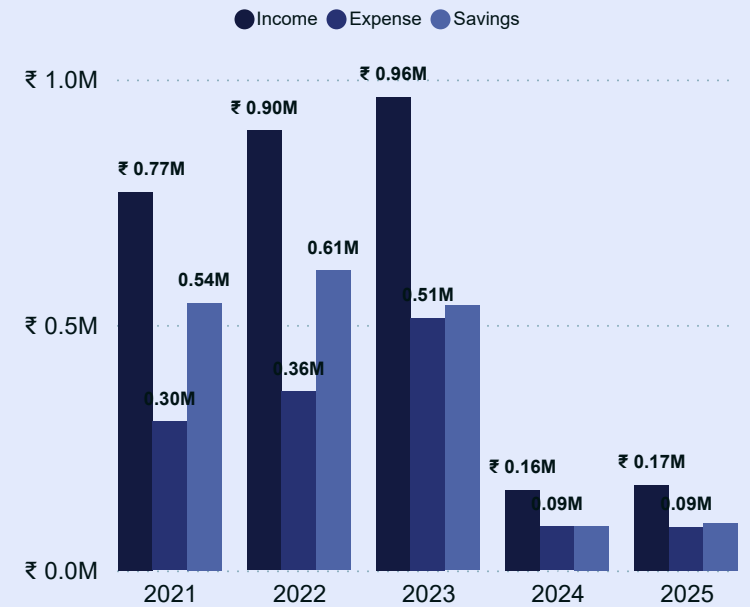




Table title

Year	2021					2022							2023
Component	Income	Savings	Expense	Target	Total_value	Income	Savings	Expense	Target	Total_value	Income	Savings	
Emergency Fund		20,000.00			₹ 20,000		15,000.00			₹ 15,000		9,000.00	
EMIs			44,800.00		₹ 44,800			78,000.00		₹ 78,000			
Fixed Deposit		18,000.00			₹ 18,000		13,000.00			₹ 13,000		11,200.00	
Freelancig	₹ 27,000.00				₹ 27,000	₹ 56,000.00				₹ 56,000	₹ 63,000.00		
Groceries & Food			74,000.00		₹ 74,000			91,000.00		₹ 91,000			
Health			12,000.00		₹ 12,000			22,000.00		₹ 22,000			
House Rent			1,32,000.00		₹ 1,32,000			1,52,000.00		₹ 1,52,000			
Leisure			17,600.00		₹ 17,600			12,600.00		₹ 12,600			
Liquid Cash		4,33,400.00			₹ 4,33,400		5,05,900.00			₹ 5,05,900		4,33,500.00	
Mutual funds		73,000.00			₹ 73,000		77,000.00			₹ 77,000		86,000.00	
Other			3,733.00		₹ 3,733			2,218.00		₹ 2,218			
Salary	₹ 7,44,000.00				₹ 7,44,000	₹ 8,40,000.00				₹ 8,40,000	₹ 9,01,200.00		
Savings				3.00	₹ 3				3.60	₹ 4			
Shopping			13,000.00		₹ 13,000			5,000.00		₹ 5,000			
Trevel			6,200.00		₹ 6,200			1,500.00		₹ 1,500			
Total	₹ 7,71,000.00	5,44,400.00	3,03,333.00	3.00	₹ 16,18,736	₹ 8,96,000.00	6,10,900.00	3,64,318.00	3.60	₹ 18,71,222	₹ 9,64,200.00	5,39,700.00	