

Credit Card Transaction Report

Q4

Q3

Q2

Q1

Week_Start_Date

All

Revenue

55M

Amount

45M

Interest

7.8M

Count

656K

Card_Category Revenue Total_Trans Interest_Earned

Blue 46139398 36957875 64,95,887.74

Silver 5586332 4586746 8,12,081.28

Gold 2454072 2024078 3,73,784.16

Platinum 1135608 953314 1,61,629.05

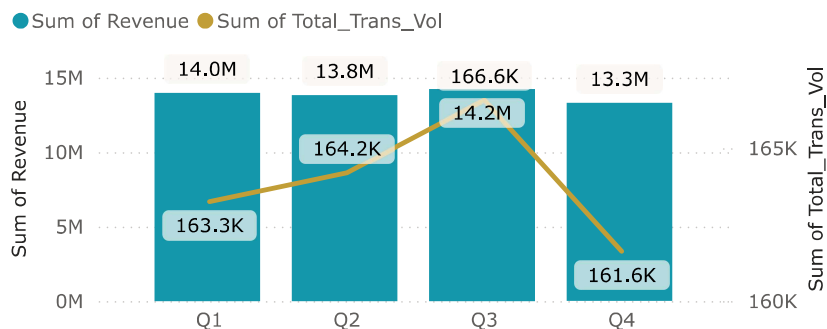
Total 55315410 44522013 78,43,382.23

Medium Low High

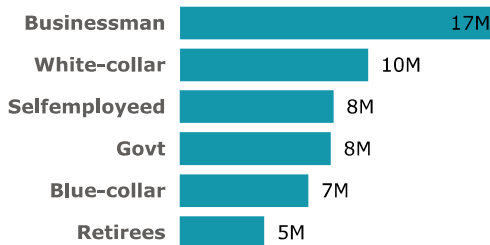
Silver Blue Gold Plat...

F M

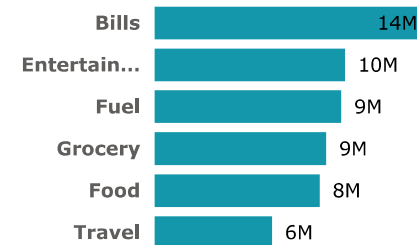
QTR Revenue and Total trans count



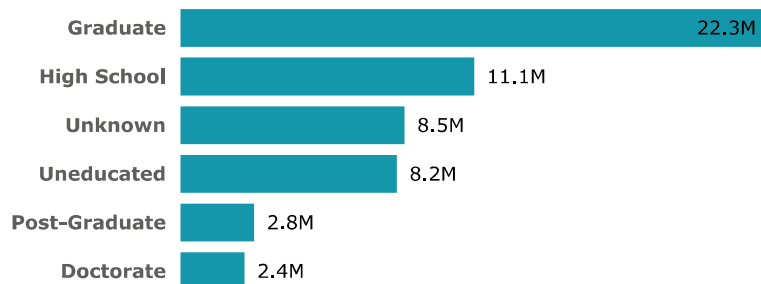
Revenue by Job Type




Revenue by Exp Type



Revenue by Education



Revenue by Card Category



Revenue by Chip used

