

Credit Card Transaction Report

Q4

Q3

Q2

Q1

Week_Start_Date

All

Revenue

55M

Amount

45M

Interest

7.8M

Count

656K

Card_Category

Revenue

Total_Trans

Interest_Earned

Blue

46139398

36957875

64,95,887.74

Silver

5586332

4586746

8,12,081.28

Gold

2454072

2024078

3,73,784.16

Platinum

1135608

953314

1,61,629.05

Total

55315410

44522013

78,43,382.23

Medium

Low

High

Silver

Blue

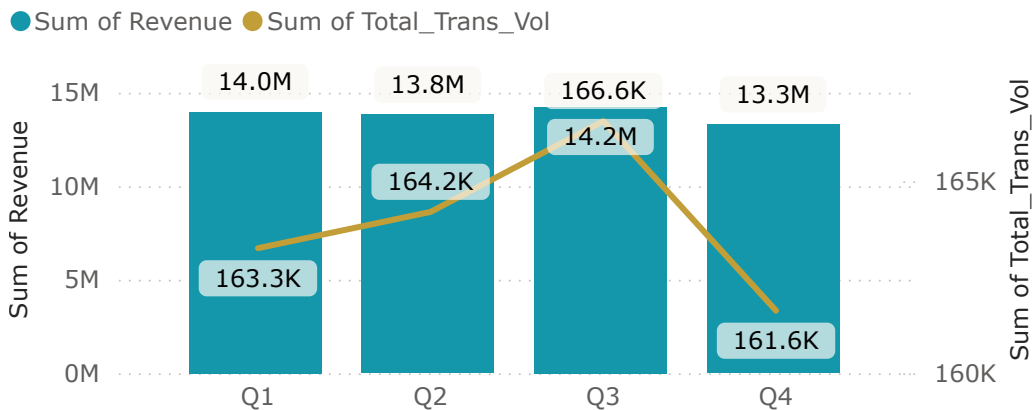
Gold

Plat...

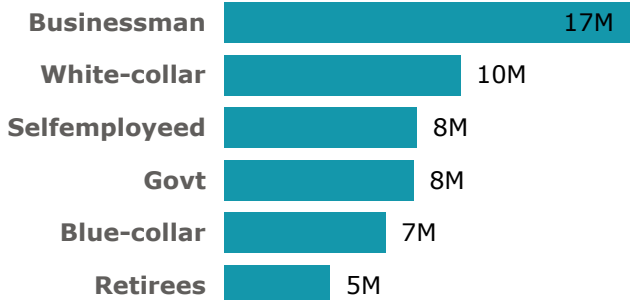
F

M

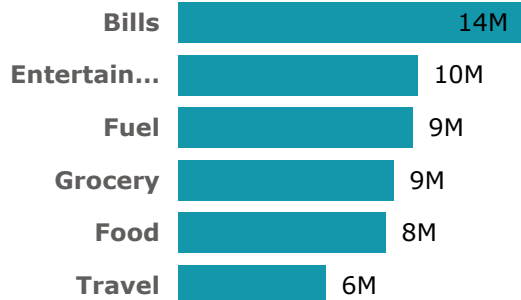
QTR Revenue and Total trans count



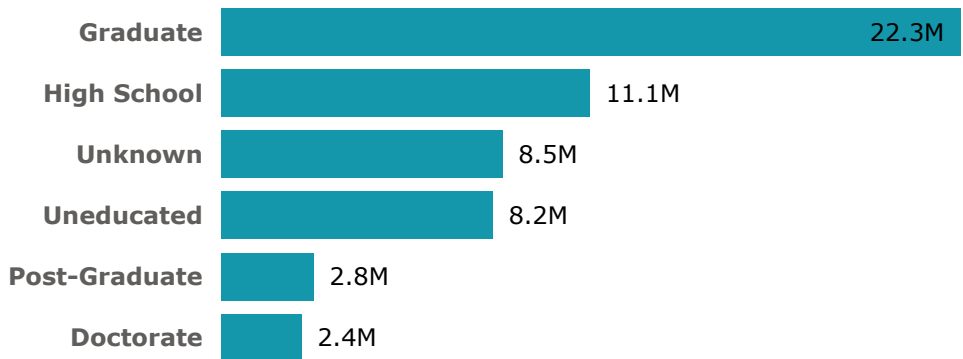
Revenue by Job Type




Revenue by Exp Type



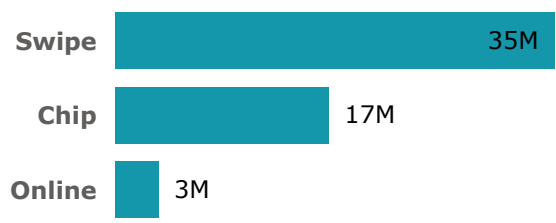
Revenue by Education



Revenue by Card Category



Revenue by Chip used



Credit Card Customer Report

Q4

Q3

Q2

Q1

Week_Start_Date

All

Revenue

55M

Interest

7.8M

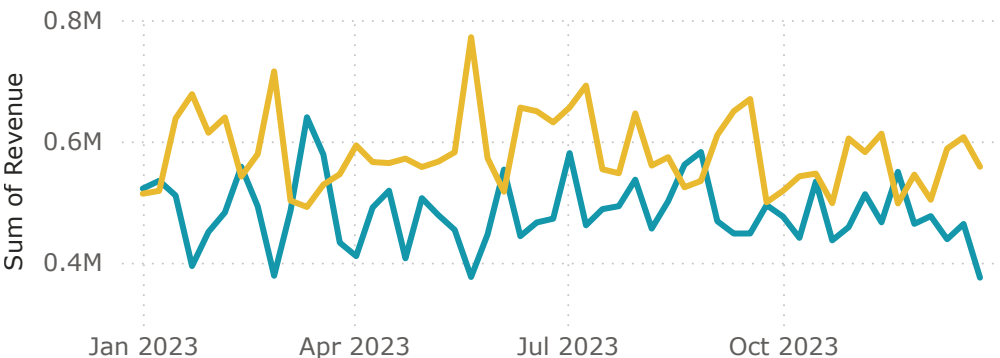
Income

588M

CSS

3.19

Revenue by Week



Customer_Job	Revenue	Income	Interest_Earned
Businessman	17387832	190350431	25,39,390.31
White-collar	10114656	105618475	14,41,073.93
Selfemployeed	8261758	77659931	11,19,741.81
Govt	8111701	90834727	11,60,016.37
Blue-collar	6904279	73516911	9,52,800.57
Retirees	4535184	49619308	6,30,359.24
Total	55315410	587599783	78,43,382.23

Swipe

Online

Chip

Silver

Blue

Gold

Plat...

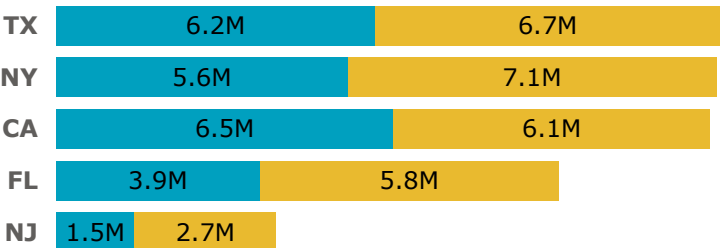
M

30M

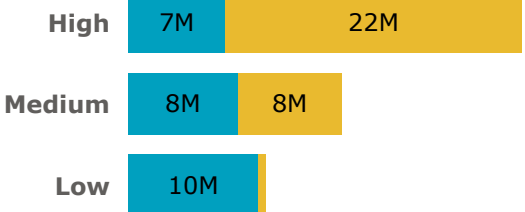
F

25M

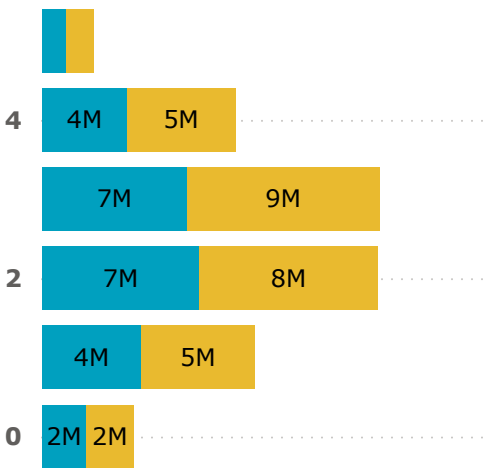
Top 5 States



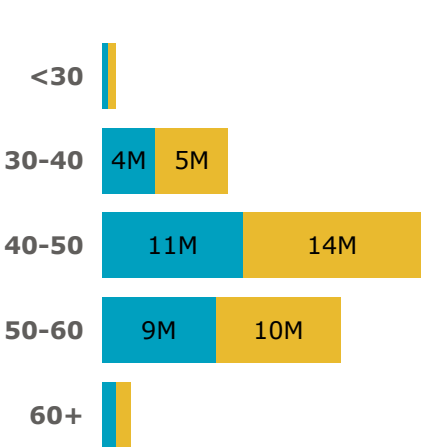
Revenue by Income Group



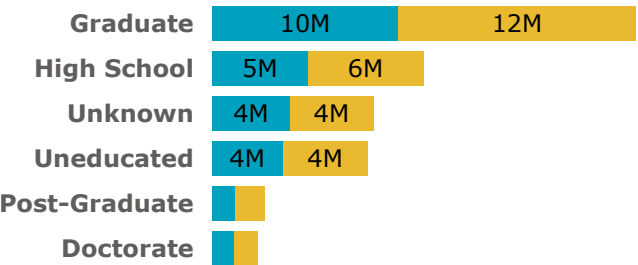
Revenue by Dependent



Revenue by Age Group



Revenue by Education



Revenue by Marital Status

