

Employee Retention Analysis

Professional Presentation (Corporate Style)

Dashboard Visuals

EMPLOYEE RETENTION ANALAYSIS

TOTAL EMPLOYEES

19K

total_employee

EMPLOYEES STAYED

14K

employee_stayed

EMPLOYEES LEFT

4777

employee_left

ATTRITION RATE

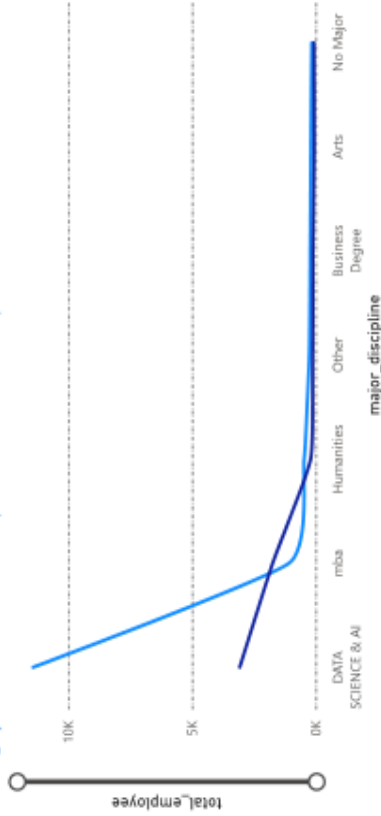


FILETER

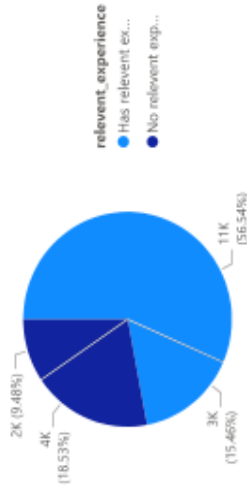
- ☒ Has relevant experience
- ☒ No relevant experience

EMPLOYEE HAS RELEVANT EXPERIENCE

relevant_experience — Has relevant experience — No relevant experience

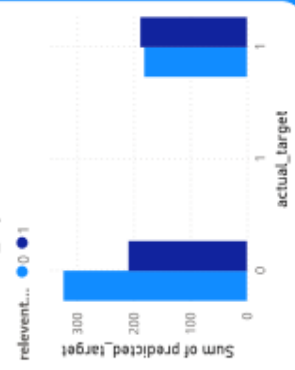


EMPLOYEE HAS EXPERIENCE AND COUNT



EMPLOYEE RETENTION ANALYSIS ACTUAL VS PREDICTED

Sum of predicted_target by actual_target and relevant_experience



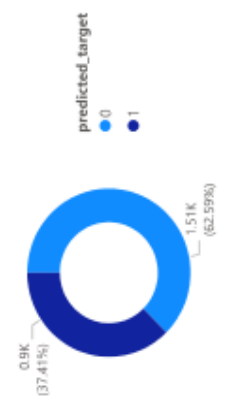
Sum of relevant_experience by education_level and experience



actual_target	0	1	Total
0	1219	533	1752
1	290	369	659
Total	1509	902	2411

relevant_experience...
☐ 0
☐ 1

Count of predicted_target by predicted_target



Sum of experience by relevant_experience

