

# Startup Investment and Growth Dashboard

Total Startup

5000

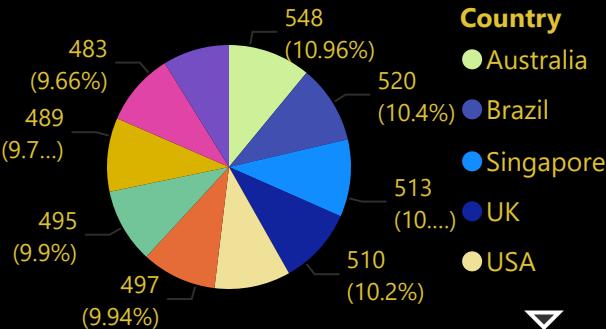
Total Investment

12.28T

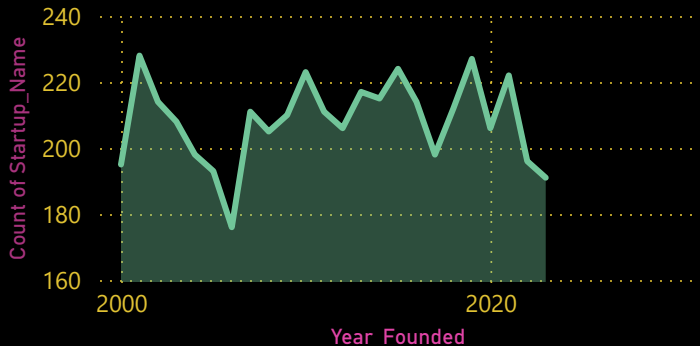
Top 10 Industries by Total Investment



Startup Count by Country



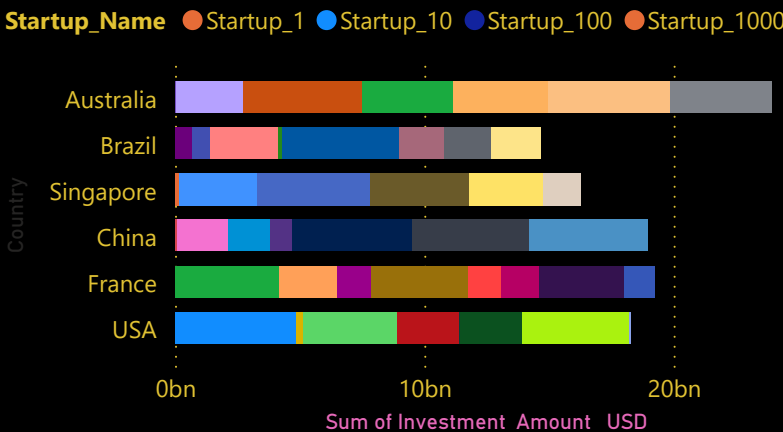
Startups Founded Over Time



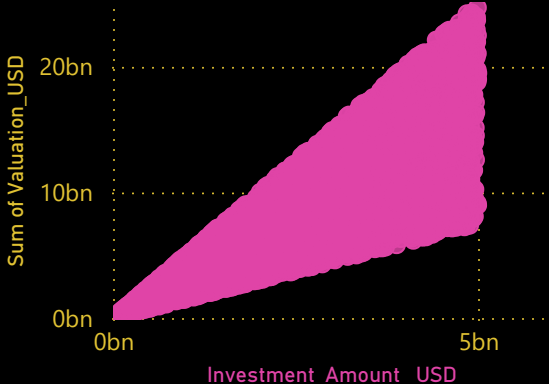
Average Growth Rate

102.09

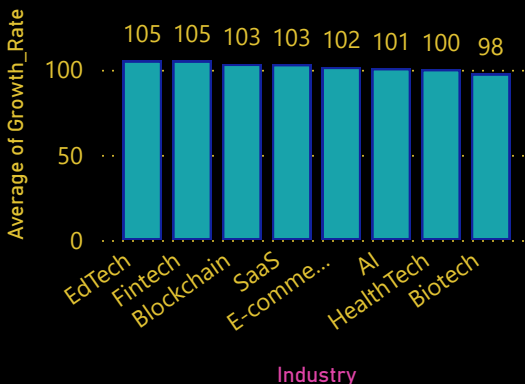
Most Funded Startups by Country



Valuation vs Investment Scatter Plot



Average Growth Rate by Industry



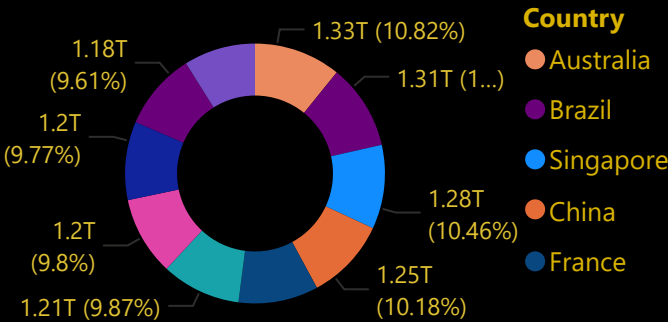
Number of Investors

128K

Top 10 Startups by Valuation

Startup_Name	Industry	Valuation_USD
Startup_436	Biotech	24,709,061,035.64
Startup_2375	AI	24,289,247,720.94
Startup_1413	Fintech	24,263,667,977.96
Startup_790	E-commerce	24,227,316,609.48
Startup_1979	Biotech	24,142,322,935.51
Startup_1807	Fintech	23,990,229,653.46
Startup_4226	EdTech	23,960,643,124.10
Startup_2553	Blockchain	23,938,023,364.35

Country-wise Investment Share



Country: All

Australia	Canada	France	India	UK
Brazil	China	Germany	Singapore	USA