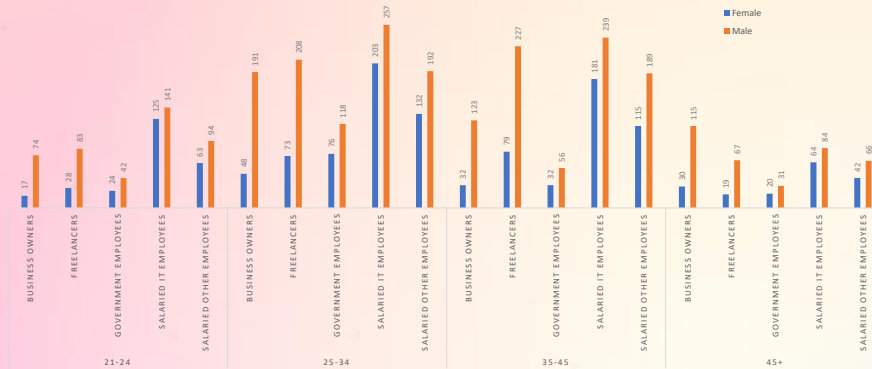


Customer Summery

gender	
<input type="checkbox"/>	Female
<input type="checkbox"/>	Male
city	
<input type="checkbox"/>	Bengaluru
<input type="checkbox"/>	Chennai
<input type="checkbox"/>	Delhi NCR
<input type="checkbox"/>	Hyderabad
<input type="checkbox"/>	Mumbai
occupation	
<input type="checkbox"/>	Business Owners
<input type="checkbox"/>	Freelancers
<input type="checkbox"/>	Government Employees
<input type="checkbox"/>	Salaried IT Employees
<input type="checkbox"/>	Salaried Other Employees
Payment_method	
<input type="checkbox"/>	Credit Card
<input type="checkbox"/>	Debit Card
<input type="checkbox"/>	Net Banking
<input type="checkbox"/>	UPI

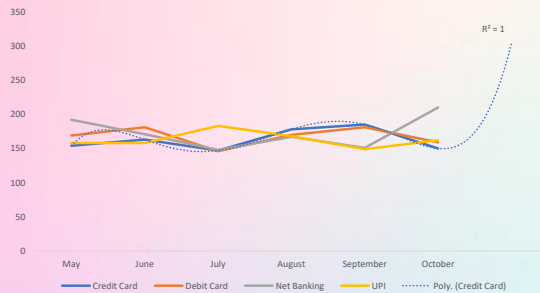
CUSTOMER CLASSIFICATION



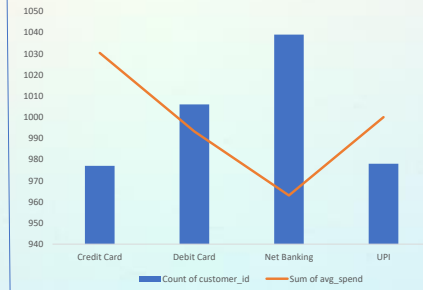
Top 10 Customers based on Utilization %



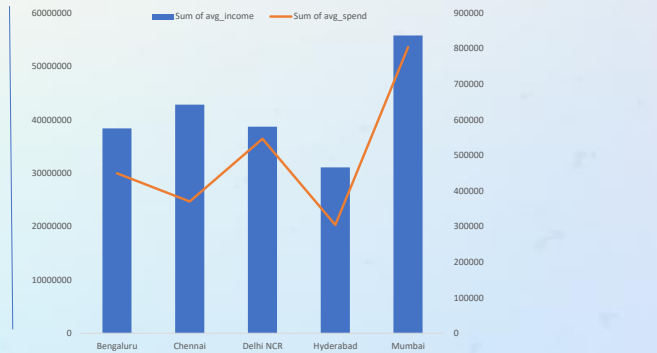
Forecasting



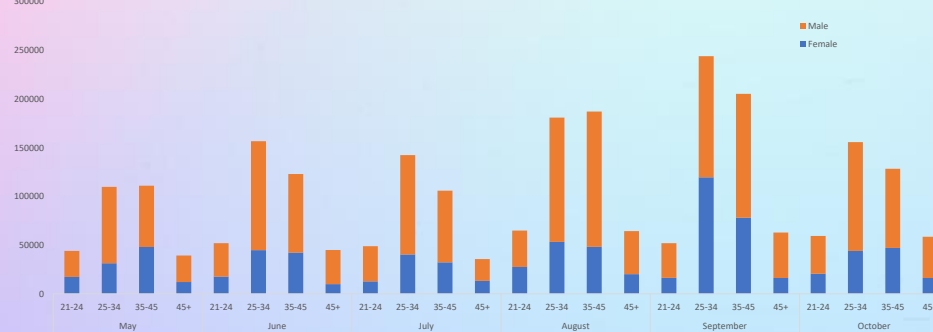
Payment Method



Income vs Spend



Expenditure Summery



Monthly Expenditure

