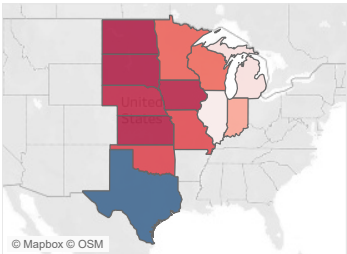


Sales Comparison by Region

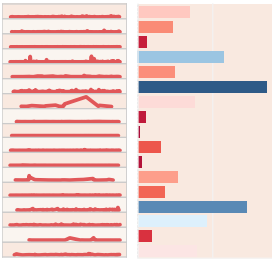
Download PDF

Primary Region

First Order Date : 1/3/2014
Total Sales : \$501,239.89
Average Sales per Order : \$215.77
No. of Customers : 629
No. of Orders : 1,175
No. of Products in Sale : 1,310

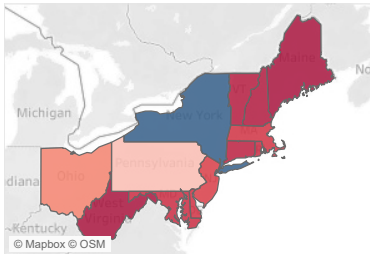


Sub-Categ..	Min. Sales	Max. Sales	Sales
Copiers	\$319.98	\$17,499.95	\$37,259.57
Binders	\$0.56	\$9,892.74	\$56,923.28
Machines	\$83.90	\$8,159.95	\$26,797.38
Supplies	\$1.74	\$4,164.05	\$9,467.37
Chairs	\$26.64	\$3,504.90	\$88,230.65
Phones	\$5.50	\$2,735.95	\$72,403.28
Tables	\$66.64	\$2,678.94	\$39,154.97
Appliances	\$0.44	\$2,405.20	\$23,582.03
Bookcases	\$67.99	\$2,396.27	\$24,157.18
Accessories	\$1.98	\$1,928.78	\$33,956.08
Storage	\$8.72	\$1,554.94	\$49,930.11
Furnishings	\$1.85	\$1,336.44	\$18,254.37
Paper	\$3.53	\$629.10	\$17,491.90
Envelopes	\$1.63	\$604.66	\$4,636.87
Labels	\$2.09	\$491.55	\$2,451.47
Art	\$1.34	\$209.94	\$5,765.34
Fasteners	\$1.81	\$58.37	\$778.03



Secondary Region

First Order Date : 1/5/2014
Total Sales : \$678,781.24
Average Sales per Order : \$238.34
No. of Customers : 674
No. of Orders : 1,401
No. of Products in Sale : 1,422



Sub-Category	Min. Sales	Max. Sales	Sales
Accessories	\$2.97	\$2,309.65	\$45,033.37
Appliances	\$2.22	\$2,625.12	\$34,188.47
Art	\$1.50	\$289.20	\$7,485.76
Binders	\$0.85	\$4,355.17	\$53,498.00
Bookcases	\$35.49	\$4,404.90	\$43,819.33
Chairs	\$47.99	\$4,416.17	\$96,260.68
Copiers	\$479.98	\$11,199.97	\$53,219.46
Envelopes	\$2.04	\$361.92	\$4,375.87
Fasteners	\$1.24	\$40.67	\$819.72
Furnishings	\$2.96	\$1,049.20	\$29,071.38
Labels	\$3.15	\$122.12	\$2,602.93
Machines	\$12.59	\$9,099.93	\$66,106.17
Paper	\$3.38	\$447.84	\$20,172.60
Phones	\$2.97	\$4,548.81	\$100,614.98
Storage	\$8.38	\$2,934.33	\$71,612.58
Supplies	\$3.49	\$4,663.74	\$10,760.12
Tables	\$27.41	\$2,065.32	\$39,139.81

