

1.

Czy Twój zespół potrzebuje więcej funkcji Jira? [Wypróbuj bezpłatnie plan Standard.](#)

[Projekty](#) / [MrBuggy](#) / [Dodaj Epika](#) / [TES-18](#)

There is no confirmation message next to the "Confirm password" field.

[Załącz](#) [Połącz zgłoszenie](#) [v](#) [...](#)

Opis

### Description;

After launching the application, a form with available fields appeared;

username, password, confirm password, where no validation message will appear next to the "Confirm password" field, even though the field is required

## List of steps to reproduce;

1 We open MrBuggy 7 applications

2 Click the "Save" button

**Actual result;**

The "This field is required" validation message will not appear next to the Confirm password field

### Expected behavior

The message "this field is required" appears next to the Confirm password field.

**Attachment;**

# Creating the first admin

The username must contain a minimum of 5 characters and a maximum of 20 characters.

The password must have at least one special character (!@#\$%?.) and number and must contain a minimum of 6 characters and a maximum of 20 characters.


\* Username

*This field is required.*

\* Password

*This field is required.*




\* Confirm password

Drionet  Low


Dodaj komentarz...


2.


MrBuggy


Projekty /  MrBuggy /  Dodaj Epika /  TES-19

## Required fields are missing in the first admin account creation

 Zalącz

 Połącz zgłoszenie





**Opis**

When creating a new administrator account after the first launch of the application, none; the possibility of introducing requirements such as;

1. First name
2. Last name
3. Email
4. phone number

**Prerequisite;**

The user has a clean database.

**Attachment;**

### Creating the first admin

The username must contain a minimum of 5 characters and a maximum of 20 characters.


The password must have at least one special character (!@#\$%?.) and number and must contain a minimum of 6 characters and a maximum of 20 characters.

\* Username

\* Password

\* Confirm password




Save

**Prioritytet**  Medium

3.

Projekty /  MrBuggy /  Dodaj Epikę /  TES-20

## The provider finder does not include spaces

 Zalącz  Połącz zgłoszenie  

Opis

### Description

The search engine from the Providers tab does not take into account the space characters provided by the user. Added providers without spaces are included in the search results for which the phrase contains a space.

### Steps to reproduction;

1. go to the providers tab
2. We create a new provider with the name "test 22" and price 123
3. We create another new provider "test" and price 456

### Actual result;

Both results with and without spaces are shown.

### The expected result;

It should be filtered to providers that have a space character.

Attachment;

### Providers

 New

test

Name	Price	Number of users	Number of C/R's
test	€456.00	0	0
test 22	€123.00	0	0

 Zapisz

Anuluj




Priorytet

 Medium

4.

Projekty /  MrBuggy. /  Dodaj Epikę /  TES-19

## Required fields are missing in the first admin account creation

 Zalacz  Polacz zgloszenie  ...

### Opis

When creating a new administrator account after the first launch of the application, none; the possibility of introducing requirements such as:

1. First name
2. Last name
3. Email
4. phone number

### Prerequisite;

The user has a clean database.

### Attachment;

### Creating the first admin

The username must contain a minimum of 5 characters and a maximum of 20 characters.

The password must have at least one special character (!@#\$%? ) and number and must contain a minimum of 6 characters and a maximum of 20 characters.

\* Username

\* Password

\* Confirm password





Priorytet

 Medium

5.

Projekty /  MrBuggy /  Dodaj Epikę /  TES-18

## There is no confirmation message next to the "Confirm password" field.

 Załącz  Połącz zgłoszenie  

Opis

### Description;

After launching the application, a form with available fields appeared;;

username, password, confirm password, where no validation message will appear next to the "Confirm password" field, even though the field is required

### List of steps to reproduce;

- 1 We open MrBuggy 7 applications
- 2 Click the "Save" button

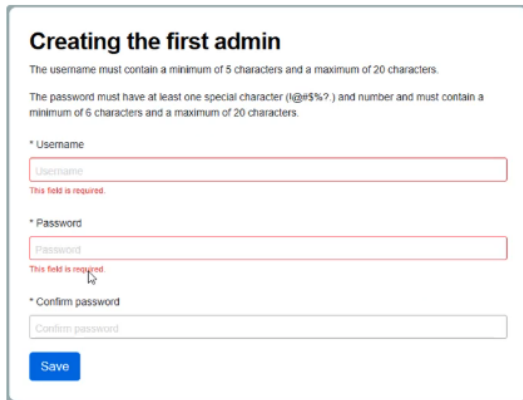
### Actual result;

The "This field is required" validation message will not appear next to the Confirm password field

### Expected behavior

The message "this field is required" appears next to the Confirm password field.

### Attachment;



**Creating the first admin**

The username must contain a minimum of 5 characters and a maximum of 20 characters.

The password must have at least one special character ( !@#\$%&'? ) and number and must contain a minimum of 6 characters and a maximum of 20 characters.

\* Username  
  
This field is required.

\* Password  
  
This field is required.

\* Confirm password

Priorytet  Low

Środowisko

Testowe-Development