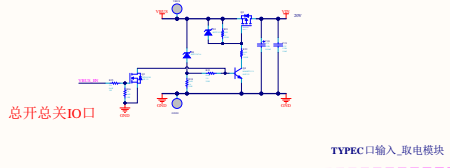
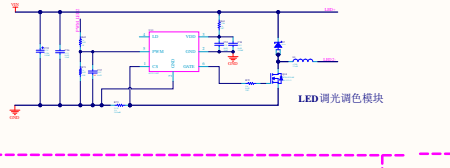
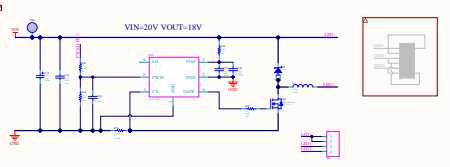


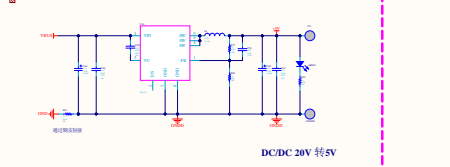
总开总关IO口



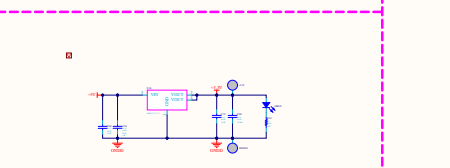
TYPEC口输入\_取电模块



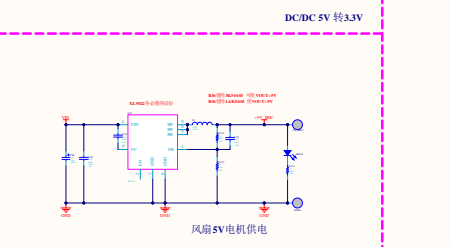
LED调光调色模块



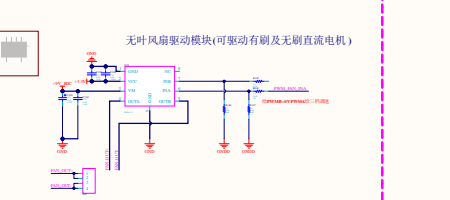
DC/DC 20V 转5V



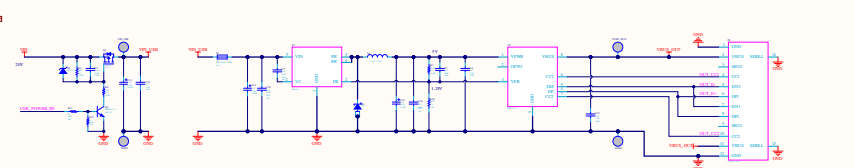
DC/DC 5V 转3.3V



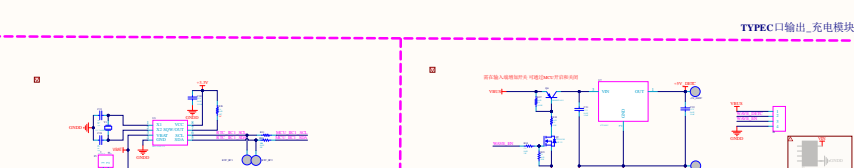
风扇5V电机供电



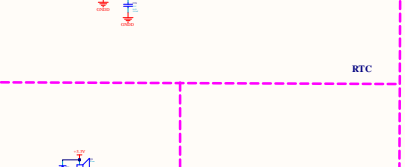
无叶风扇驱动模块(可驱动有刷及无刷直流电机)



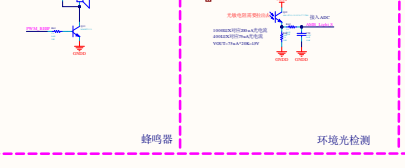
TYPEC口输出\_充电模块



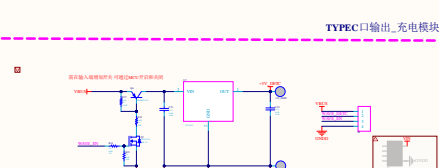
RTC



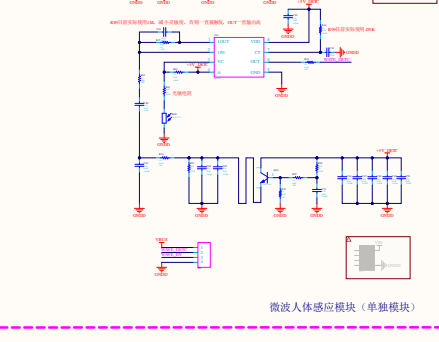
蜂鸣器



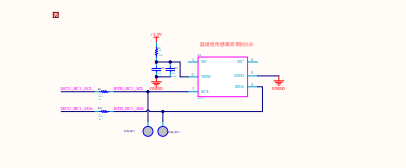
环境光检测



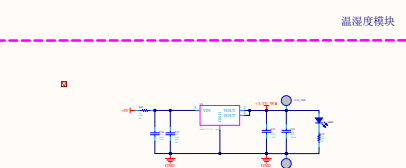
微波人体感应模块(单独模块)



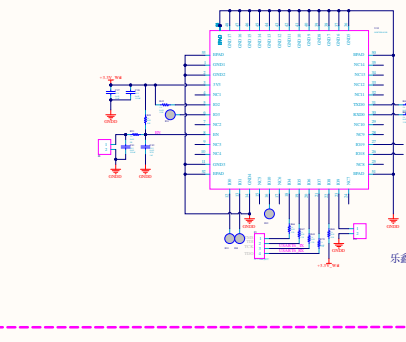
MCU主控模块



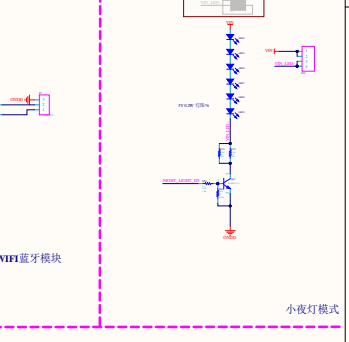
温湿度模块



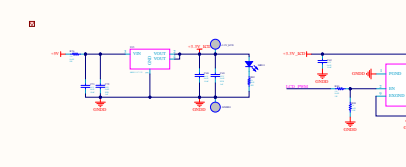
外部FLASH



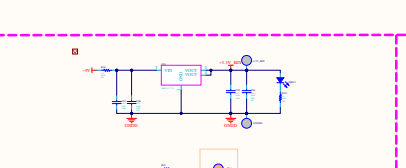
乐鑫WiFi蓝牙模块



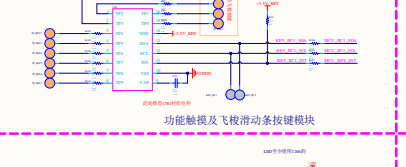
小夜灯模式




LCD屏幕模块



功能触摸及飞梭滑动条按键模块



总开总关触摸键及配网接口模块



手势检测接口模块

Project No.: <b>AXLON000001 V1.2</b>		AXLON Electric Ltd. No. 493 Xiangyang Road, Shanghai, China    Jiangsu, P.R.China	
APPROVALS	DATE	TITLE: <b>SCHEMATIC DIAGRAM</b>	
APPROVED James.Cao	<b>2023/03/01</b>	<div>Table Lamp Board</div>	
DESIGNED	<b>2023/03/01</b>	CONTENT: Table Lamp_CTRL	SIZE: <b>A1</b>
APPROVED Harry.Li	<b>2023/03/01</b>	SCALE: 1:1	SHEET: 1 OF 1