

TFDL OCCUPANCY TRACKER			-	□	x
File	About				
<div>Welcome to TFDL</div> <p>Please choose an option to proceed</p> <div>Sign In</div> <div>Sign Out</div> <div>STATISTICS</div>					

← Home Screen

If sign in →
button is clicked.

TFDL OCCUPANCY TRACKER			-	□	x
File	About				
<div>SIGN IN...</div> <div>Name</div> <div>UCID</div> <div>Next-></div>					

Next when
both the
field text boxes
are filled.

TFDL OCCUPANCY TRACKER			-	□	x
File	About				
<div>SIGN IN...</div> <div>Name</div> <div>XYZ</div> <div>UCID</div> <div>432A1234</div> <div>Invalid information for UCID. Try again.</div> <div>Next-></div>					

Will show error
if show format
for UCID is filled
in.

TFDL OCCUPANCY TRACKER | - | □ | X

File | About

SIGN IN...

FLOOR AVAILABILITY

Floor 1: 87
Floor 2: 134
Floor 3: 200

COMPUTER AVAILABILITY
(if choosing to use computer...)

Floor 1: 30
Floor 2: 60
Floor 3: 75

Floor
No Selection ▾

Area
No Selection ▾

Next->

Drop down boxes to provide options to user to choose from.

Some statistics shown to help user make better choice.

TFDL OCCUPANCY TRACKER | - | □ | X

e | About

SIGN IN...

FLOOR AVAILABILITY

Floor 1: 87
Floor 2: 134
Floor 3: 200

COMPUTER AVAILABILITY
(if choosing to use computer...)

Floor 1: 30
Floor 2: 60
Floor 3: 75

Floor
Floor 1 ▾

Area
Computer Stations ▾

Are you planning to use the computer?


No Selection ... ▾

Yes

No

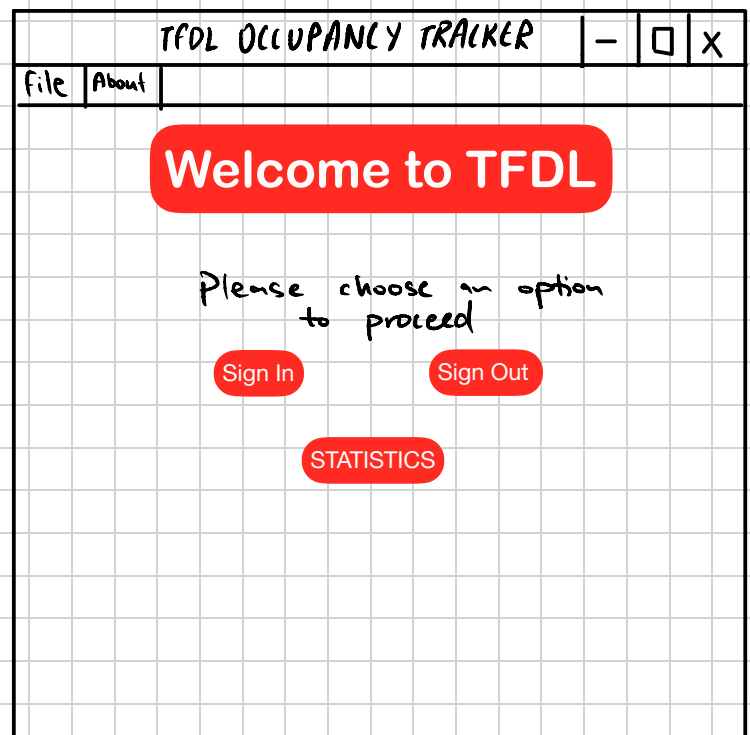
Next->

Only shown if Area is chosen to be 'Computer station'.



← Page that confirms that the user has successfully signed in

Clicking the done button will take the user back to the home screen →



TFDL OCCUPANCY TRACKER

File About

SIGN OUT...

Name

UCID

Next->

← Screen that shows up when user clicks on the sign out button

TFDL OCCUPANCY TRACKER

File About

SIGN IN...

Name

alex

UCID

30161310

UCID does not exist. Try again.

Next->


If UCID is not present in the database error will be shown.

This button will not work then.

TFDL OCCUPANCY TRACKER		-	□	X
File	About			
<p>SIGN OUT...</p> <p>Verification for releasing reserved place....</p> <p>Yes No</p>				

← If valid information filled in, the screen appears.

← If pressed no, the user is directed to home screen.

TFDL OCCUPANCY TRACKER		-	□	X
File	About			
<p></p> <p>You are successfully signed out!</p> <p>Done</p>				

If pressed yes, this screen is shown, clicking on 'Done' will direct user to home screen.