



Project Report

Title: LPU Online Courses

BACHELOR OF TECHNOLOGY

Computer Science And Engineering

Submitted To: **Mr . Abishshek Raj**

LOVELY PROFESSIONAL UNIVERSITY

PHAGWARA ,PUNJAB



SUBMITTED BY:-

Name:- Lalith Kishore , Jaswin Battu , Ajay

Registration No: 12219009, 12221135 , 12216945

Roll No:- 27 , 16 , 72

ACKNOWLEDGEMENT

I would like to express my special thanks to **Mr. Abhishek Raj** for her time and efforts she provided throughout the semester. Your useful advice and suggestions were really helpful to me during the project's completion. In this aspect, I am eternally grateful to you.

We would like to acknowledge that this project was completed entirely by us and not by someone else.

ABOUT PROJECT

LPU Online courses is a massive open online course provider, and its learning experience arranges coursework into a series of modules and lessons that can include videos, text notes and assessment tests.

SOURCE CODE

(SCREENSHOTS)

(HTML)

```
File Edit View File Bar Terminal Help
new.html - Visual Studio Code

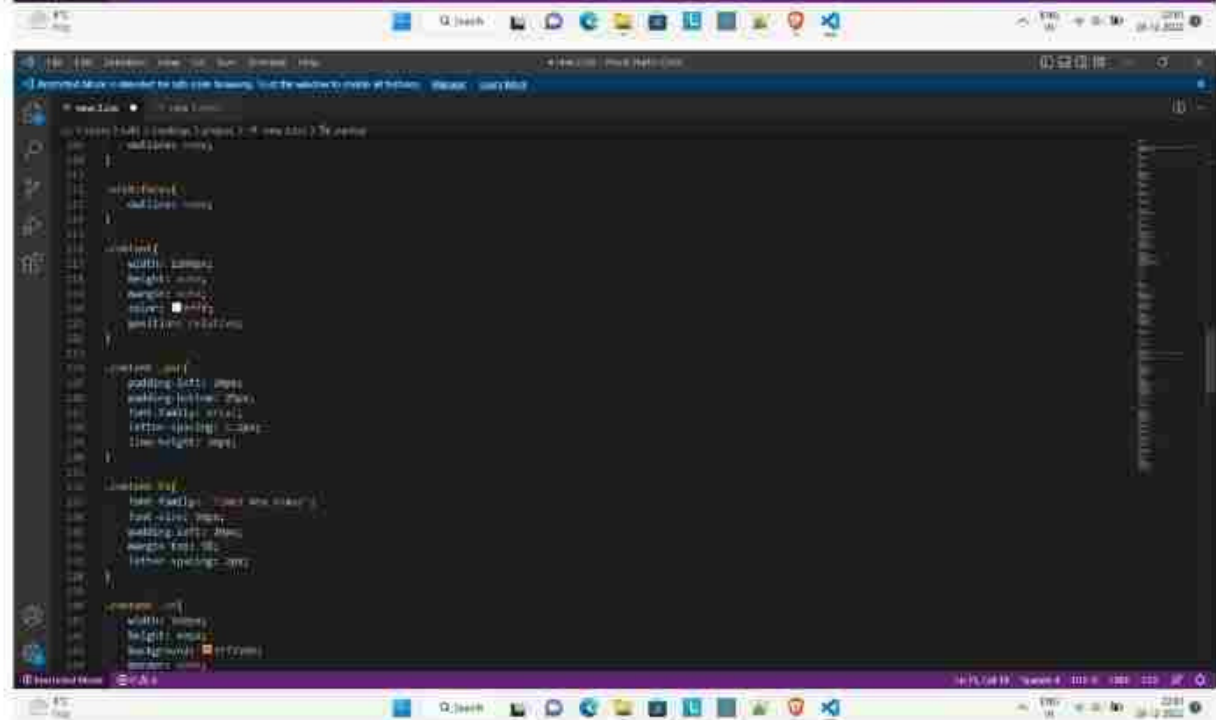
Move is needed for site code browsing. Shut this window to enable all features. Manage Learn More

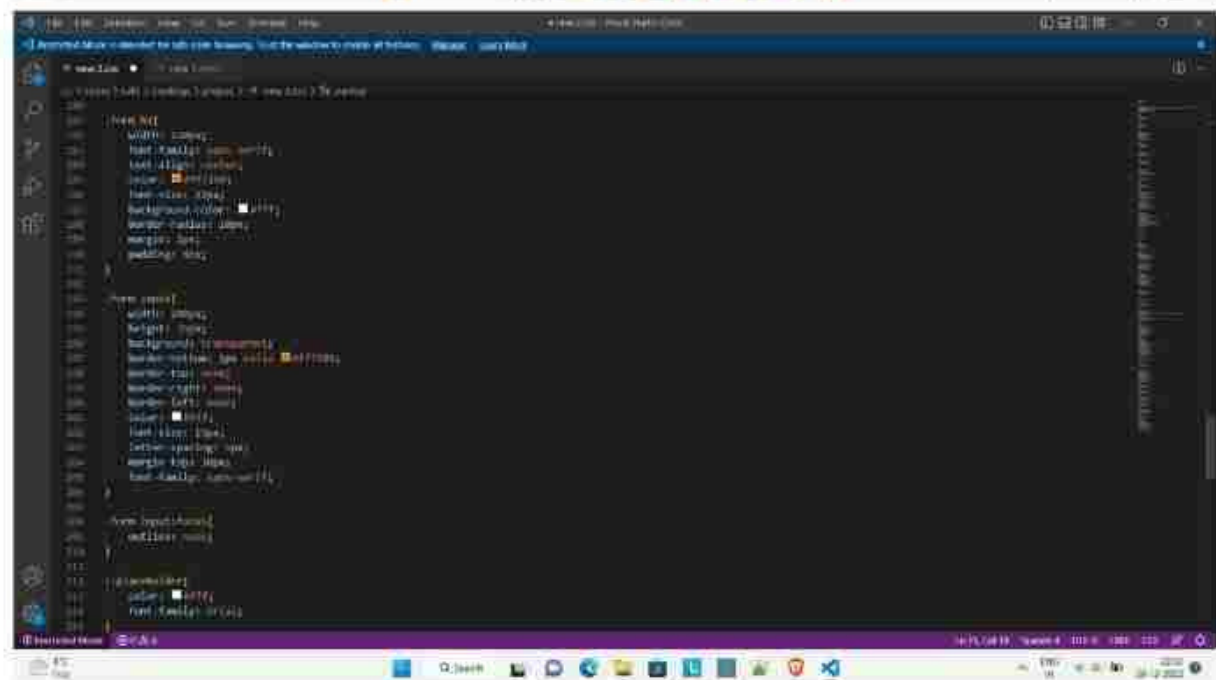
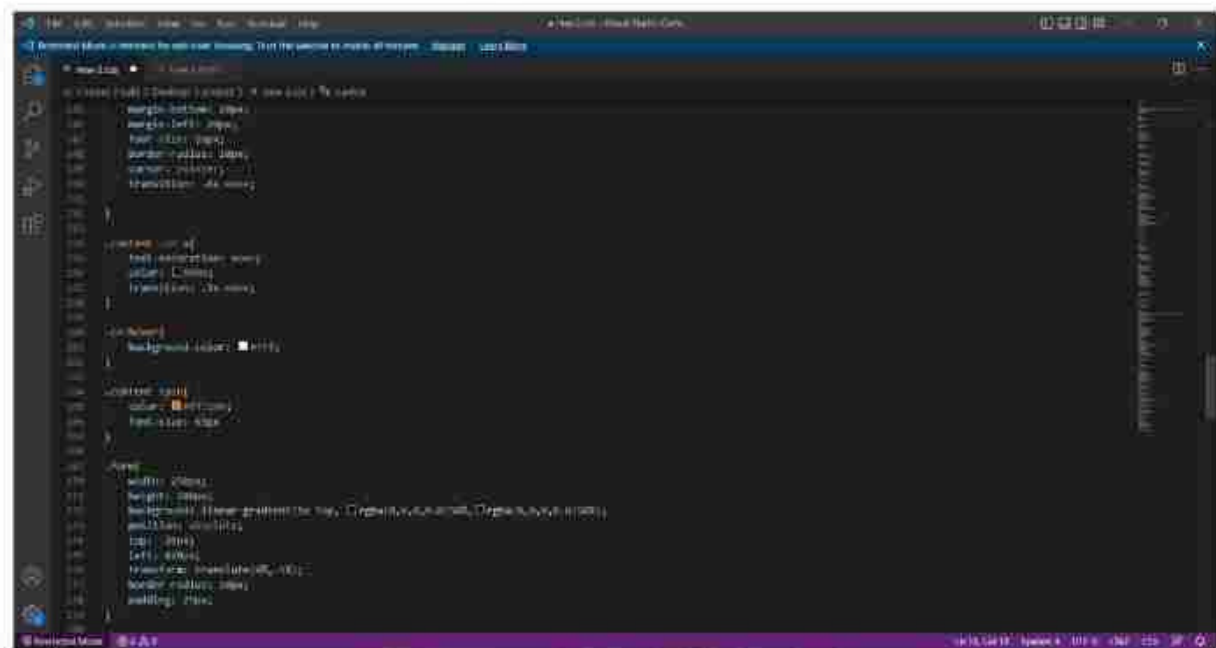
new.html
<!DOCTYPE html>
<html lang="en">
<head>
<title>Web Design</title>
<link rel="stylesheet" href="style.css">
</head>
<body>
<div class="hero">
<div class="header">
<div class="logo">
<div class="app">AppBox</div>
</div>
<div class="menu">
<div>
<div href="#">HOME</div>
<div href="#">ABOUT</div>
<div href="#">SERVICES</div>
<div href="#">CONTACT</div>
</div>
</div>
<div class="search">
<input class="input" type="search" value="" placeholder="Type to find">
<button class="btn" type="button">Search</button>
</div>
</div>
<div class="typstxt">
<div>Web Design & Development</div>
<div>class="typ">Lorem ipsum dolor sit amet consectetur adipiscing elit, nam neque  
exemta ipsum evellet. Quis nequeant. Quis nulla vero consequatur, digni non ad delectas  
con a que totum ipsum iliam nimen. Indentiam?</div>
</div>
</div>
</html>
```

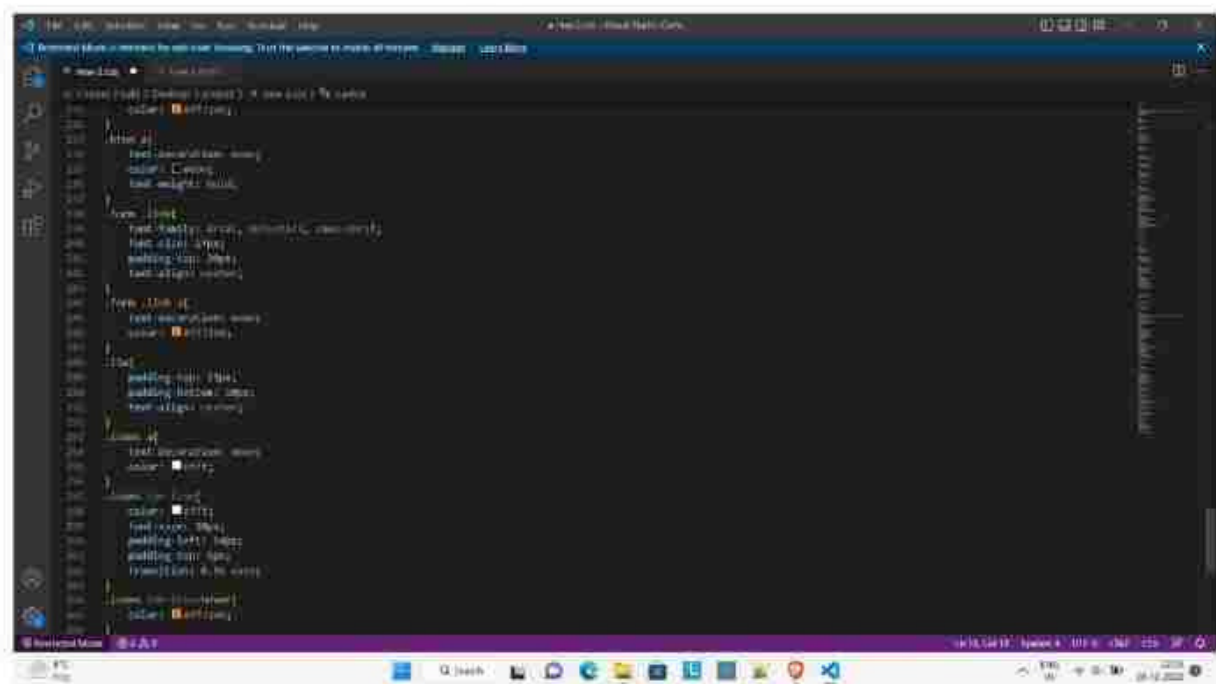
```
File Edit View File Bar Terminal Help
new.html - Visual Studio Code

Move is needed for site code browsing. Shut this window to enable all features. Manage Learn More

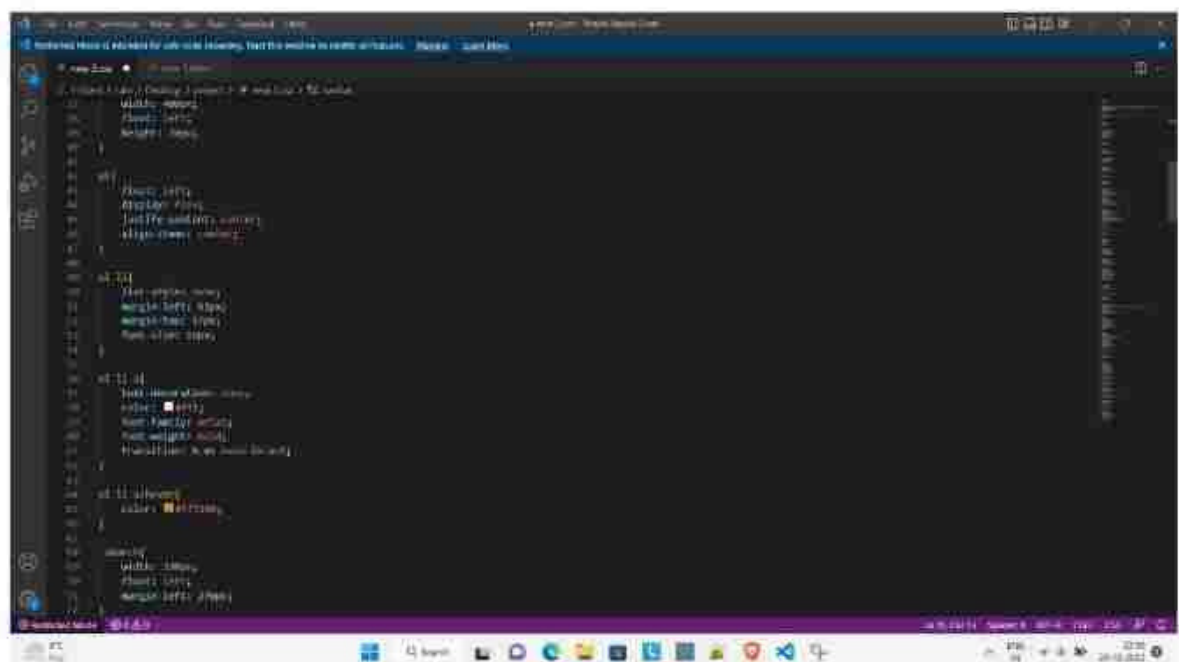
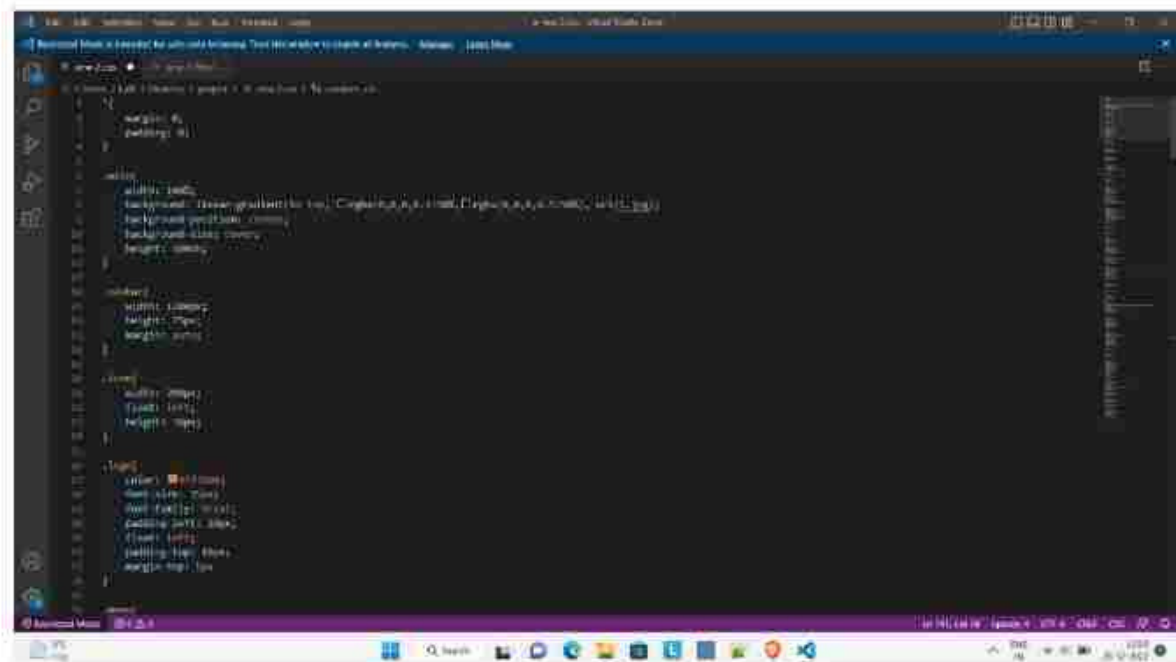
new.html
<!DOCTYPE html>
<html lang="en">
<head>
<title>Web Design</title>
<link rel="stylesheet" href="style.css">
</head>
<body>
<div class="hero">
<div class="header">
<div class="logo">
<div class="app">AppBox</div>
</div>
<div class="menu">
<div>
<div href="#">HOME</div>
<div href="#">ABOUT</div>
<div href="#">SERVICES</div>
<div href="#">CONTACT</div>
</div>
</div>
<div class="search">
<input class="input" type="search" value="" placeholder="Type to find">
<button class="btn" type="button">Search</button>
</div>
</div>
<div class="typstxt">
<div>Web Design & Development</div>
<div>class="typ">Lorem ipsum dolor sit amet consectetur adipiscing elit, nam neque  
exemta ipsum evellet. Quis nequeant. Quis nulla vero consequatur, digni non ad delectas  
con a que totum ipsum iliam nimen. Indentiam?</div>
</div>
</div>
</html>
```



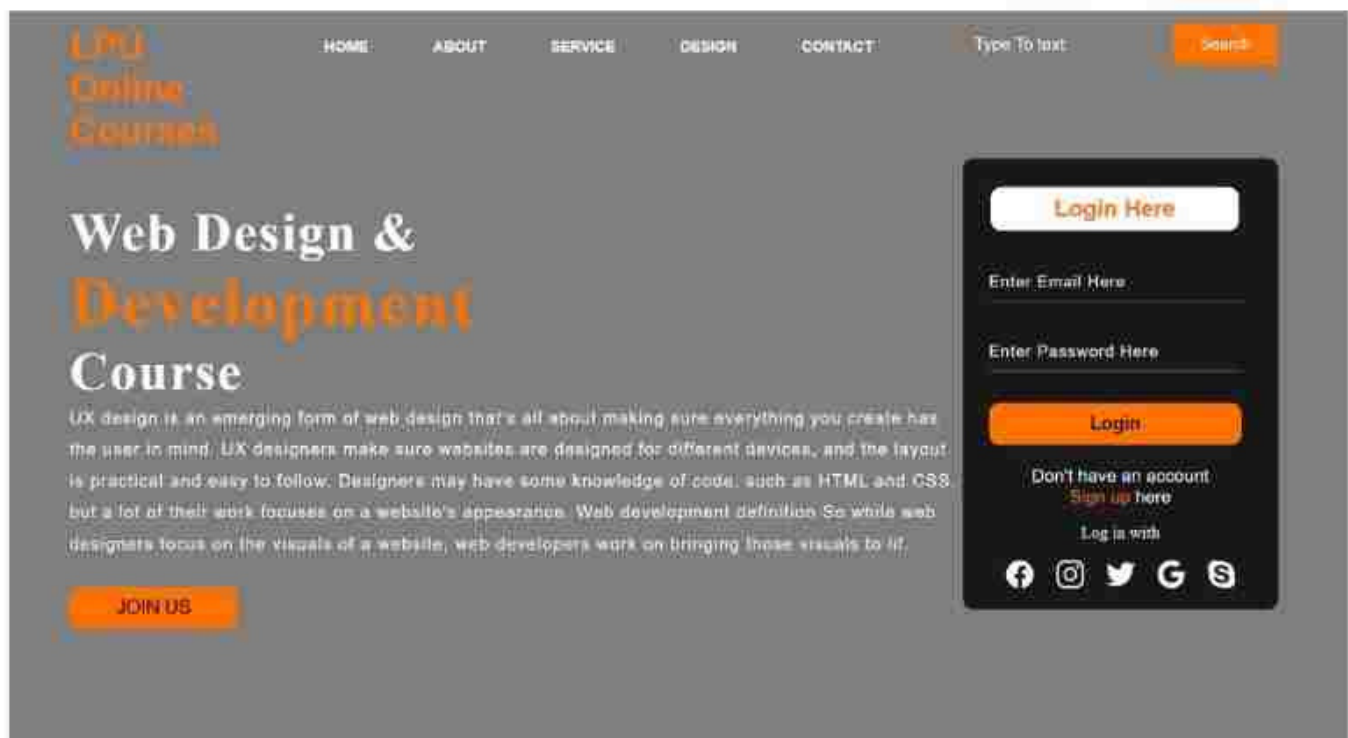




SOURCE CODE (CSS)



(Output)



Conclusion

Successful implementation of the Bootstrap and Hosting it in the web, in future I can add more branches to the website. Make use of API like firebase to create authentication protocols. Also make use of databases to create an ordering APP. Also making use of more advanced JS framework like Angular and React to make a more robust backend for the web app.

Finally the Project can't end without giving credit to my references who taught and guided me through out the the project:

- 1. Mr Abhishek Raj (Our Subject teacher who taught us HTML , CSS and JS)**
- 2. Github.com (For providing an open source platform to host and display our work)**
- 3. W3C School (For helping out with CSS, and HTML concepts)**
- 4. Stackoverflow (For providing debugging solutions whenever the solution stopped working)**
- 5. Codes4Education (For providing the Bootstrap tutorials and making me familiar with it)**