

# Credit Card Transaction Report

Q4

Q3

Q2

Q1

Week\_Start\_Date

All

Revenue

55M

Total Interest

7.84M

Amount

45M

Transaction Volume

656K

M

F

Blue

Gold

Silver

Platinum

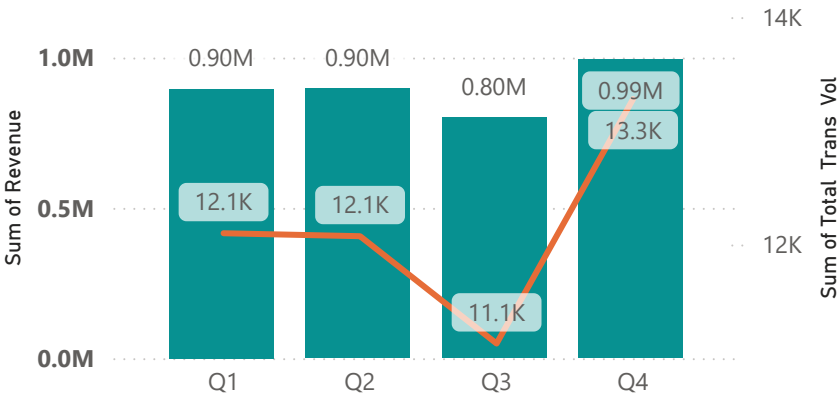
medium

low


High

## Total Revenue and Total\_Trans\_Vol by Qtr

Sum of Revenue Sum of Total\_Trans\_Vol



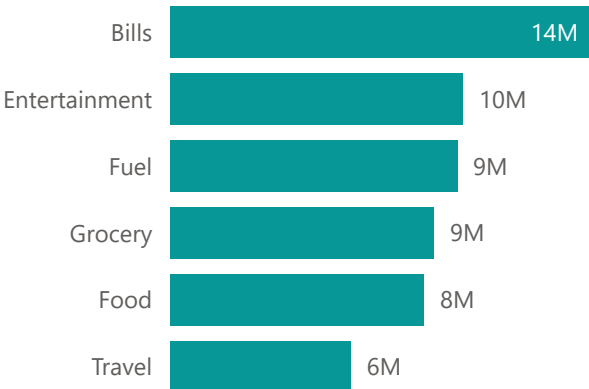
## Revenue by Expenditure Type



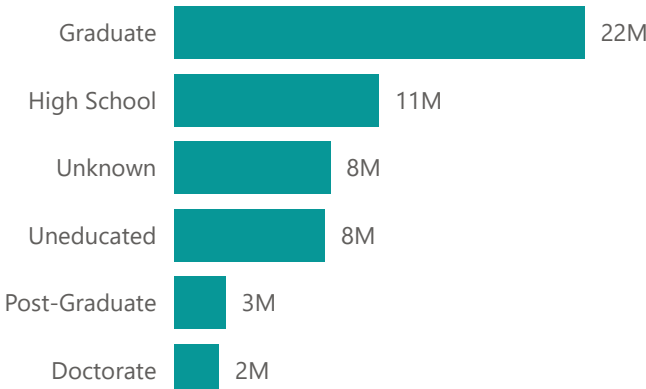
Card\_Category Sum of Revenue Sum of Total\_Trans\_Amt Sum of Interest\_Earned

Platinum	1135608	953314	1,61,629.0
Gold	2454072	2024078	3,73,784.1
Silver	5586332	4586746	8,12,081.2
Blue	46139398	36957875	64,95,887.7
Total	55315410	44522013	78,43,382.2

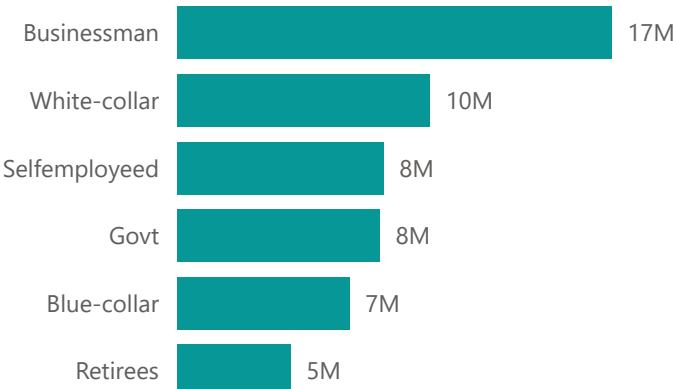
## Revenue by Expenditure



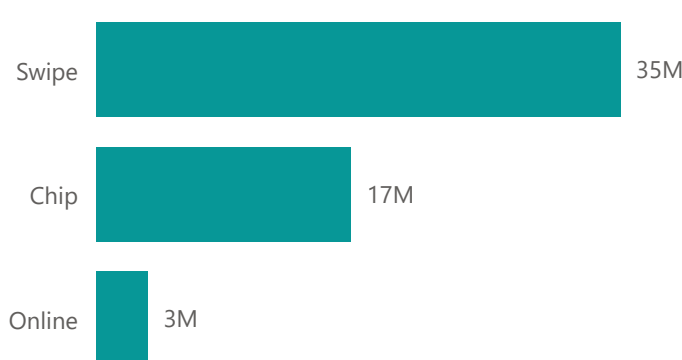
## Revenue by education level



## Revenue by Profession



## Revenue by Card Category



# Credit Card Customer Report



Week\_Start\_Date

All

Revenue

55M

Total Interest

7.84M

Income

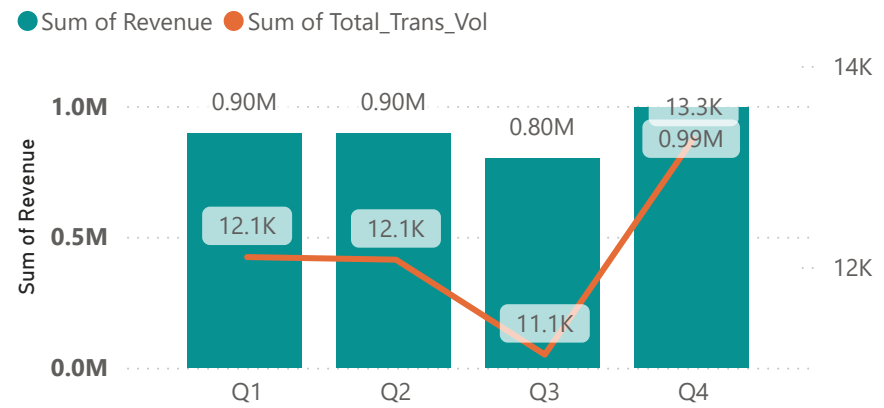
576M

CSS

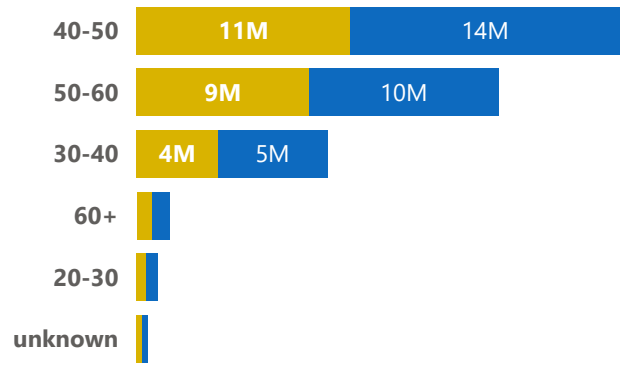
3.19



### Total Revenue and Total\_Trans\_Vol by Qtr



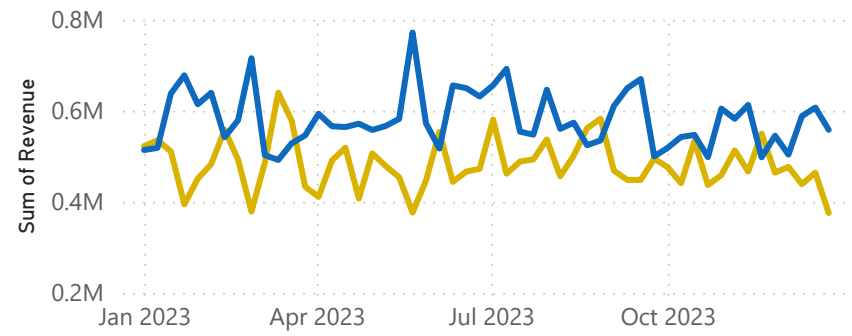
### Revenue by Age group



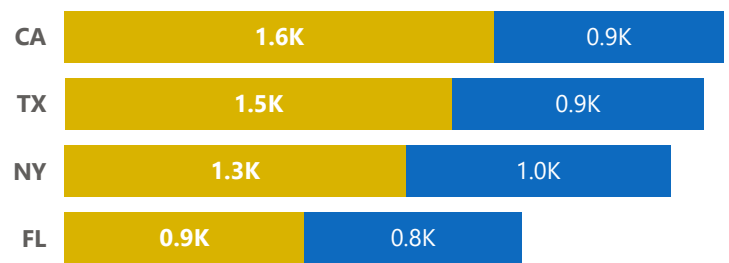
### Customer\_Job Sum of Revenue Sum of Interest\_Earned Sum of Income

Customer_Job	Sum of Revenue	Sum of Interest_Earned	Sum of Income
Retirees	4535184	6,30,359.24	48675030
Blue-collar	6904279	9,52,800.57	72262158
Govt	8111701	11,60,016.37	88773989
Selfemployeed	8261758	11,19,741.81	75313288
White-collar	10114656	14,41,073.93	103930055
Businessman	17387832	25,39,390.31	186959919
Total	55315410	78,43,382.23	575914439

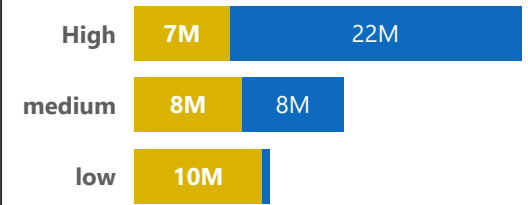
### Revenue by Week



### Top 5 States



### Revenue by Income group



### Revenue by Dependent

