

Marketing Funnel & Conversion Performance Dashboard

0.85

Dropoff 3 to 4

0.12

Conversion %

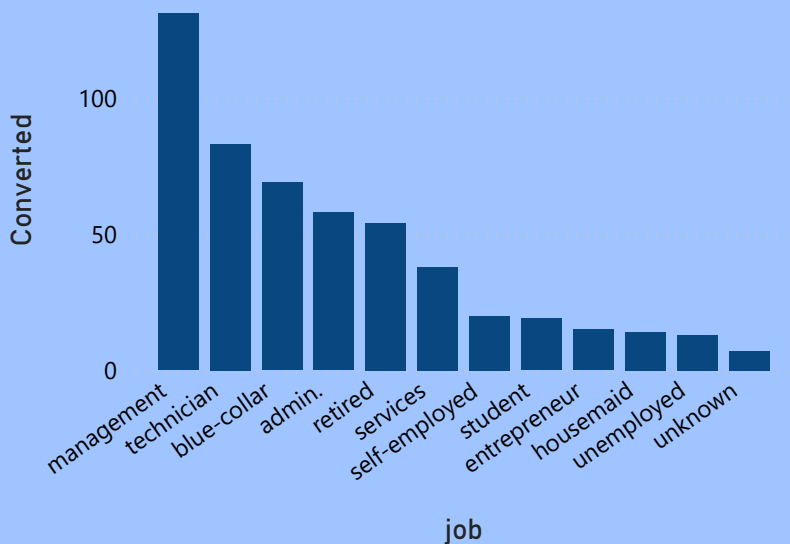
0.97

Dropoff 1 to 2

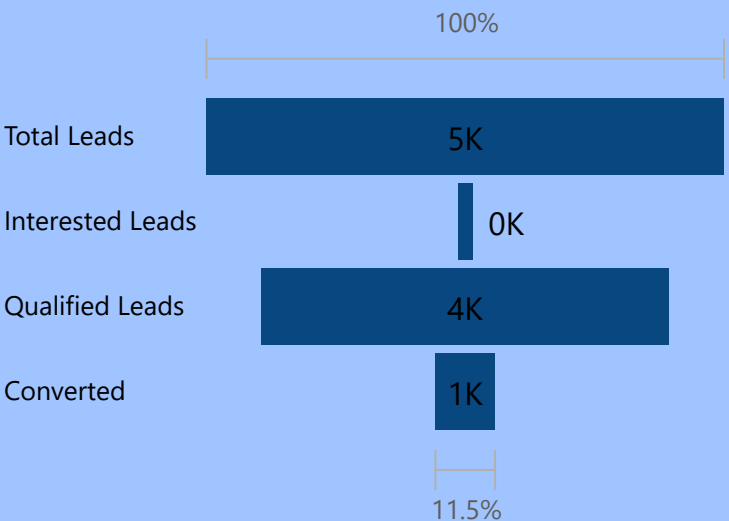
-26.57

Dropoff 2 to 3

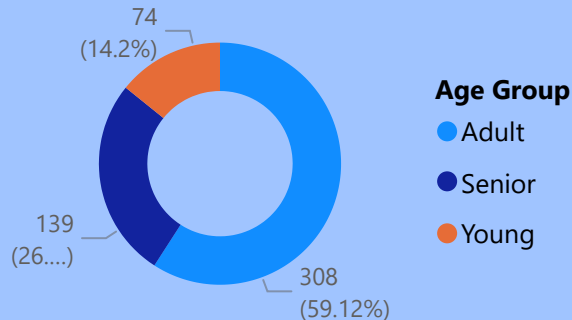
Converted by job



Total Leads, Interested Leads, Qualified Leads and Converted



Converted by Age Group



2453

Sum of previous

4521

Total Leads

521

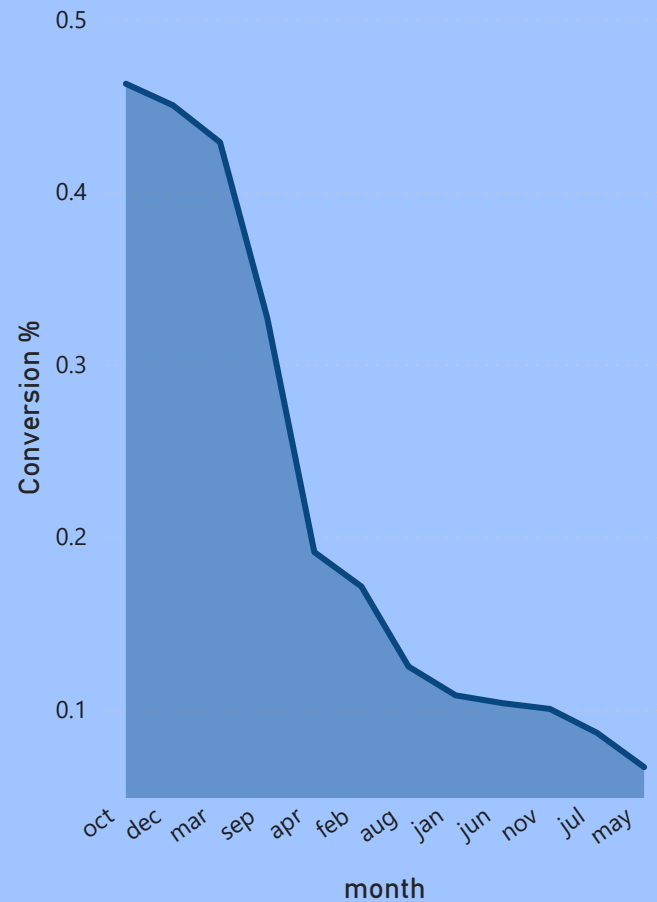
Total Conversions

3556

Qualified Leads

job	Adult	Senior	Young	T
admin.	41	10	7	
blue-collar	50	9	10	
entrepreneur	11	3	1	
housemaid	8	5	1	
management	97	19	15	
retired		54		
self-employed	9	9	2	
services	25	5	8	
student			19	
technician	59	15	9	
Total	308	139	74	

Conversion %, Total Leads and Total Conversions by month



Sum of campaign by contact



Converted by education

