

EXECUTIVE SALES AND PROFIT DASHBOARD

Total Sales

14.14K

Total Profit

5.76K

Profit Margin

40.71%

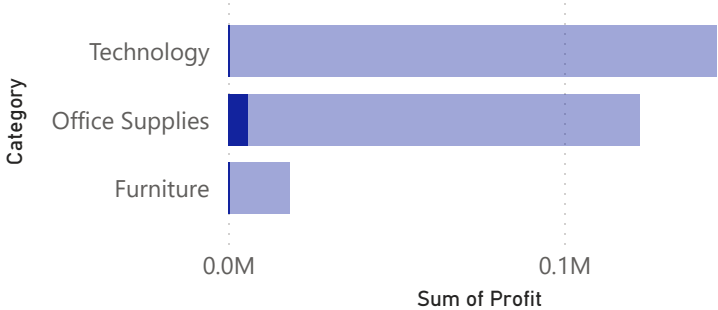
Total Orders

5.76K

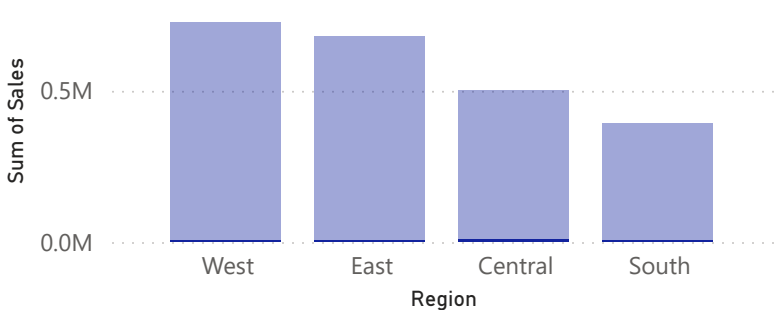
Average Discount

1.40

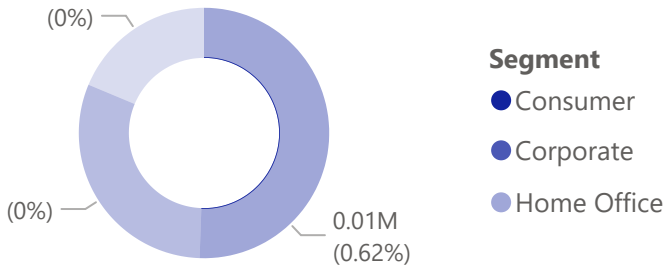
Sum of Profit by Category



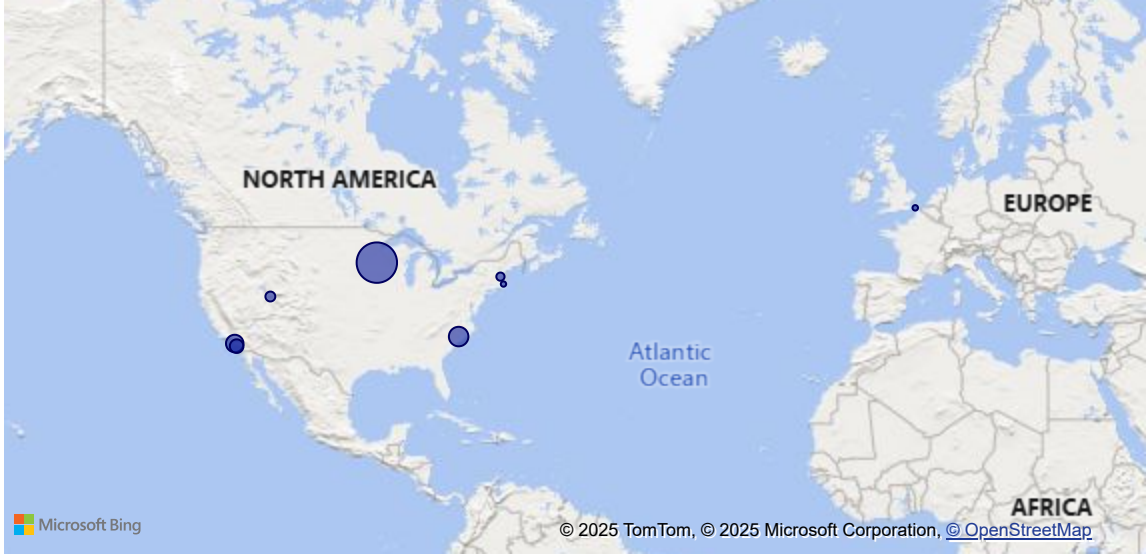
Sum of Sales by Region



Sum of Sales by Segment



Sum of Sales by City



Customer Name	Sum of Sales	Sum of Profit
Tom Ashbrook	14,595.62	4,703.79
Tamara Chand	19,052.22	8,981.32
Sanjit Chand	14,142.33	5,757.41
Raymond Buch	15,117.34	6,976.10
Keith Dawkins	8,181.26	3,038.63
Hunter Lopez	12,873.30	5,622.43
Daniel Raglin	8,350.87	2,869.08
Christopher Martinez	8,954.02	3,899.89
Andy Reiter	6,608.45	2,884.62
Adrian Barton	14,473.57	5,444.81
Total	122,348.97	50,178.07