

Credit Card Transaction Report

Q4

Q3

Q2

Q1

week_start_date

All

F

M

Gold

Silver

Blue

Platinum

Revenue

57M

Total Interest

8M

Total Amt Transaction

46M

Trans Count

667K

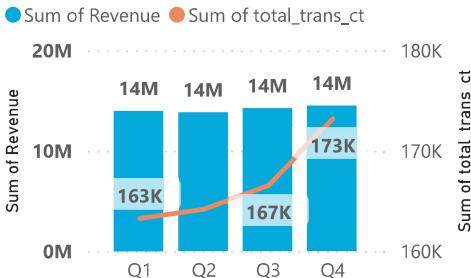
low

medium

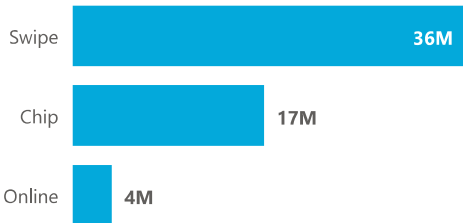
high

card_category	Sum of Revenue	Sum of total_trans_amt	Sum of interest_earned
Blue	47188612	37840749	6614173
Silver	5659109	4647596	821923
Gold	2533682	2091362	384755
Platinum	1135608	953314	161629
Total	56517011	45533021	7982480

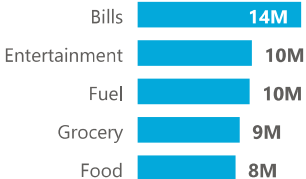
QTR Revenue and total trans count



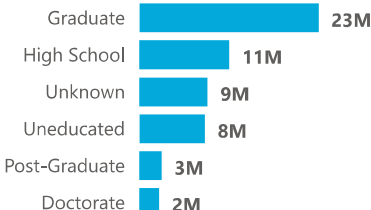
Revenue by Card Category



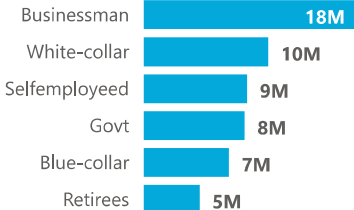
Revenue by Expenditure Type



Revenue by Education



Revenue by Occupation



Revenue by Card Type

