



TeacHR

Jawad Afthab

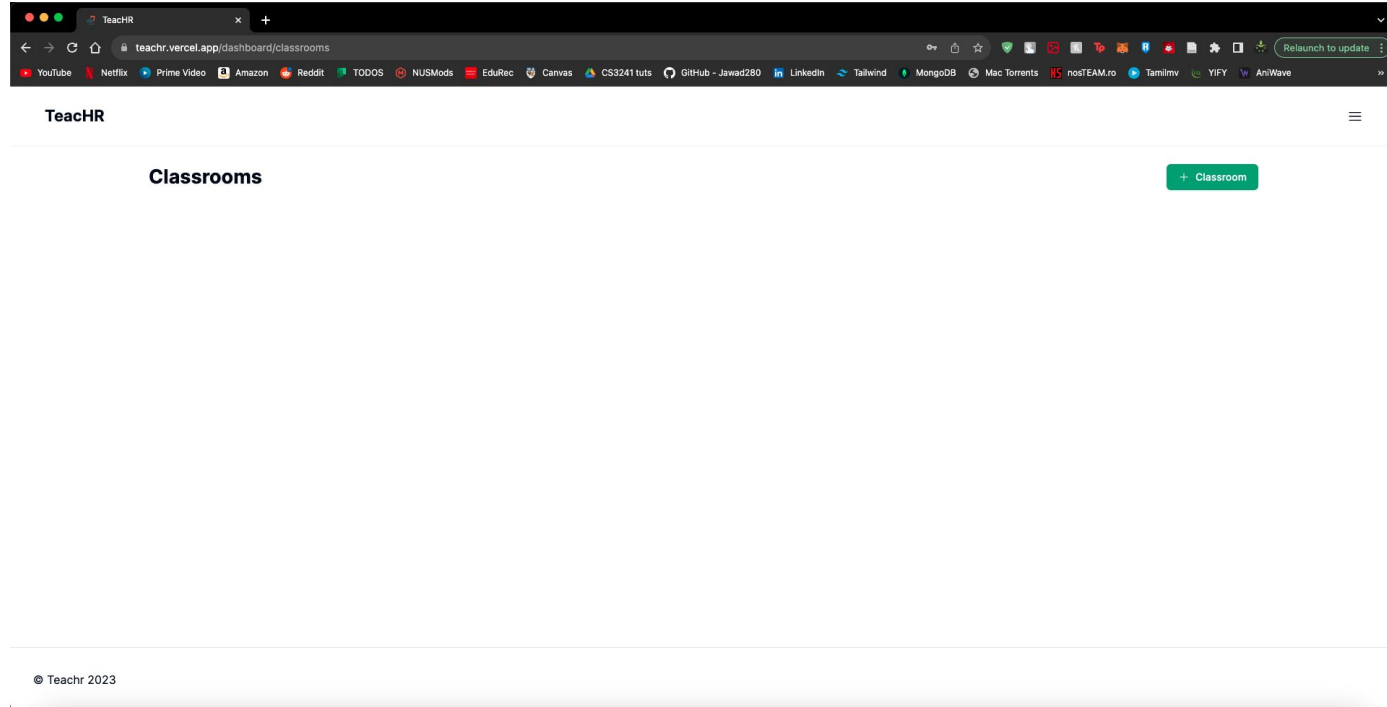
Admin Login



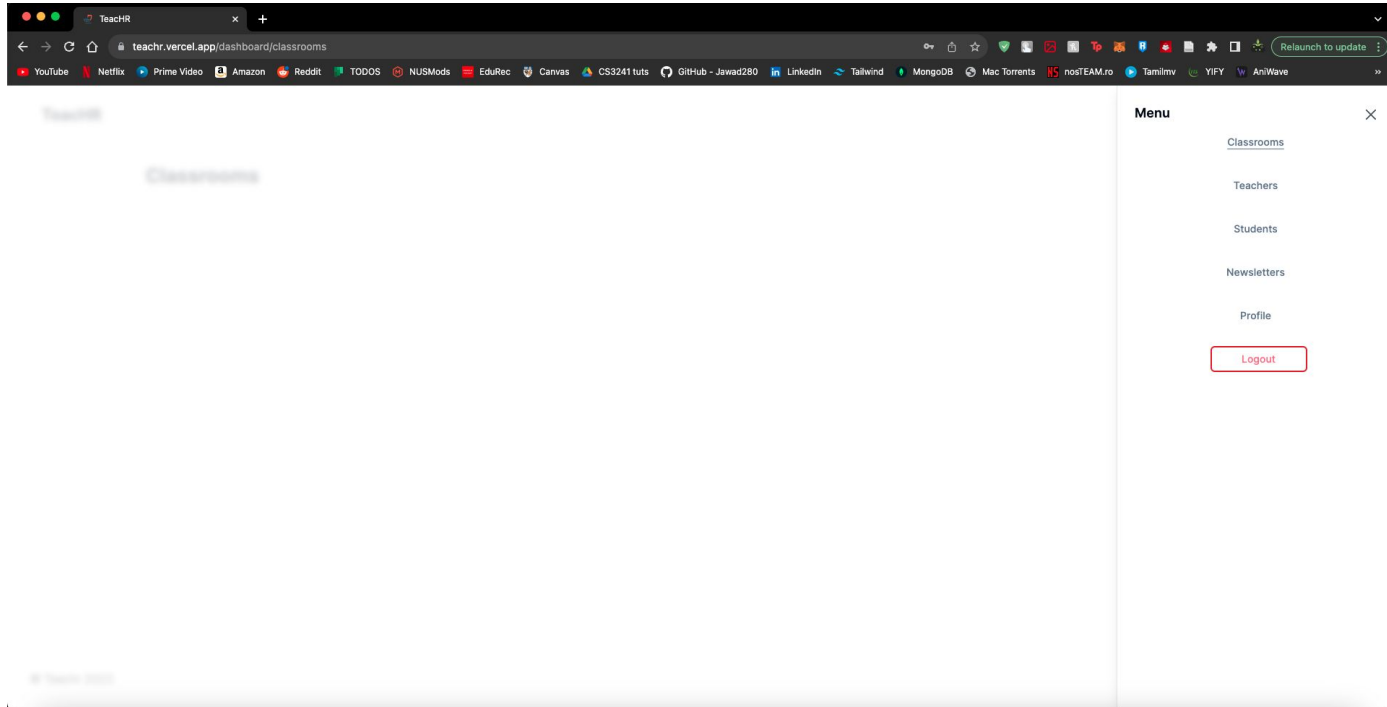
TeachHR

Login

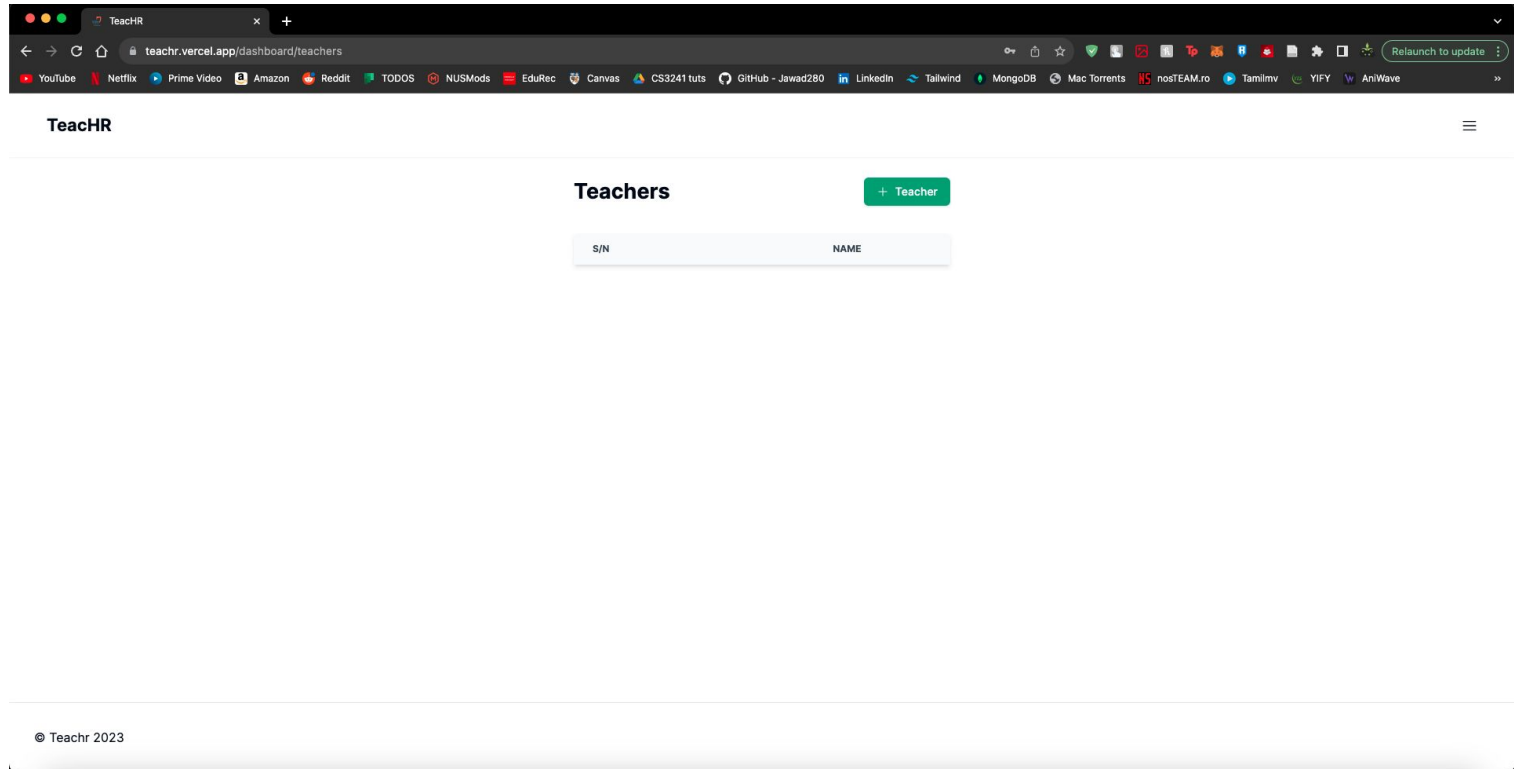
Home Page (Admin)



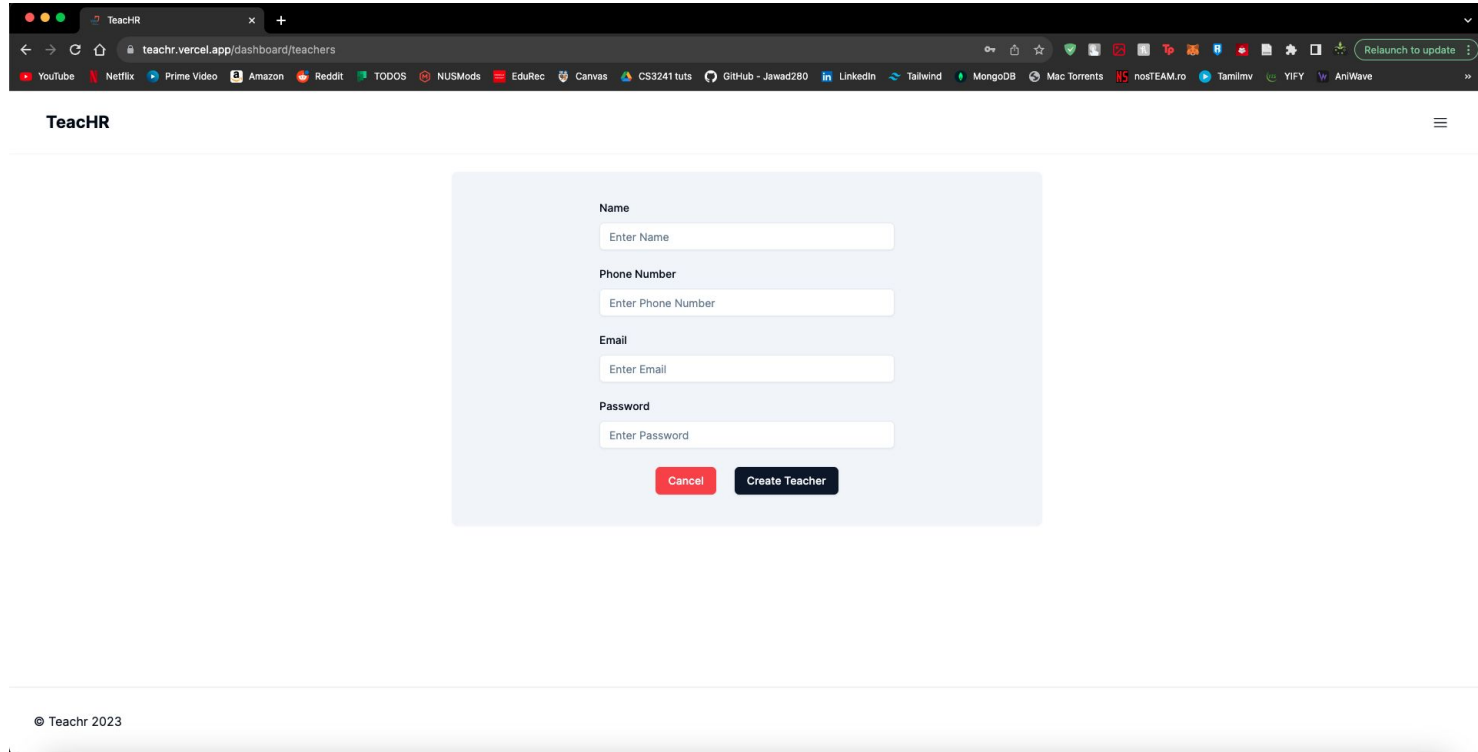
Home Page (Admin)



Teacher Management (Admin)



Teacher Management (Admin)



The screenshot shows a web browser window with the URL `teachr.vercel.app/dashboard/teachers`. The browser's address bar and tabs are visible at the top. The page title is "TeachHR". The main content area features a light blue form for creating a new teacher. The form includes four input fields: "Name", "Phone Number", "Email", and "Password", each with a placeholder text "Enter [field name]". Below the input fields are two buttons: a red "Cancel" button and a dark blue "Create Teacher" button. The footer of the page displays "© Teachr 2023".

TeachHR

Name

Enter Name

Phone Number

Enter Phone Number

Email

Enter Email

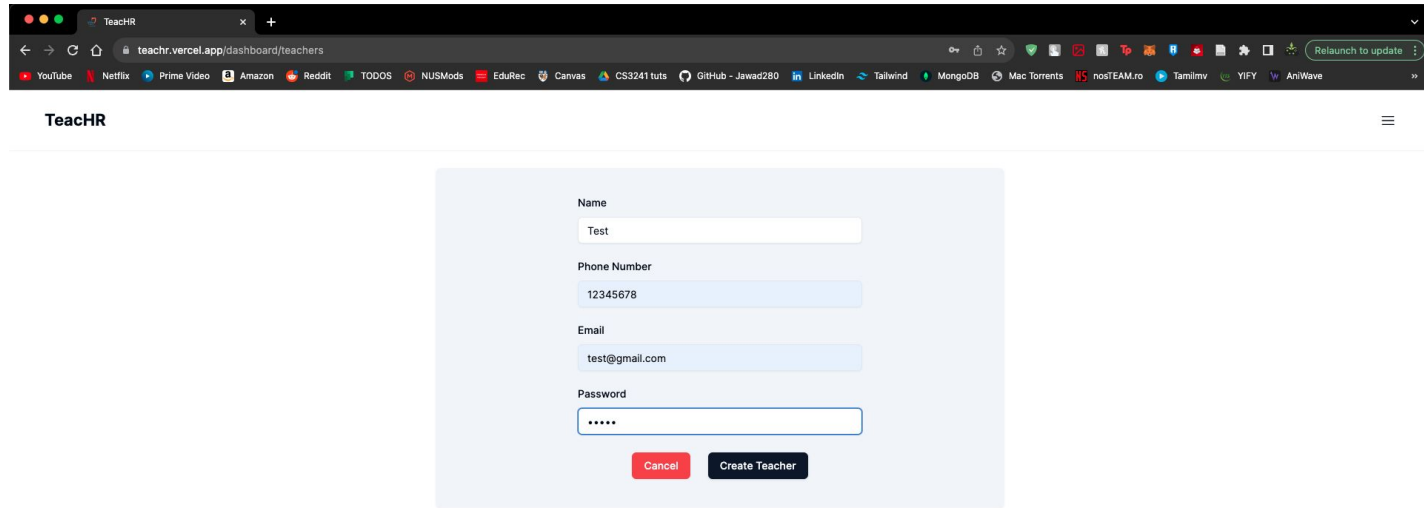
Password

Enter Password

Cancel Create Teacher

© Teachr 2023

Teacher Management (Admin)



The screenshot shows a web browser window with the address bar displaying `teachr.vercel.app/dashboard/teachers`. The browser's taskbar at the bottom lists various applications including YouTube, Netflix, Prime Video, Amazon, Reddit, TODOS, NUSMods, EduRec, Canvas, CS3241 tutorials, GitHub - Jawad280, LinkedIn, Tailwind, MongoDB, Mac Torrents, nosTEAM.ro, Tamilv, YIFY, and AniWave. A 'Relaunch to update' button is visible in the top right corner of the browser window.

The main content area of the browser shows the 'TeachHR' header on the left and a hamburger menu icon on the right. Centered on the page is a light blue form for creating a new teacher. The form contains the following fields and buttons:

- Name:** A text input field containing the value 'Test'.
- Phone Number:** A text input field containing the value '12345678'.
- Email:** A text input field containing the value 'test@gmail.com'.
- Password:** A password input field with masked characters '.....'.
- Buttons:** At the bottom of the form are two buttons: a red 'Cancel' button and a dark blue 'Create Teacher' button.

Teacher Management (Admin)

TeachHR

Teachers

+ Teacher

S/N	NAME
1	<div>Test</div> <div><div>✉ test@gmail.com</div><div>☎ +65 12345678</div><div><div>✎</div><div>🗑</div></div></div>

© Teachr 2023

Student Management (Admin)

The screenshot shows a web browser window with the TeachHR application. The browser's address bar displays the URL `teachr.vercel.app/dashboard/students`. The application's header includes the 'TeachHR' logo and a hamburger menu icon. The main content area is titled 'Students' and features a '+ Student' button. Below this, a table lists student records. The table has two columns: 'S/N' and 'STUDENT'. The first row, indexed '1', details 'Student A' with a birth date of 17/05/2011, address 'Block 230 Main Street Singapore 650', and contact information for Father (Jim, +65 12345678), Mother (Janet, +65 1234578), and Helper (Marie, +65 -). The second row, indexed '2', details 'Student B' with a birth date of 01/05/2015, address 'Block 123 Hill Ave Singapore', and contact information for Father (Micheal, +65 12356879). A 'Relaunch to update' button is visible in the top right corner of the browser window.

S/N	STUDENT
1	<p>Student A</p> <p>17/05/2011</p> <p>Block 230 Main Street Singapore 650</p> <p>Father Jim +65 12345678</p> <p>Mother Janet +65 1234578</p> <p>Helper Marie +65 -</p>
2	<p>Student B</p> <p>01/05/2015</p> <p>Block 123 Hill Ave Singapore</p> <p>Father Micheal +65 12356879</p>

Student Management (Admin)

TeachHR

teachr.vercel.app/dashboard/students

Relaunch to update

TeachHR

Name

Enter Name

Date of Birth

dd/mm/yyyy

Father's Name

Enter Father's Name

Father's Number

Enter Father's Number

Mother's Name

Enter Mother's Name

Mother's Number

Enter Mother's Number

Helper's Name

Enter Helper's Name

Helper's Number

Enter Helper's Number

Address

Enter Address

Cancel

Create Student

© Teachr 2023

Student Management (Admin)

TeachHR

teachr.vercel.app/dashboard/students

Relaunch to update

YouTubeNetflixPrime VideoAmazonRedditTODOSNUSModEduRecCanvasCS3241 tutsGitHub - Jawad280LinkedInTailwindMongoDBMac TorrentsnosTEAM.roTamilmvYIFYAniWave

TeachHR

Name

Jack

Date of Birth

01/01/2012

Father's Name

Kevin

Father's Number

12345678

Mother's Name

Mary

Mother's Number

12345768

Helper's Name

Lois

Helper's Number

12365478

Address

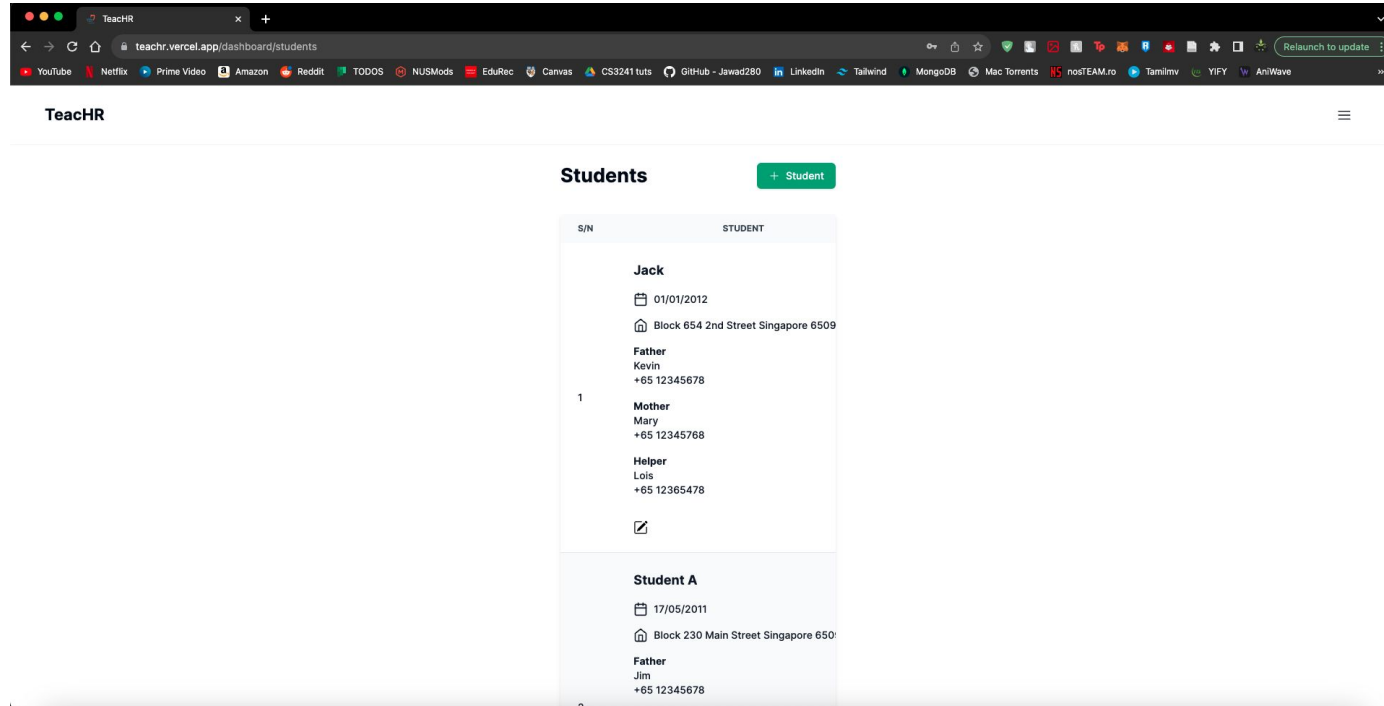
Block 654 2nd Street Singapore 650987

Cancel

Create Student

© Teachr 2023

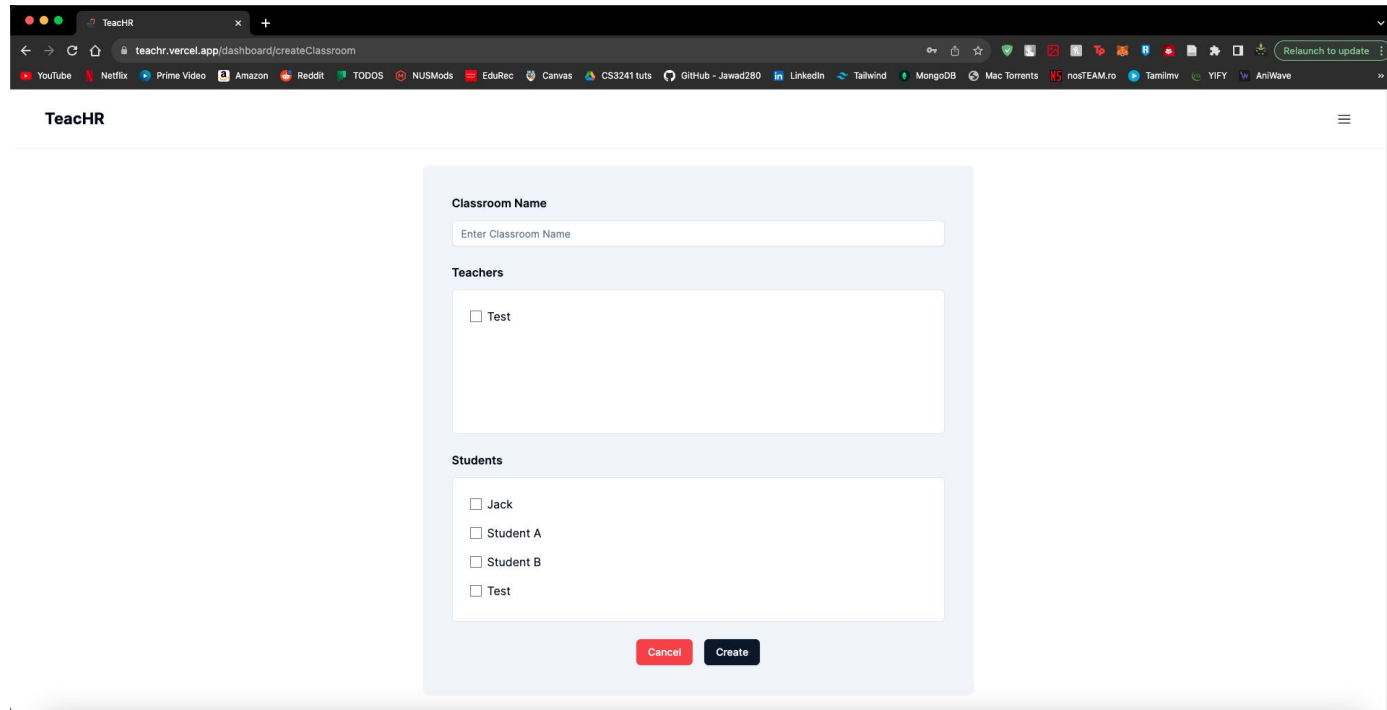
Student Management (Admin)



The screenshot shows a web browser window with the TeachHR admin dashboard. The browser's address bar shows the URL `teachr.vercel.app/dashboard/students`. The dashboard has a header with the 'TeachHR' logo and a hamburger menu icon. Below the header, the 'Students' section is active, featuring a '+ Student' button. A table with two columns, 'S/N' and 'STUDENT', displays student information. The first row shows a student named Jack with details including birth date, address, and parents. The second row shows 'Student A' with similar details. A vertical scrollbar is visible on the right side of the table.

S/N	STUDENT
1	<p>Jack</p> <p>01/01/2012</p> <p>Block 654 2nd Street Singapore 6509</p> <p>Father Kevin +65 12345678</p> <p>Mother Mary +65 12345768</p> <p>Helper Lois +65 12365478</p> <p><input checked="" type="checkbox"/></p>
2	<p>Student A</p> <p>17/05/2011</p> <p>Block 230 Main Street Singapore 650</p> <p>Father Jim +65 12345678</p>

Classroom Management (Admin)



The screenshot shows a web browser window with the URL `teachr.vercel.app/dashboard/createClassroom`. The browser's address bar and tabs are visible at the top. The page title is "TeachHR". The main content area displays a form for creating a classroom. The form has three sections: "Classroom Name" with a text input field containing the placeholder "Enter Classroom Name"; "Teachers" with a single checkbox labeled "Test"; and "Students" with four checkboxes labeled "Jack", "Student A", "Student B", and "Test". At the bottom of the form are two buttons: a red "Cancel" button and a dark blue "Create" button.

TeachHR

Classroom Name

Enter Classroom Name

Teachers

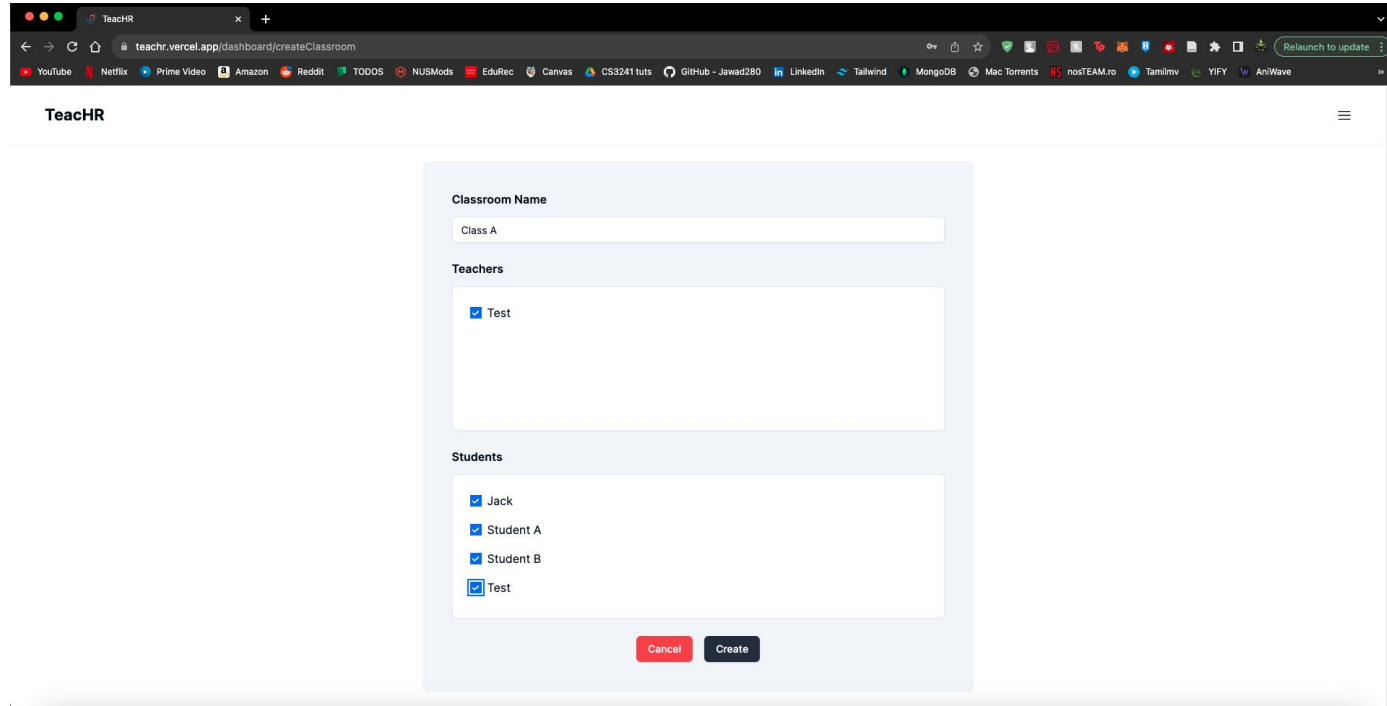
☐ Test

Students

☐ Jack
☐ Student A
☐ Student B
☐ Test

Cancel Create

Classroom Management (Admin)

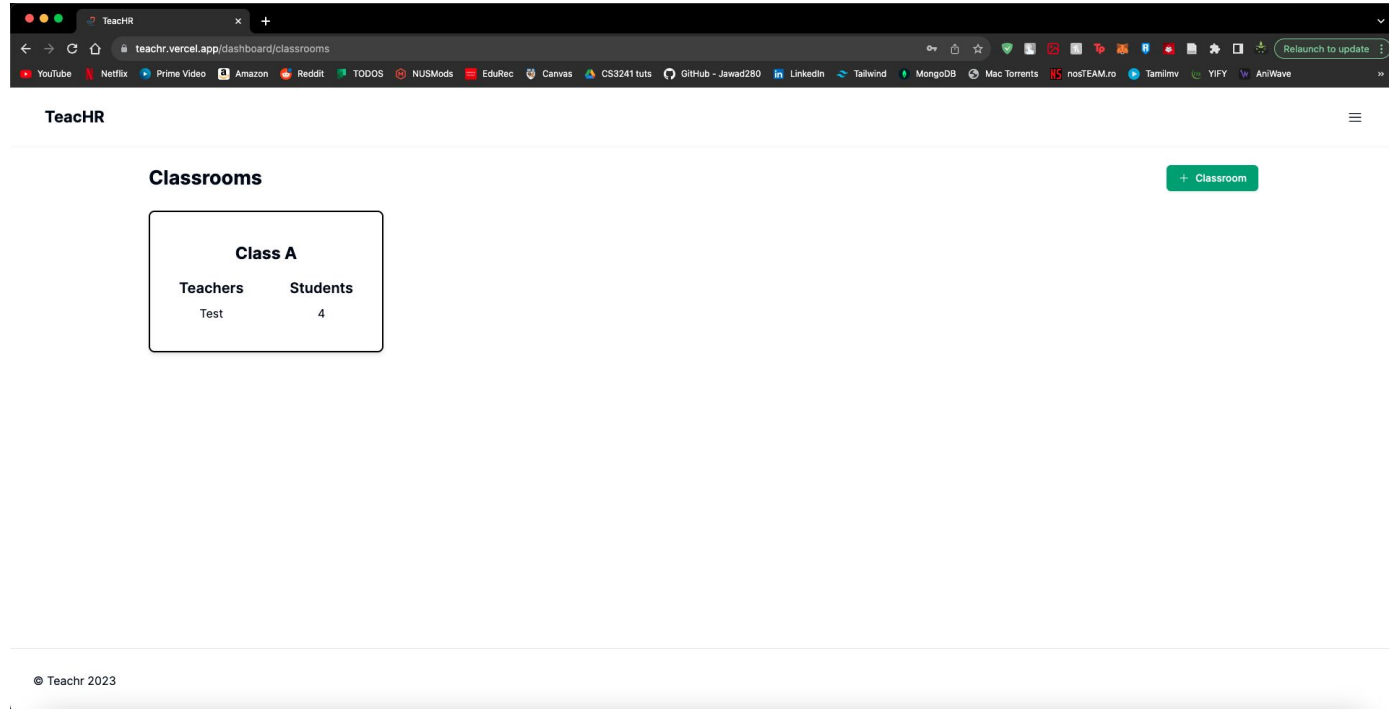


The screenshot shows a web browser window with the URL `teachr.vercel.app/dashboard/createClassroom`. The page title is "TeachHR". The form is titled "Classroom Name" and contains the following fields:

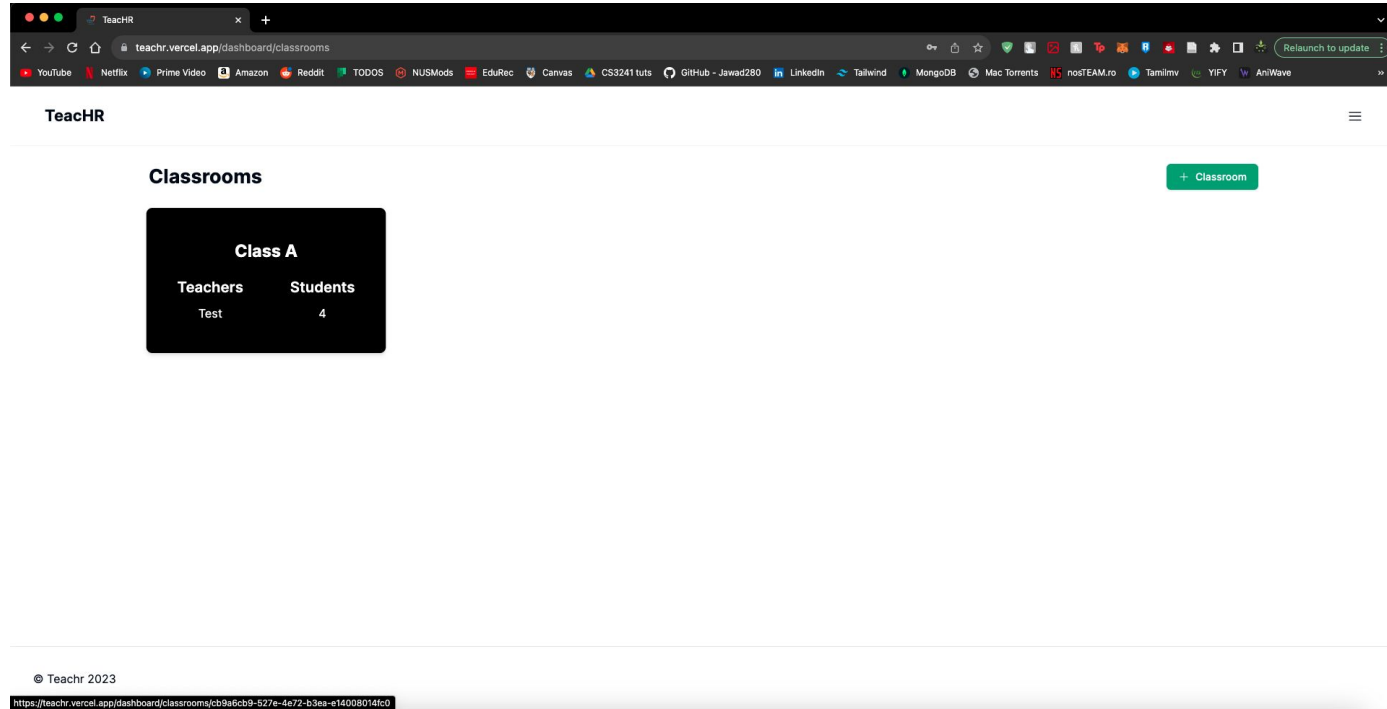
- Classroom Name:** A text input field containing "Class A".
- Teachers:** A list of teachers with a checkbox next to "Test".
- Students:** A list of students with checkboxes next to "Jack", "Student A", "Student B", and "Test".

At the bottom of the form, there are two buttons: "Cancel" (red) and "Create" (dark blue).

Classroom Management (Admin)



Classroom Management (Admin)



Classroom Management (Admin)

TeachHR

teachr.vercel.app/dashboard/classrooms/cb3a6cb9-527e-4e72-b3ea-e1400b014fc0

Relaunch to update

YouTubeNetflixPrime VideoAmazonRedditTODOSNUSModEduRecCanvasCS3241 tutsGitHub - Jawad280LinkedInTailwindMongoDBMac TorrentsnosTEAM.roTamilmvYIFYAniWave

TeachHR

Teachers

Test

Class A

28 October 2023

+ Student

Delete Classroom

S/N	NAME
	<div>Jack</div> <div>Absent <input checked="" type="checkbox"/> Present</div> <div>1</div> <div>36.5</div> <div>Reason for Absence</div>
	<div>Student A</div> <div>Absent <input type="checkbox"/> Present</div> <div>2</div> <div>Temperature °C</div> <div>Fell Sick</div>
	<div>Student B</div> <div>Absent <input checked="" type="checkbox"/> Present</div> <div>3</div> <div></div> <div></div>

Classroom Management (Admin)

TeachHR

teachr.vercel.app/dashboard/classrooms/cb9a6cb9-527e-4e72-b3ea-e14008014fc0

Relaunch to update

YouTubeNetflixPrime VideoAmazonRedditTODOSNUSModsEduRecCanvasCS3241 tutsiGitHub - Jawad280LinkedInTailwindMongoDBMac TorrentsnosTEAM.roTamilmvYIFYAniWave

TeachHR

Absent ☐ Present ☒

2

Temperature °C

Fell Sick

Student B

Absent ☐ Present ☒

3

36.6

Reason for Absence

Test

Absent ☐ Present ☒

4

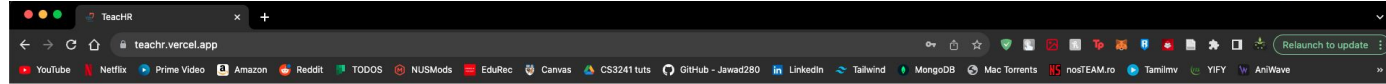
35.5

Reason for Absence

Submit Attendance

© Teachr 2023

Login (Non-admin)



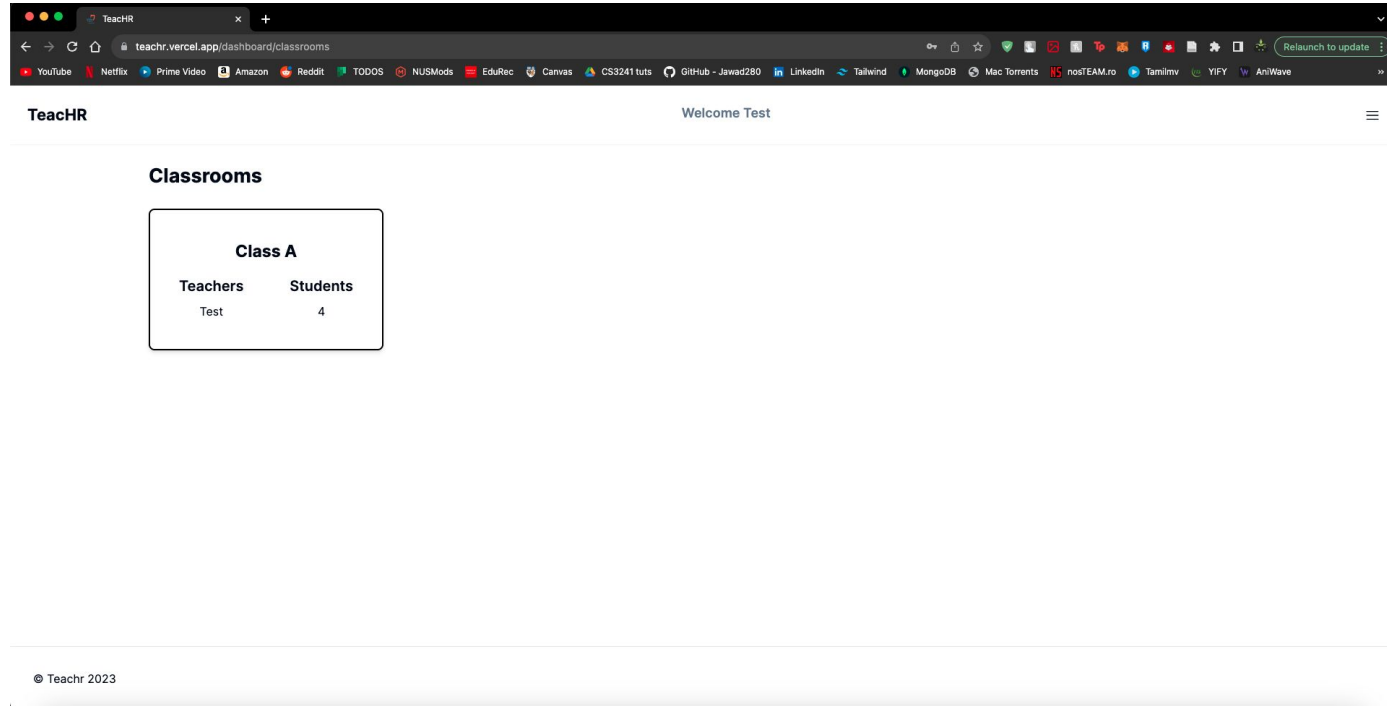
TeachHR

test@gmail.com

....

→ Login

Classroom Management (Non-admin)



The screenshot displays the TeachHR web application interface. The browser's address bar shows the URL `teachr.vercel.app/dashboard/classrooms`. The application header includes the "TeachHR" logo on the left, a "Welcome Test" message in the center, and a hamburger menu icon on the right. Below the header, the "Classrooms" section is visible, containing a card for "Class A". This card displays the number of "Teachers" (Test) and "Students" (4).

TeachHR

Welcome Test

Classrooms

Class A	
Teachers	Students
Test	4

© Teachr 2023

Classroom Management (Non-admin)

TeachHR

teachr.vercel.app/dashboard/classrooms/cb9a6cb9-527e-4e72-b3ea-e14008014fc0

Relaunch to update

YouTubeNetflixPrime VideoAmazonRedditTODOSNUSModEduRecCanvasCS3241 tutGitHub - Javard280LinkedInTailwindMongoDBMac TorrentsnostEAM.roTamilmvYIFYAniWave

TeachHRWelcome Test

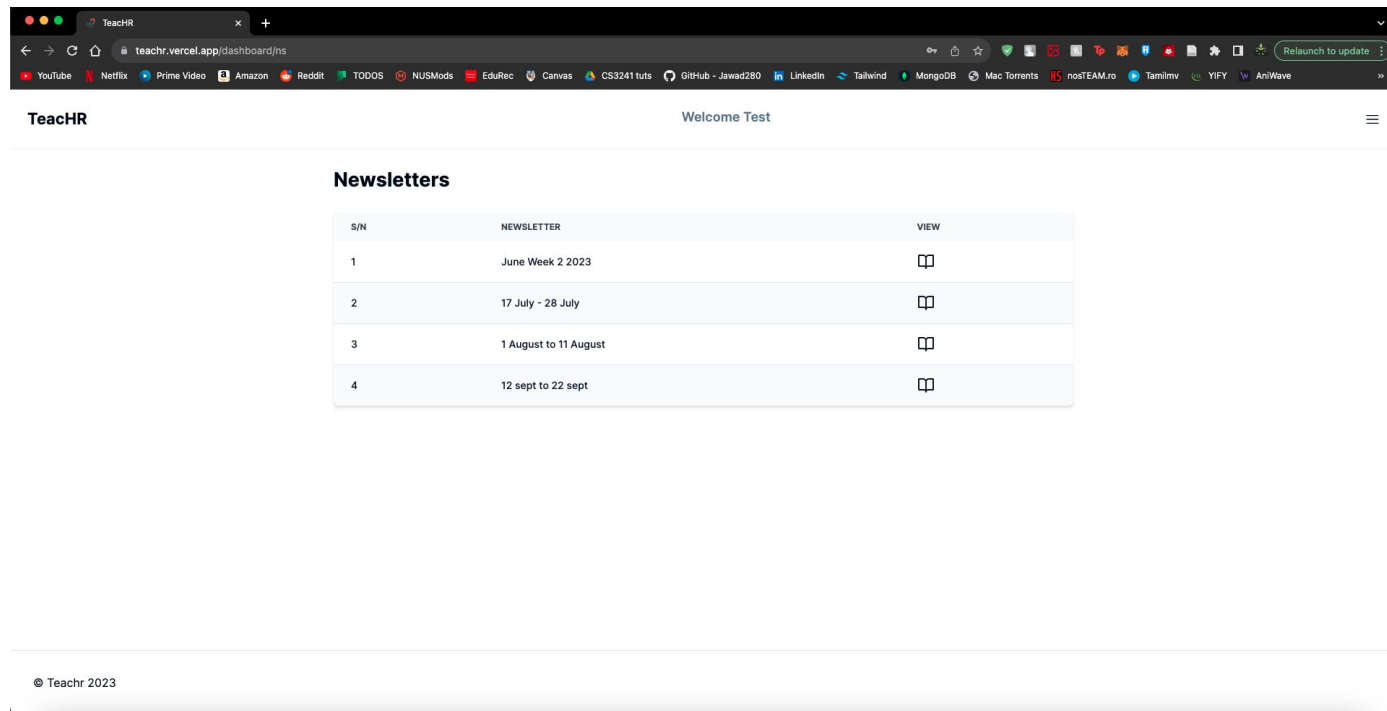
Teachers
Test

Class A

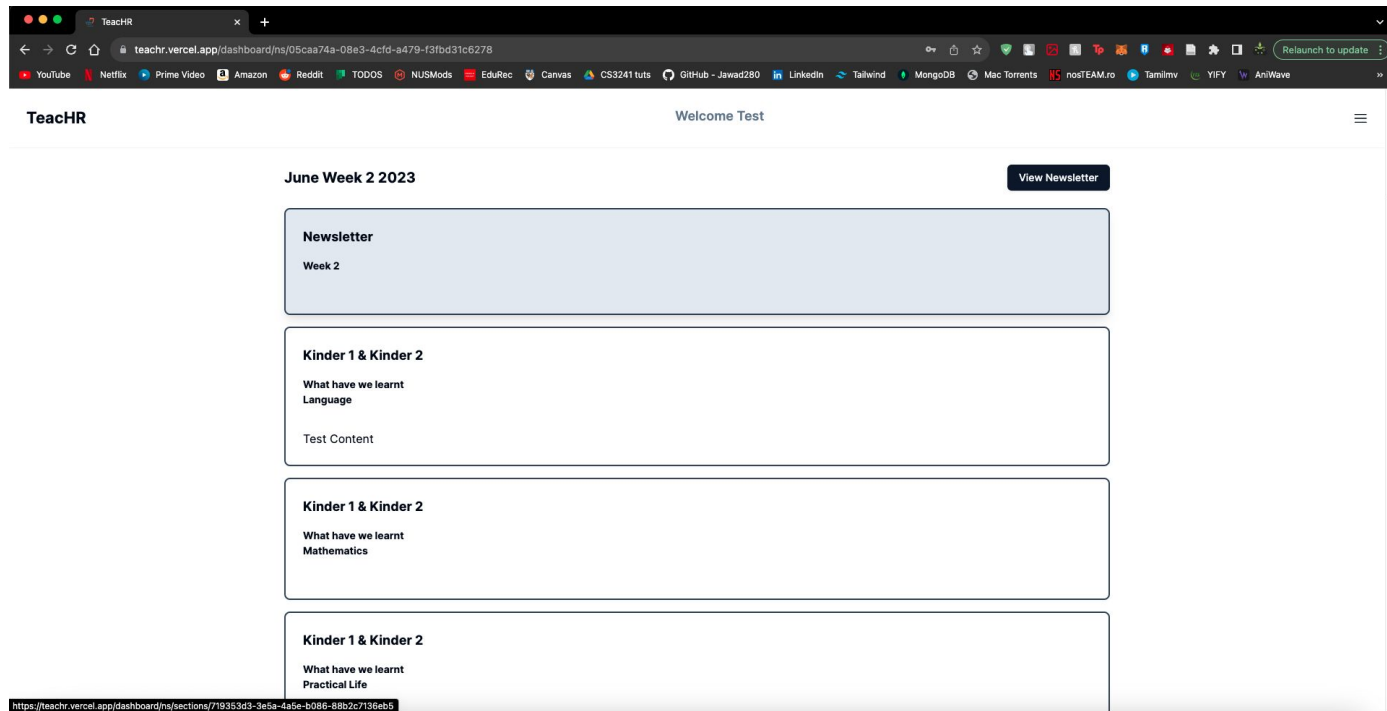
28 October 2023

S/N	NAME
	Jack
	Absent <input checked="" type="checkbox"/> Present
1	<input type="text" value="36.5"/>
	<input type="text" value="Reason for Absence"/>
	Student A
	Absent <input checked="" type="checkbox"/> Present
2	<input type="text" value="35.5"/>
	<input type="text" value="Reason for Absence"/>
	Student B
	Absent <input checked="" type="checkbox"/> Present
3	<input type="text" value="36.6"/>

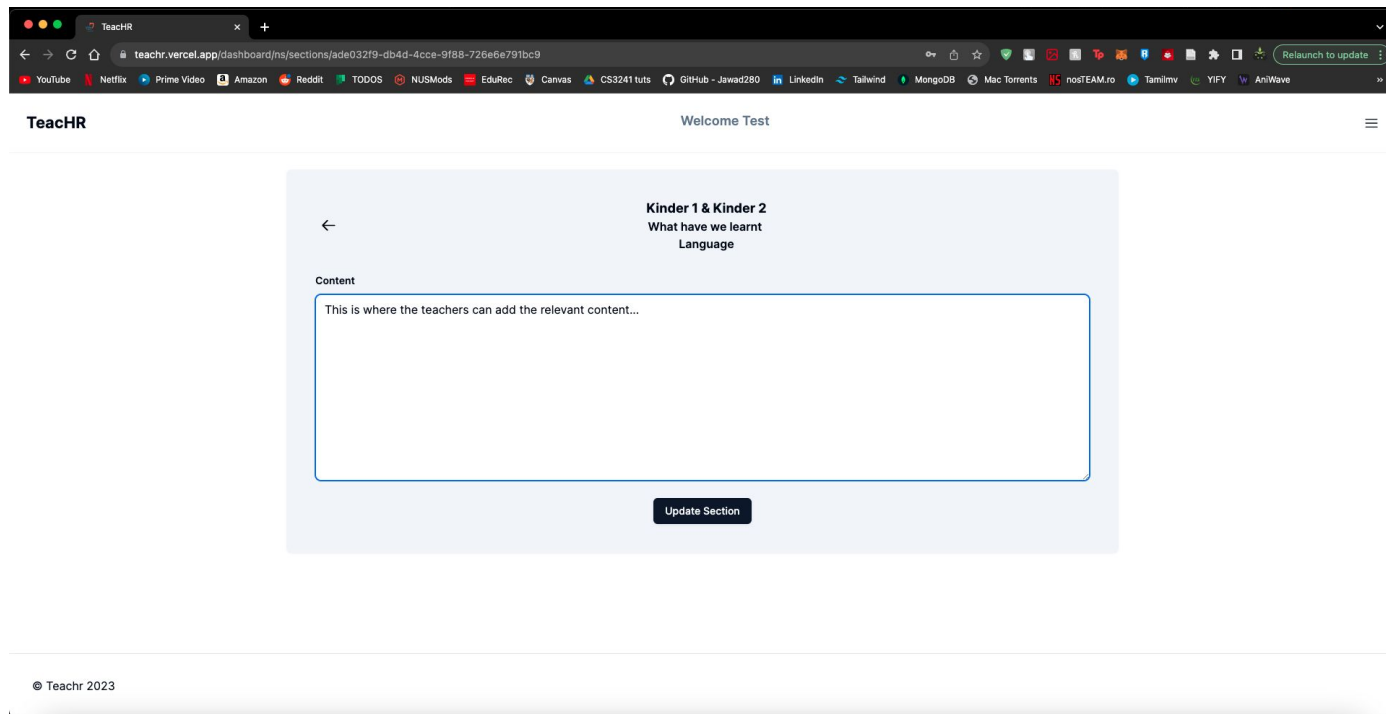
Newsletter Function



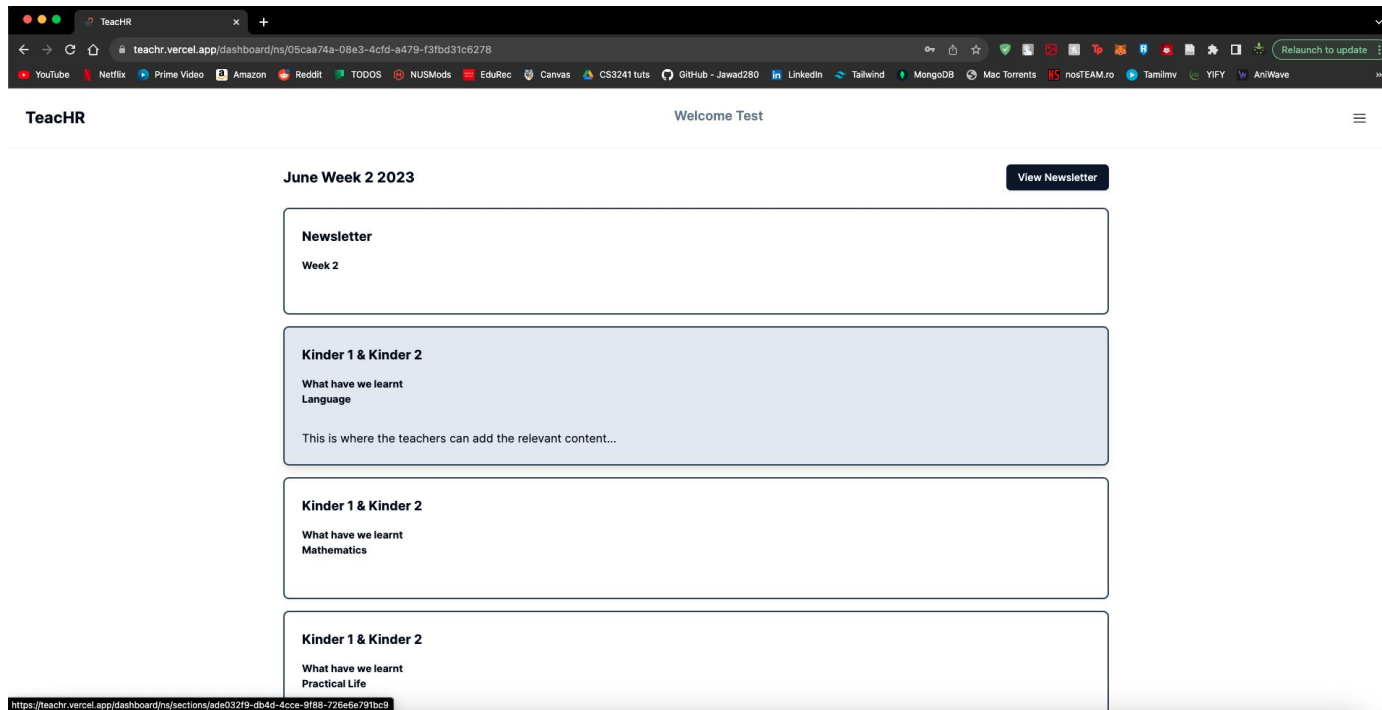
Newsletter Function




Newsletter Function



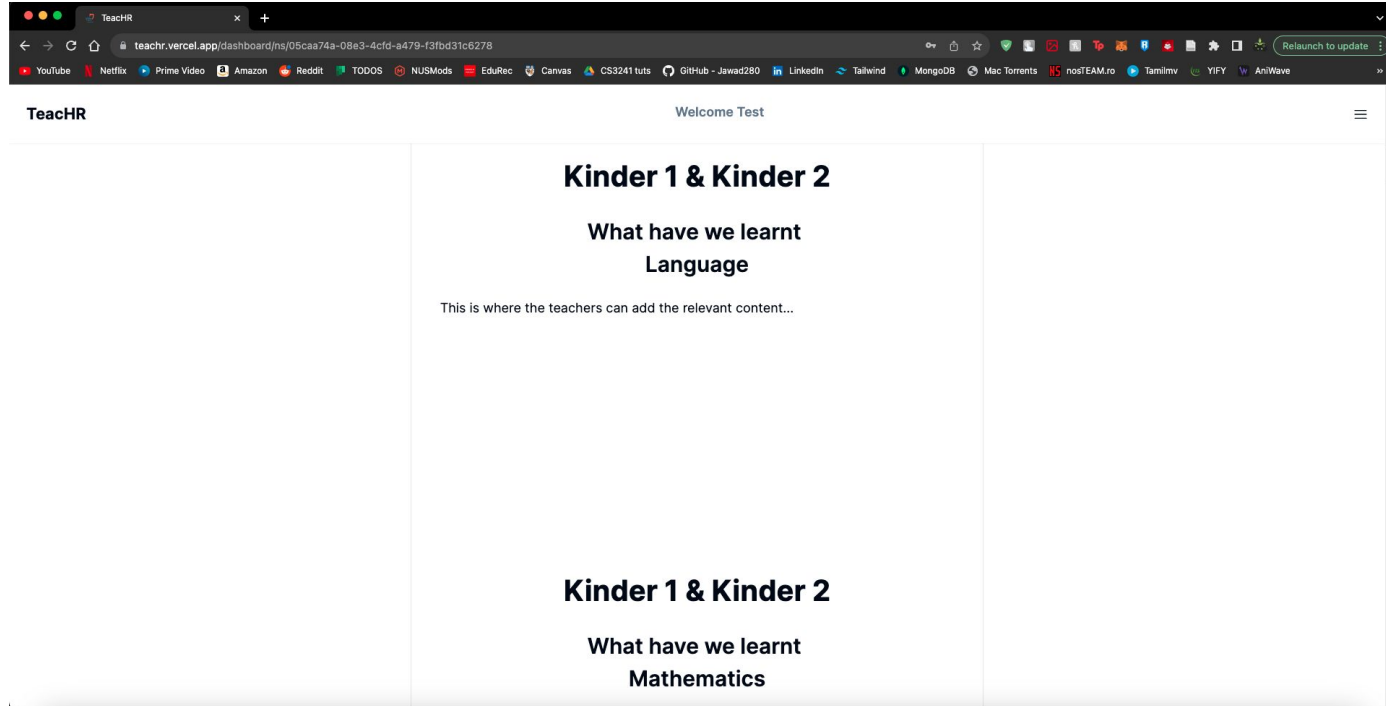
Newsletter Function



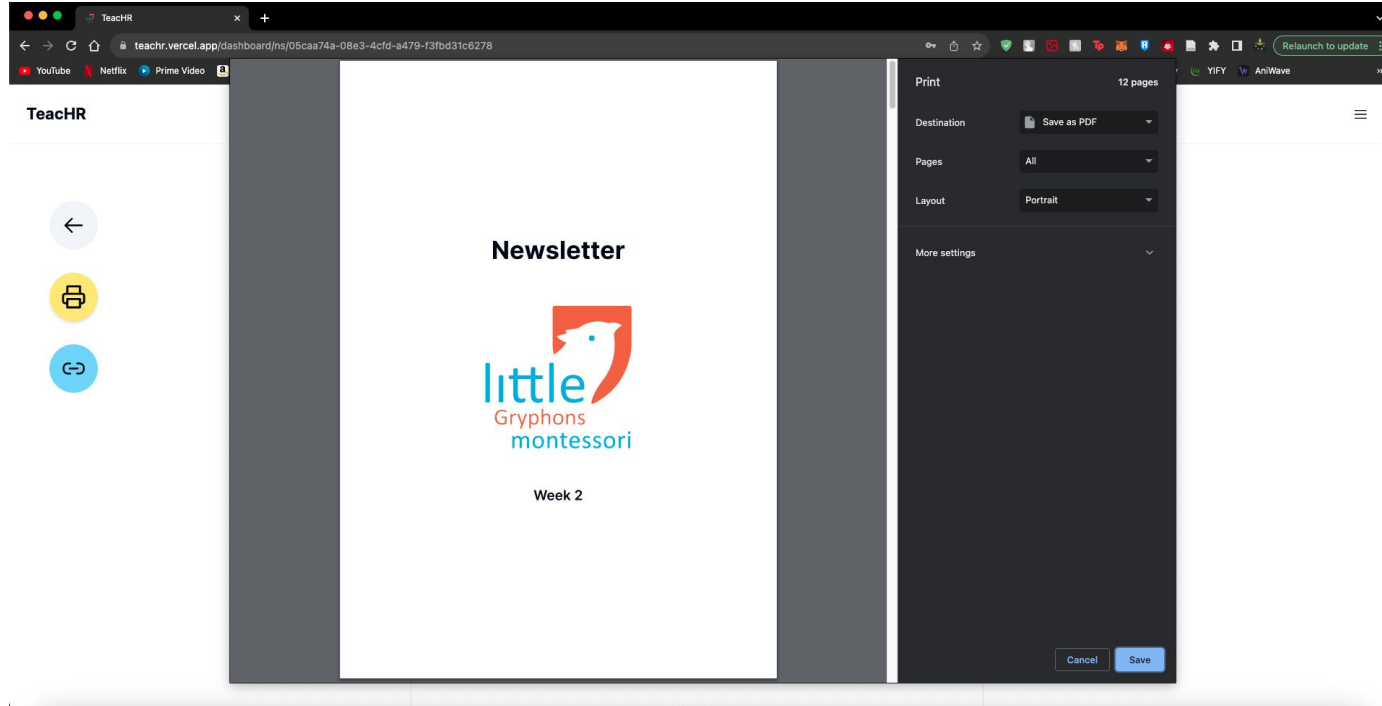
Newsletter Function



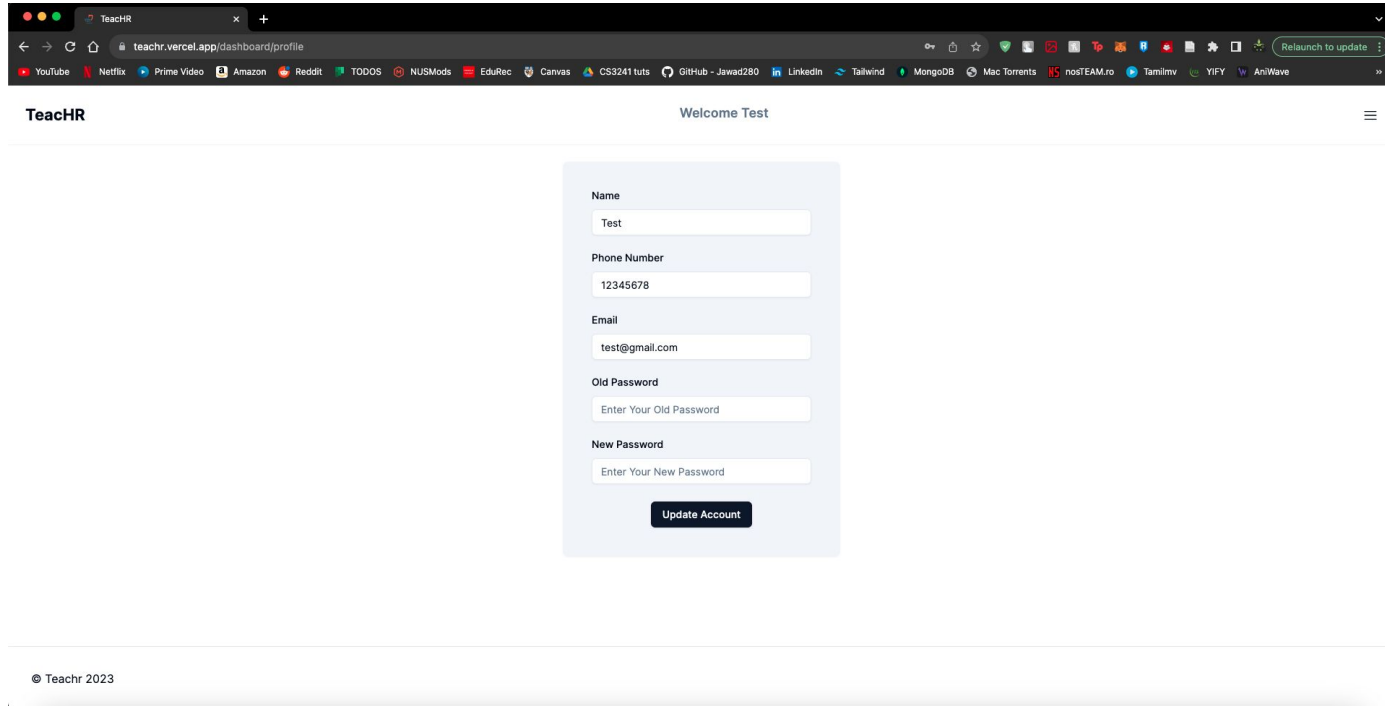
Newsletter Function



Newsletter Function



Profile Management (Non-admin)



The screenshot shows a web browser window with the address bar displaying `teachr.vercel.app/dashboard/profile`. The browser's taskbar at the bottom lists various applications including YouTube, Netflix, Prime Video, Amazon, Reddit, TODOS, NUSMods, EduRec, Canvas, CS3241 tuts, GitHub - Jawad280, LinkedIn, Tailwind, MongoDB, Mac Torrents, nosTEAM.ro, Tamilmv, YIFY, and AniWave. A 'Relaunch to update' button is visible in the top right of the browser window.

The web application interface has a dark header with the 'TeachHR' logo on the left, 'Welcome Test' in the center, and a hamburger menu icon on the right. Below the header, a light blue profile management form is centered on the page. The form contains the following fields and labels:

- Name**: Input field containing 'Test'.
- Phone Number**: Input field containing '12345678'.
- Email**: Input field containing 'test@gmail.com'.
- Old Password**: Input field with placeholder text 'Enter Your Old Password'.
- New Password**: Input field with placeholder text 'Enter Your New Password'.

At the bottom of the form is a dark blue button labeled 'Update Account'.

© Teachr 2023