

# AtliQ Hardwares





























## Filters

region	All
market	All
division	All

## Customer Net Sales Performance

Customers	2019	2020	2021		20 vs 21
Acclaimed Stores	1.4M	2.9M	10.9M	<div></div>	278.08%
All-Out		0.2M	0.8M	<div></div>	395.70%
Amazon	12.2M	37.5M	82.1M	<div></div>	118.87%
Argos (Sainsbury's)	0.4M	0.7M	2.3M	<div></div>	205.98%
Atlas Stores	0.2M	0.7M	3.2M	<div></div>	370.34%
AtliQ e Store	7.2M	23.7M	53.0M	<div></div>	123.83%
AtliQ Exclusive	9.6M	17.7M	61.1M	<div></div>	245.77%
BestBuy	0.9M	1.8M	6.3M	<div></div>	256.08%
Boulanger	0.2M	0.8M	4.1M	<div></div>	392.93%
Chip 7	0.6M	1.3M	5.5M	<div></div>	316.07%
Chiptec		0.4M	3.0M	<div></div>	622.03%
Control	0.9M	2.2M	7.7M	<div></div>	249.23%
Coolblue	0.5M	1.2M	4.2M	<div></div>	260.00%
Costco	1.1M	2.8M	9.3M	<div></div>	237.37%
Croma	1.7M	2.5M	7.5M	<div></div>	205.11%
Currys (Dixons Carphone)	0.3M	0.8M	1.9M	<div></div>	146.94%
Digimarket	0.8M	1.7M	4.1M	<div></div>	141.05%
Ebay	2.6M	6.3M	15.2M	<div></div>	142.16%
Electricalsara Stores	0.1M	0.6M	1.9M	<div></div>	185.96%
Electricalsbea Stores		0.1M	0.7M	<div></div>	404.64%
Electricalslance Stores	0.1M	0.7M	2.3M	<div></div>	213.34%
Electricalslytical	1.8M	2.6M	11.9M	<div></div>	357.50%
Electricalsocity	2.3M	3.5M	12.4M	<div></div>	258.75%
Electricalsquipo Stores	0.2M	0.7M	3.6M	<div></div>	435.32%
Elite	0.4M	0.8M	4.1M	<div></div>	395.52%
Elkjøp	0.5M	1.3M	5.2M	<div></div>	291.90%
Epic Stores	0.4M	0.9M	4.2M	<div></div>	346.06%
Euronics	0.4M	0.9M	3.9M	<div></div>	344.67%
Expert	0.8M	1.8M	6.4M	<div></div>	263.98%
Expression	1.7M	3.0M	9.8M	<div></div>	228.24%
Ezone	1.5M	2.0M	7.9M	<div></div>	291.62%
Flawless Stores	0.1M	0.5M	1.8M	<div></div>	296.28%
Flipkart	2.9M	8.3M	19.3M	<div></div>	131.03%
Fnac-Darty	0.5M	0.8M	2.9M	<div></div>	249.77%
Forward Stores	0.6M	1.5M	4.1M	<div></div>	171.97%
Girias	1.5M	2.1M	8.7M	<div></div>	319.29%
Info Stores	0.1M	0.5M	1.8M	<div></div>	284.09%
Insight	0.4M	1.0M	2.8M	<div></div>	171.84%
Integration Stores		0.2M	1.4M	<div></div>	787.19%

# AtliQ Hardwares

Leader	4.7M	6.0M	18.8M		214.81%
Logic Stores	0.2M	0.9M	4.8M		415.17%
Lotus	1.5M	2.1M	8.1M		282.61%
Neptune	1.0M	3.4M	16.1M		371.50%
Nomad Stores	0.5M	1.6M	4.0M		146.89%
Notebillig	0.2M	0.4M	1.1M		187.39%
Nova		0.0M	0.4M		2564.92%
Novus	1.9M	3.7M	9.9M		164.20%
Otto	0.3M	0.4M	1.2M		198.58%
Premium Stores	0.5M	1.1M	3.9M		253.09%
Propel	1.6M	2.5M	10.8M		340.64%
Radio Popular	0.5M	1.5M	5.3M		262.56%
Radio Shack	0.8M	1.7M	5.4M		211.51%
Reliance Digital	1.6M	2.6M	9.7M		277.90%
Relief	0.4M	1.0M	4.1M		303.57%
Sage	4.8M	6.4M	20.7M		221.52%
Saturn	0.2M	0.4M	1.2M		210.46%
Sorefoz	0.6M	1.1M	4.7M		333.63%
Sound	0.6M	1.7M	4.4M		160.26%
Staples	1.2M	2.9M	8.8M		206.95%
Surface Stores	0.1M	0.5M	2.1M		298.80%
Synthetic	1.9M	4.4M	12.2M		175.98%
Taobao	0.2M	1.3M	3.3M		148.66%
UniEuro	0.6M	1.6M	7.3M		357.03%
Vijay Sales	1.7M	2.1M	8.5M		297.78%
Viveks	1.6M	2.2M	7.8M		248.10%
walmart	1.3M	2.6M	9.7M		270.45%
Zone	0.3M	1.6M	5.3M		236.20%
<b>Grand Total</b>	<b>87.5M</b>	<b>196.7M</b>	<b>598.9M</b>		<b>204.48%</b>