

Filter By City

All

Filter By Room Type

All

mmm yy

May 22

Jun 22

Jul 22

Week No

W ...

W ...

W ...

W ...

W ...

W ...

W ...

W ...

W ...

W ...

W ...

W ...

W ...

W ...

Revenue

1.71bn

-0.82

RevPar

7.35K

70.15%

ADR

12.70K

-0.82

Occupancy

57.87%

0.28

Realisation

70.15%

0.01

Canceled Booking

33.42K

24.83%

day_type

RevPar

Occupancy %

ADR

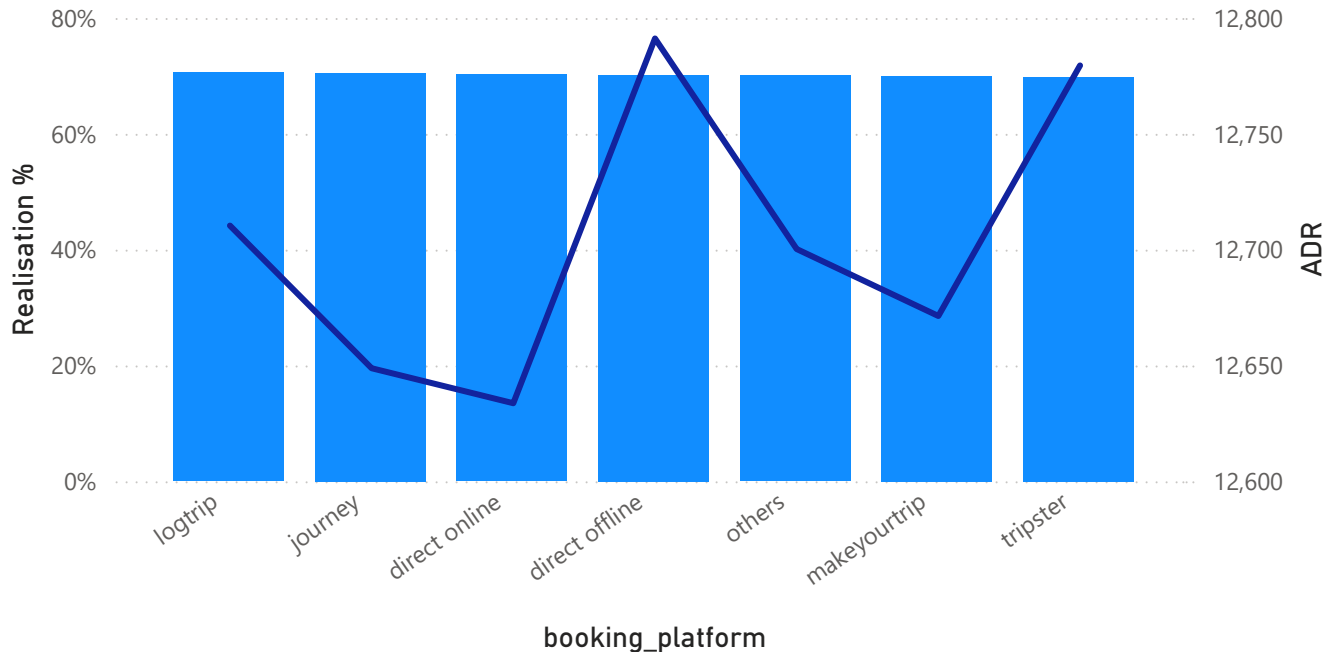
Weekend 7,971.63 62.64% 12,725.49

Weekday 7,101.15 55.99% 12,683.18

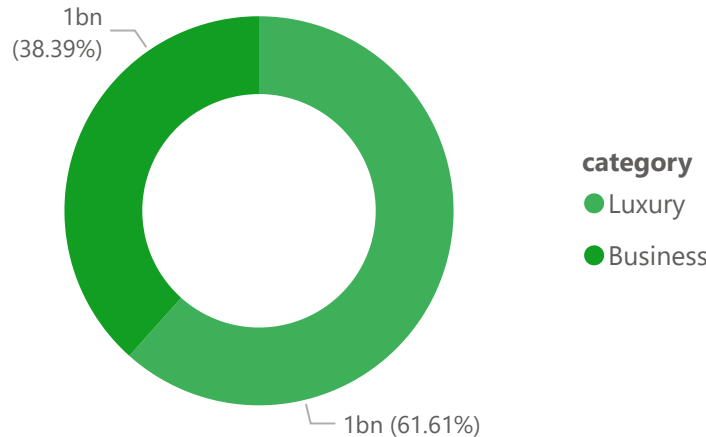
Total 7,347.15 57.87% 12,696.12

Realisation % and ADR by booking_platform

Realisation % ADR

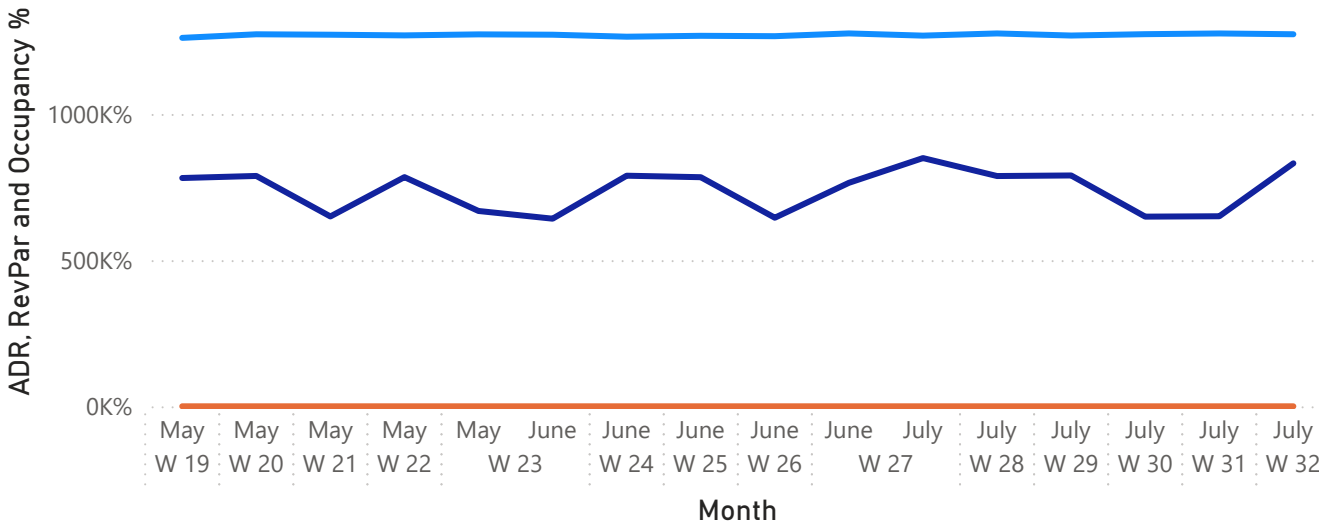


Revenue by category



Trends By Key Matrix

ADR RevPar Occupancy %



property_id	property_name	Revenue	city	RevPar	Occupancy %	ADR	DBRN	DSRN	DURN	Realisation %	Cancellation %	Avg Rating
16559	Atliq Exotica	118M	Mumbai	10,640	65.92%	16,142	80	121	56	70.37%	24.61%	4.32
17563	Atliq Palace	102M	Mumbai	10,609	66.23%	16,019	69	104	49	70.66%	24.38%	4.29
17559	Atliq Exotica	94M	Mumbai	10,116	66.10%	15,304	67	101	47	70.81%	24.01%	4.32
16563	Atliq Palace	89M	Delhi	8,281	66.40%	12,472	78	117	54	69.99%	25.26%	4.27
17560	Atliq City	88M	Mumbai	7,776	53.14%	14,634	65	123	45	69.55%	25.06%	3.04
19562	Atliq Bay	82M	Bangalore	9,335	65.81%	14,185	63	96	45	70.46%	24.33%	4.28
19560	Atliq City	82M	Bangalore	8,989	65.65%	13,694	65	99	45	69.13%	26.38%	4.28
17558	Atliq Grands	75M	Mumbai	7,964	53.67%	14,839	55	102	38	69.92%	25.66%	3.05
17561	Atliq Blu	74M	Mumbai	9,452	66.28%	14,262	56	85	39	69.98%	24.52%	4.30
19561	Atliq Blu	73M	Bangalore	6,778	53.29%	12,720	62	117	44	69.79%	24.65%	3.08
18562	Atliq Bay	69M	Hyderabad	6,221	65.87%	9,444	80	121	56	70.18%	24.70%	4.30
19563	Atliq Palace	69M	Bangalore	6,778	53.49%	12,672	59	110	41	69.46%	25.35%	3.02
17564	Atliq Seasons	66M	Mumbai	7,410	44.62%	16,606	43	97	31	70.59%	24.79%	2.29
18560	Atliq City	61M	Hyderabad	6,084	66.19%	9,191	72	109	51	70.99%	24.03%	4.26
19559	Atliq Exotica	60M	Bangalore	6,868	53.83%	12,757	51	95	36	70.84%	24.48%	3.05
16561	Atliq Blu	58M	Delhi	8,626	65.78%	13,113	48	73	34	69.87%	25.51%	4.28
16562	Atliq Bay	56M	Delhi	6,260	53.46%	11,709	52	98	36	69.29%	25.27%	3.07
18561	Atliq Blu	56M	Hyderabad	5,602	65.60%	8,678	70	107	40	70.46%	24.17%	4.25
Total		1709M		7,347	57.87%	12,696	1,463	2,528	1,026	70.15%	24.83%	3.62

 Auto recovery contains some recovered files that haven't been opened.

[View recovered files](#)



Revenue by week no and category

category ● Business ● Luxury

