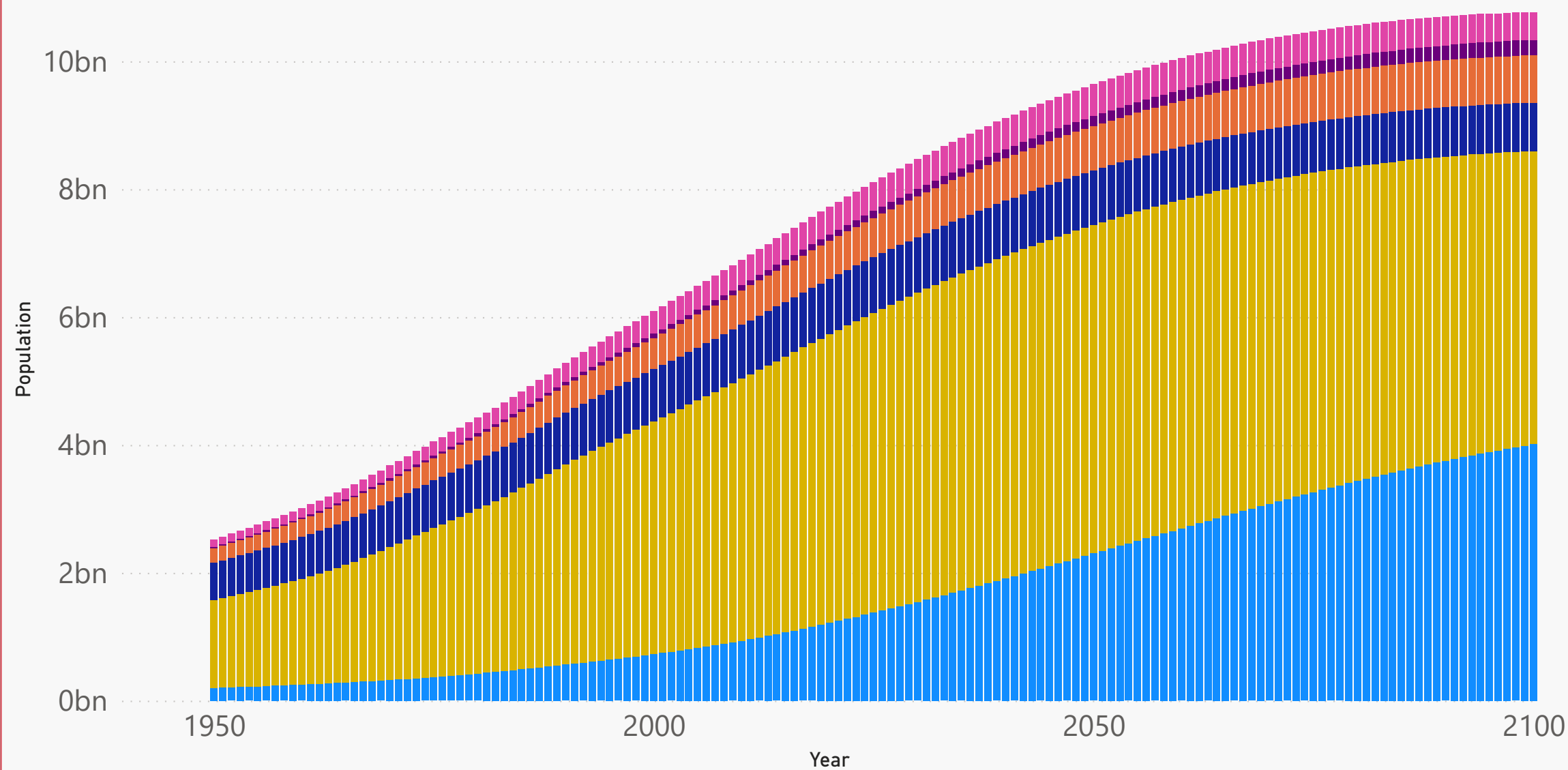
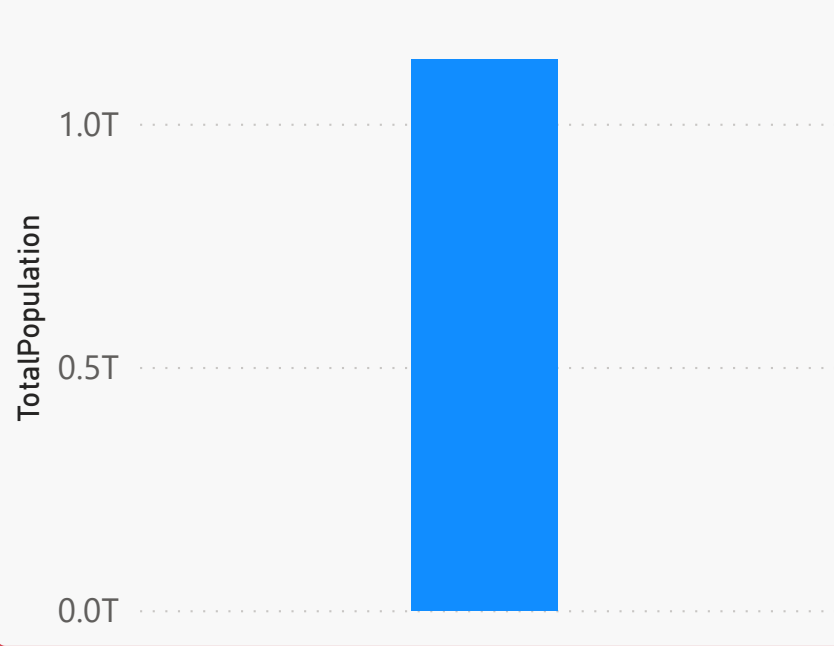


Population by Year and Region-Name

Region-Name ● Africa ● Asia ● Europe ● North America ● Oceania ● South America



TotalPopulation



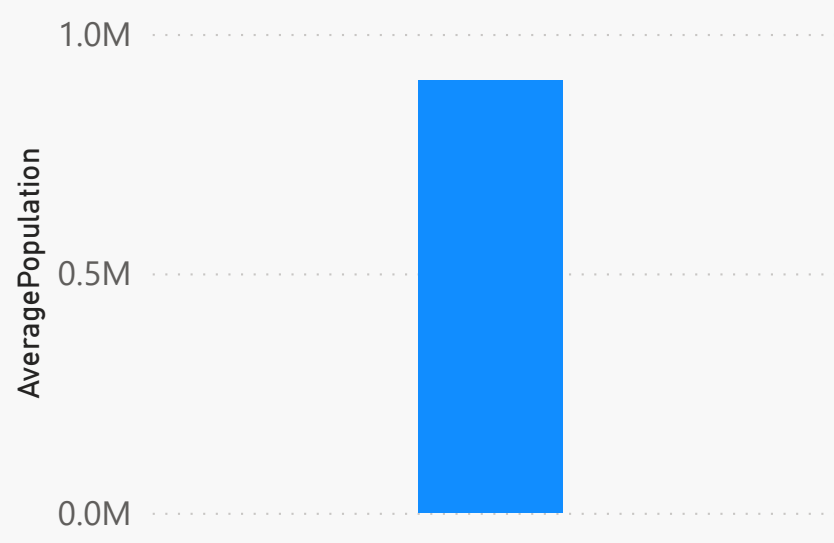
564bn

FemalePopulation

569bn

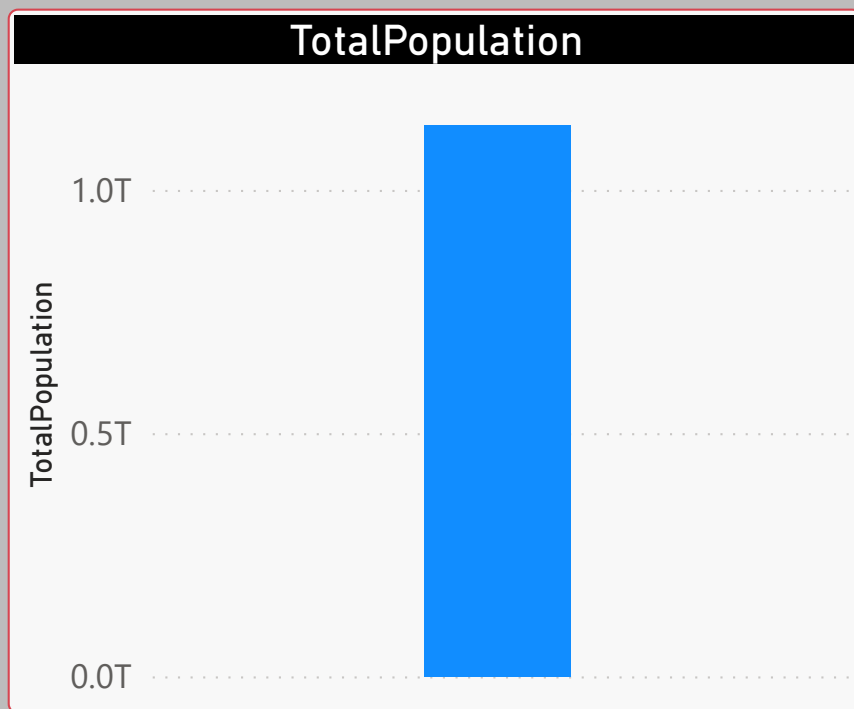
MalePopulation

AveragePopulation



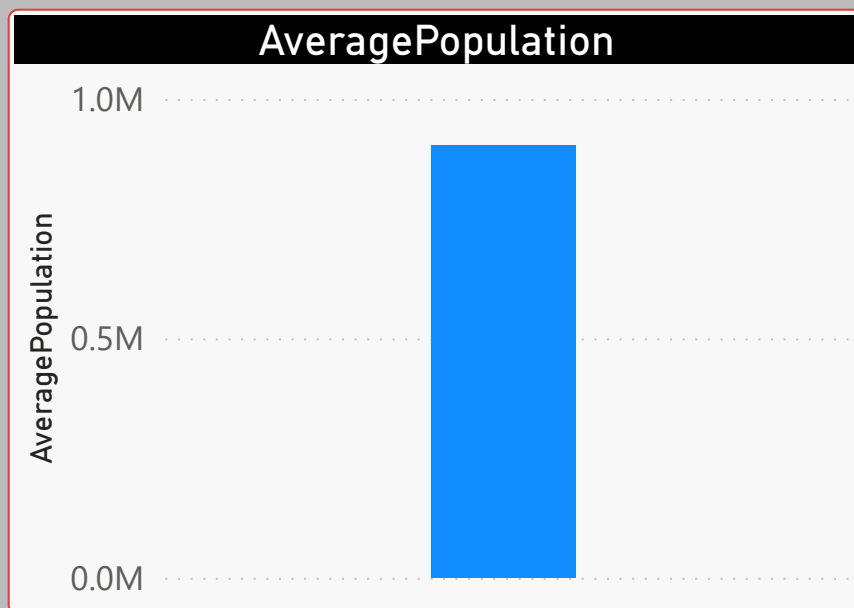
49.75%

FemalePopShare



564bn
FemalePopulation

569bn
MalePopulation



49.75%
FemalePopShare

Yearly Report View

Year



1950	1952	1954	1956	1958	1960	1962	1964	1966	1968	1970	1972	1974	1976	1978	1980
1951	1953	1955	1957	1959	1961	1963	1965	1967	1969	1971	1973	1975	1977	1979	1981



Yearly Report View

Year

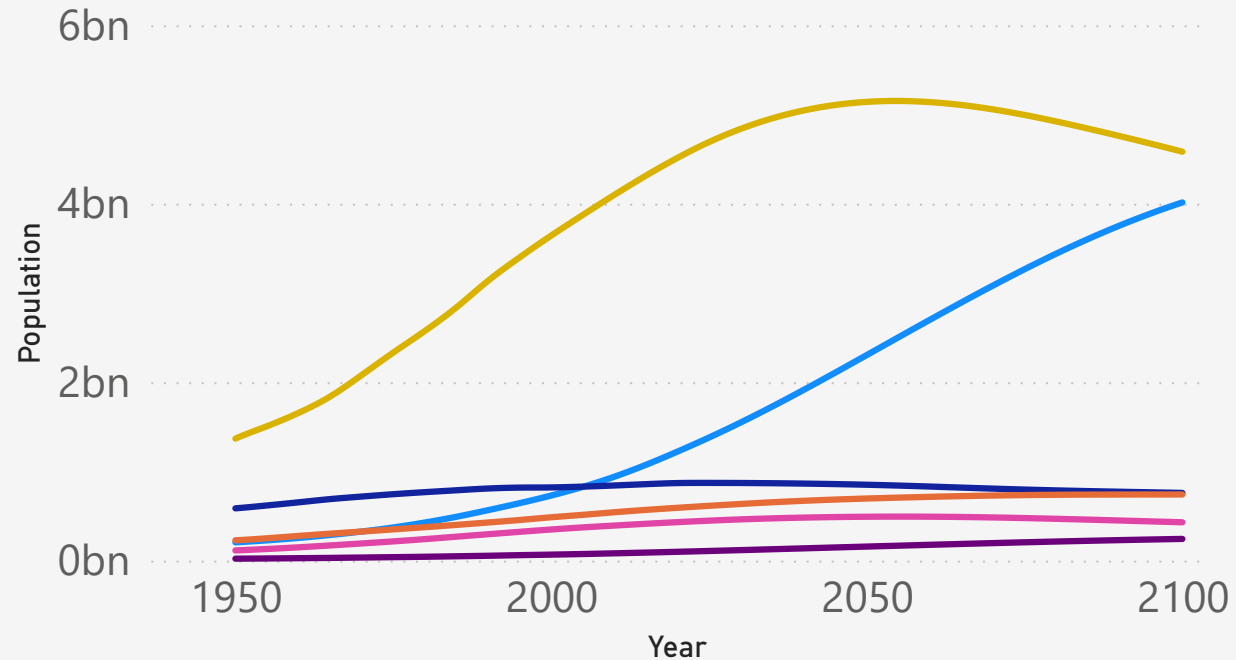
1950	1952	1954	1956	1958	1960	1962	1964	1966	1968	1970	1972	1974
1951	1953	1955	1957	1959	1961	1963	1965	1967	1969	1971	1973	1975

Age-Categ...

- ☐ Adult
- ☐ Baby
- ☐ Child
- ☐ Senior
- ☐ Teenager
- ☐ Young Ad...

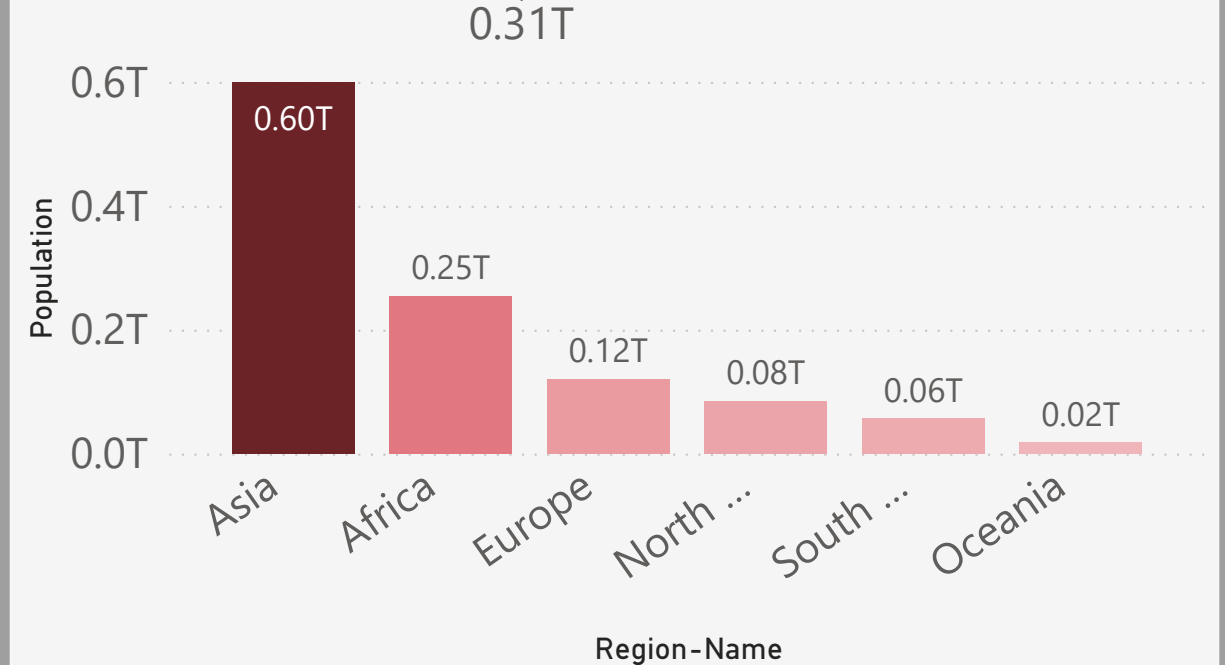
Population and FemalePopShare by Year and Region-Name

Region-Name — Africa — Asia — Europe — North ...



Population by Region-Name

Population 0.02T 0.31T 0.6T



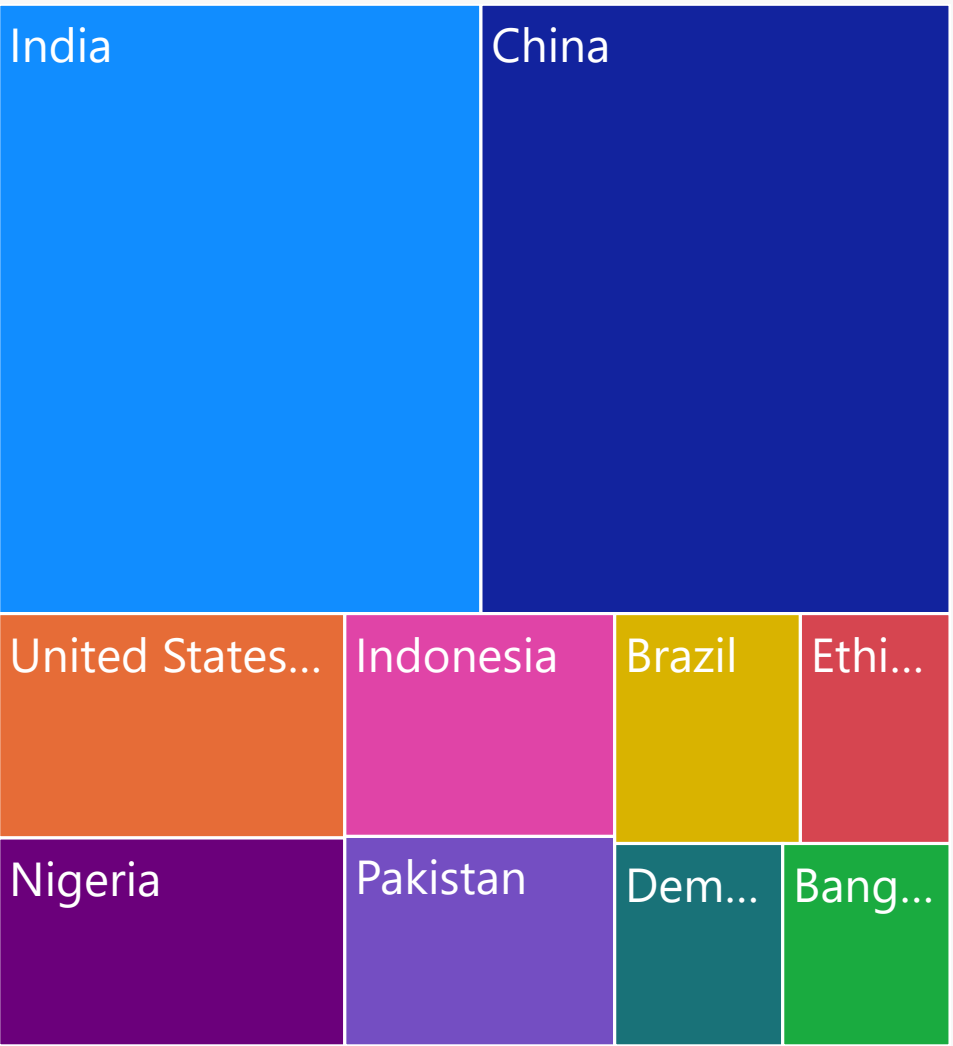
Yearly Report View

Select all	1950	1951	1952	1953	1954	1955	1956	1957	1958	1959	1960	1961	1962	1963	1964	1965	>
------------	------	------	------	------	------	------	------	------	------	------	------	------	------	------	------	------	---

Region-Name

- ☐ Africa
- ☐ Asia
- ☐ Europe
- ☐ North America
- ☐ Oceania
- ☐ South America

Population by Country



Age-Category

- ☐ Adult
- ☐ Baby
- ☐ Child
- ☐ Senior
- ☐ Teenager
- ☐ Young Adult

Region-Name	Age-Category	Population
Africa	Adult	75143325187
Africa	Baby	27874520736
Africa	Child	50527187848
Africa	Senior	19503218696
Africa	Teenager	44234985764
Africa	Young Adult	37700235068
Asia	Adult	207013345875
Asia	Baby	45838239657
Asia	Child	89027058294
Asia	Senior	89611341333
Asia	Teenager	85784395897
Asia	Young Adult	81666600089
Europe	Adult	43694526208
Europe	Baby	7220765774
Europe	Child	14657101287
Europe	Senior	24048192878
Europe	Teenager	15052850679
Europe	Young Adult	15319503937
North America	Adult	29503751466
Total		1133262888186

Martinique

54.73% 2045
FemalePopShare Year

China, Hong Kong SAR

54.68% 2045
FemalePopShare Year

Guadeloupe

54.07% 2045
FemalePopShare Year

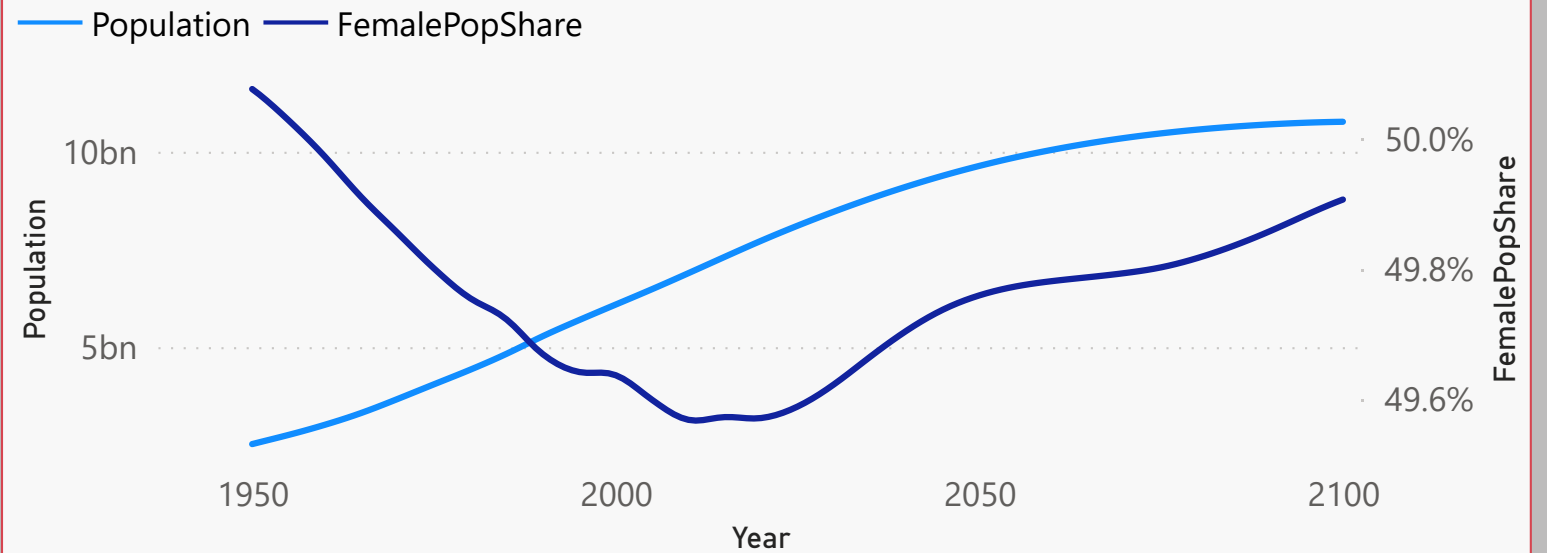
Ukraine

53.33% 2045
FemalePopShare Year

Lithuania

53.30% 2045
FemalePopShare Year

Population and FemalePopShare by Year



Population, FemalePopShare and First Gender by Year

