

Oasis SpaceBar User Manual

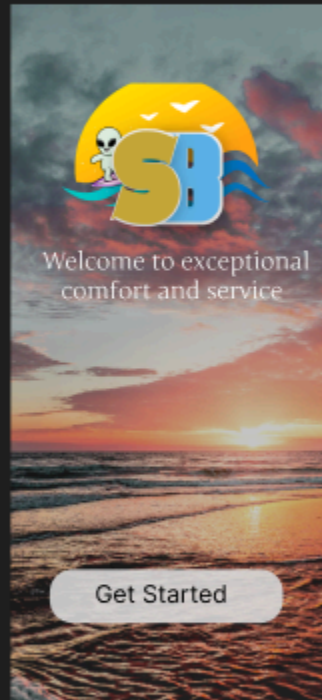
Welcome to the Oasis Spacebar mobile application! This user manual will guide you through the features and functionality of the app, helping you to make the most of your luxury resort booking experience.

Splash Screen

SPLASH SCREEN



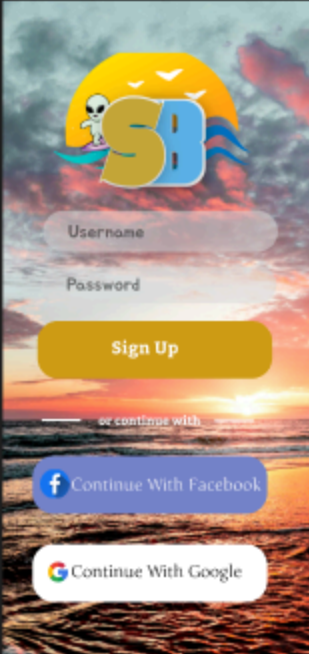
START



Upon opening the app, you're greeted with a splash screen that smoothly transitions to the "Get Started" page. Here, you're prompted to click the "Get Started" button to proceed, leading you to the sign-up page.

SIGN UP PAGE

Sign up





Username

Password

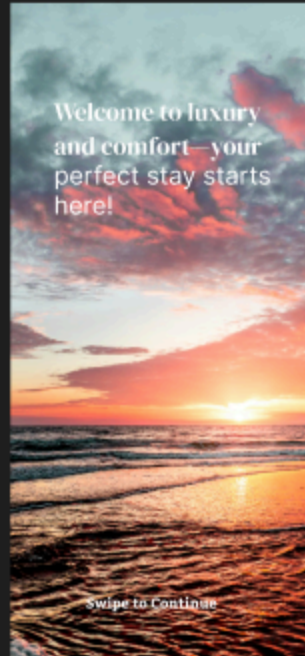
Sign Up

or continue with

 Continue With Facebook

 Continue With Google

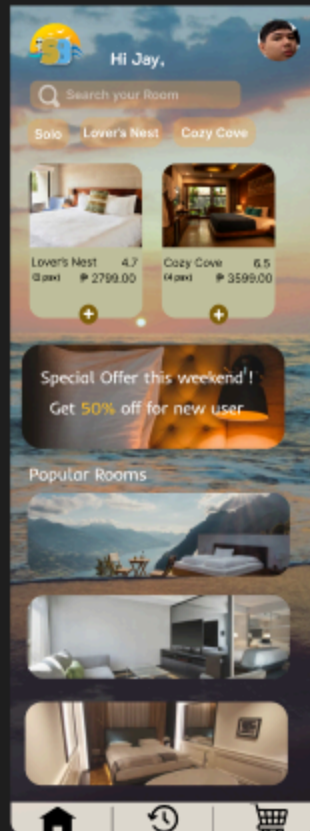
HOME



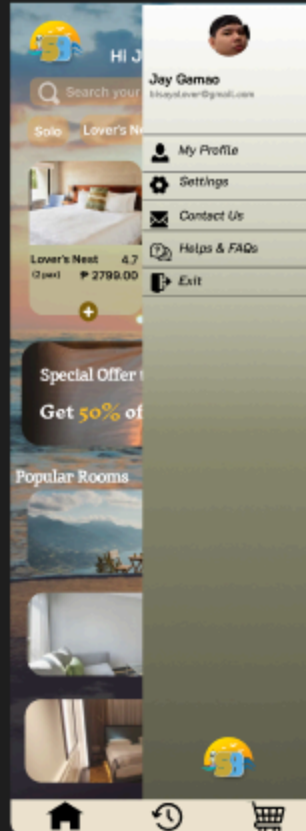
After initiating the sign-up process, you have the option to register using a username and password, or you can continue with your personal accounts via Google or Facebook. Once you complete the sign-up, it will welcome you and prompt the user to swipe to continue and you will be directed to the home page.

HOME

HOME



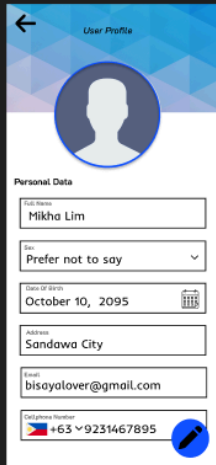
Sidebar Home



By clicking the profile icon in the header of the home page, a sidebar will appear, containing options such as My Profile, Settings, Contact Us, Help and FAQs, and Exit App.

SIDEBAR

Profile



User Profile

Personal Data

Full Name
Mikha Lim

Sex
Prefer not to say

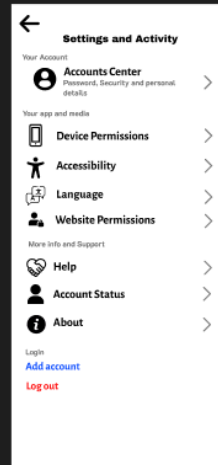
Date Of Birth
October 10, 2095

Address
Sandawa City

Email
bisayalover@gmail.com

Cellphone Number
+63 9231467895

settings



Settings and Activity

Your Account

Accounts Center
Password, Security and personal details

Your app and media

Device Permissions

Accessibility

Language

Website Permissions

More Info and Support

Help

Account Status

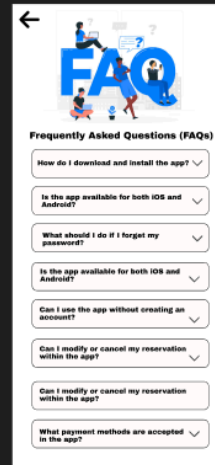
About

Login

Add account

Log out

FAQs



Frequently Asked Questions (FAQs)

How do I download and install the app?

Is the app available for both iOS and Android?

What should I do if I forgot my password?

Is the app available for both iOS and Android?

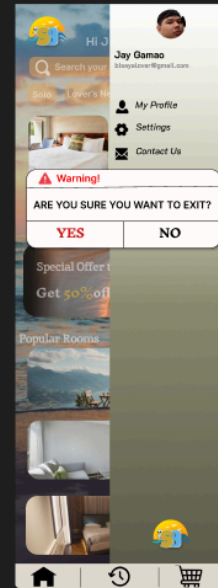
Can I use the app without creating an account?

Can I modify or cancel my reservation within the app?

Can I modify or cancel my reservation within the app?

What payment methods are accepted in the app?

Sidebar Home exit



Hi J

Jay Damao
damao.jay@gmail.com

Search your

My Profile

Settings

Contact Us

Warning!

ARE YOU SURE YOU WANT TO EXIT?

YES NO

Special Offer

Get 50% off

Popular Rooms

Home

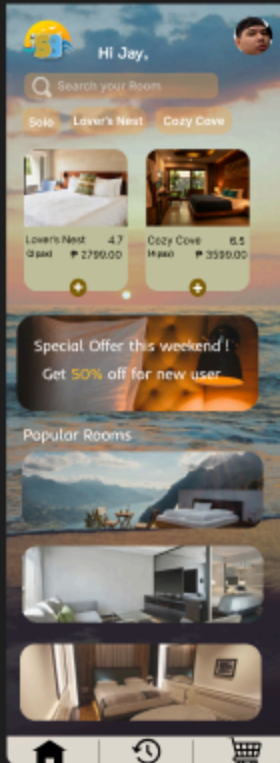
History

Shopping Cart

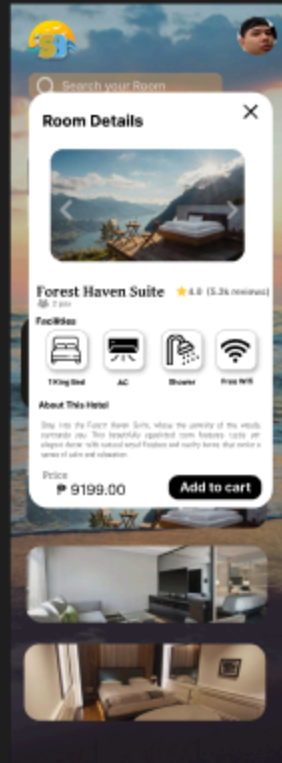
By clicking the options in the sidebar, you can view the user's profile, adjust app settings, access frequently asked questions, and exit the app.

ROOM DETAILS

HOME




room details




By clicking the "+" button or the room images on the home page, a room details box will pop up, allowing you to add the desired room to your cart.


CART

CART

 **Cart**




Lover's Nest
(2 pax)
★ 4.7 ₱ 4500.00



Cozy Cove
(2 pax)
★ 7.5 ₱ 9899.00

[Add more rooms](#)

Popular Rooms
Other customers also booked this



Total


₱ 14399.00

[Review and proceed payment](#)


By clicking the cart icon in the footer, you will be taken to the Cart page, where you can view the rooms you added to your cart and check the total price. By clicking the "Review and Proceed to Payment" button, you will be directed to the payment page.


PAYMENT


PAYMENT




Payment

 Debit card ☐

 Gcash ☐


 Paypal ☐

 Bank Transfer ☐


Total Payment P 14399.00


[Confirm Booking](#)

confirm payment



Payment

 Debit card ☐

 Gcash ☒

Gcash account number: 0912306134163


Gcash account name: Jay S. Png B3


Your Bank account number:

Your Bank account name:

Recipient's email address:

Ref:


 Paypal ☐

 Bank Transfer ☐

Total Payment P 14399.00

[Confirm Booking](#)

confirm



Payment Confirmed

Lorem ipsum dolor sit amet, consectetur adipiscing elit. Phasellus lectus odio vitae mollisquam vestibulum. Cras venenatis euismod malesuada.

Nulla facilisi. Fusce imperdiet, sapien non gravida ultricies, metus urna tincidunt risus, et vulputate sapien ipsum et justo.

[Go back to shop](#)

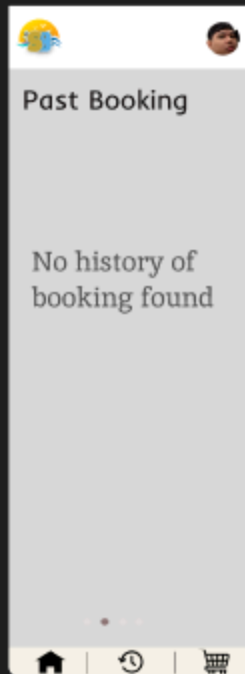
[View receipt](#)

receipt

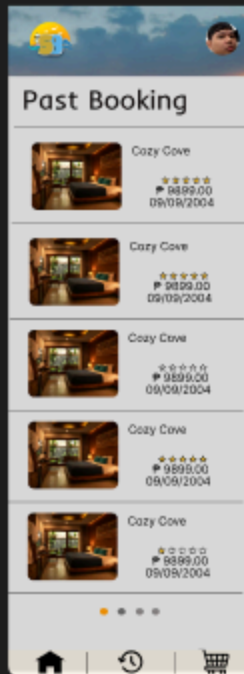
RECEIPT

HISTORY

post booking



post not empty



post not empty



By clicking the history icon in the footer you will be navigated to Past Booking page,
Where you can check your past bookings

Frequently Asked Questions (FAQ)

How do I reset my password?

- Tap "Forgot Password" on the login screen and follow the instructions to reset your password via email.

Can I book multiple rooms at once?

- Yes, during the booking process, you can select multiple rooms and add them to your reservation.

How do I contact customer support?

- Tap the "Help" icon in the menu to access contact information for customer support.

Troubleshooting

App Crashes or Freezes

- **Restart the App:** Close and reopen the app.
- **Update the App:** Ensure you are using the latest version.
- **Clear Cache:** Go to your device settings, find Oasis Spacebar, and clear the cache.

Booking Issues

- **Check Internet Connection:** Ensure you have a stable internet connection.
- **Contact Support:** If issues persist, contact customer support for assistance.

Thank you for choosing Oasis Spacebar! We hope you have a pleasant and seamless booking experience.