

Credit Card Customer Report

Revenue
55.32M

Transaction
Amount
45M

Income
576M

CSS
3.19

Q4

Q3

Q2

Q1

Week_Start_Date

All

M

F

30.22M

25.09M

Silver

Blue

Gold

Platin...

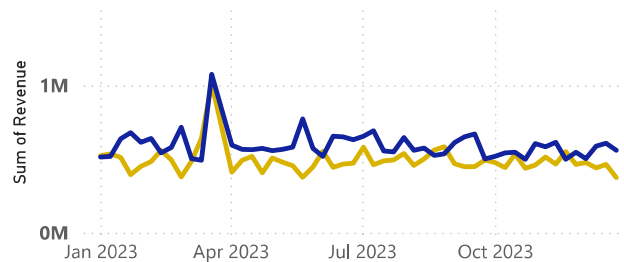
Swipe

Online

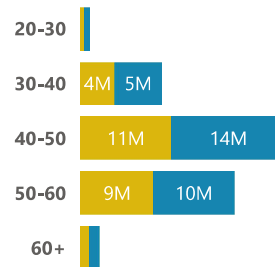
Chip

Revenue by Week

Gender ● F ● M

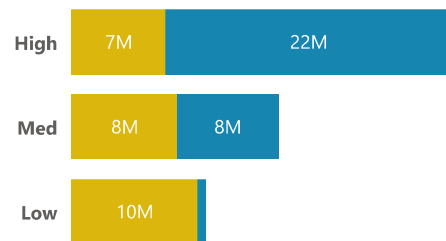


Revenue by age group

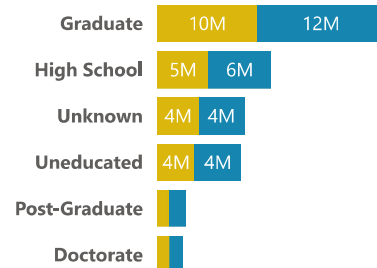


Education_Level	Sum of Revenue	Sum of Interest_Earned	Sum of Income
Doctorate	2,423,794.18	342,262.18	25066485
Graduate	22,303,584.51	3,146,139.51	232554596
High School	11,119,292.78	1,601,344.78	116063274
Post-Graduate	2,789,828.63	400,548.63	29226590
Total	55,315,410.23	7,843,382.23	575914439

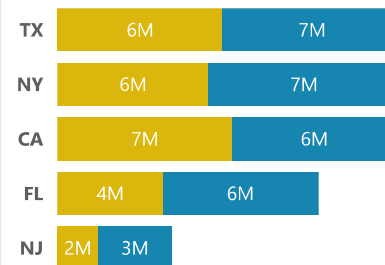
Revenue by income group



Revenue by education type



Top 5 state



Revenue by marital status

