



PERFORMANCE OVERVIEW



SUPPLIER QUALITY SCORE



Average Quality Score

3



COMPLIANCE



Compliance Met

91%



LEAD TIME



Average Transit time

18 days

Supplier Quality Score

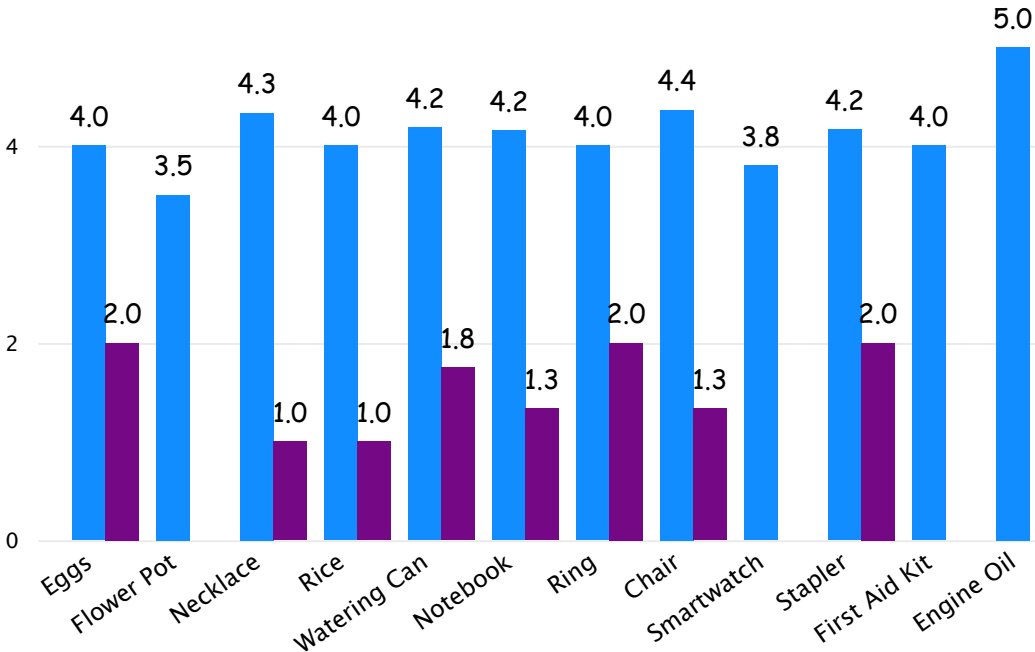
Average Quality Score

3

Top Performing Vendor

Butler, Russell and Hansen

Supplier Quality Score by Product name and Location Type



View Map

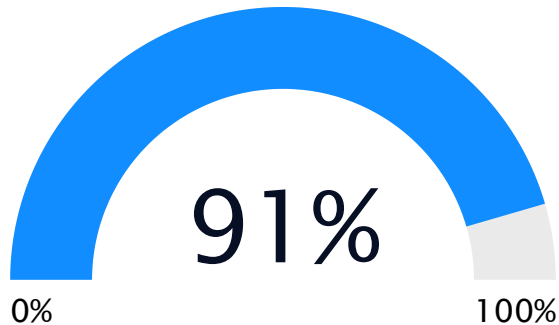
View chart

Top and Bottom Performers

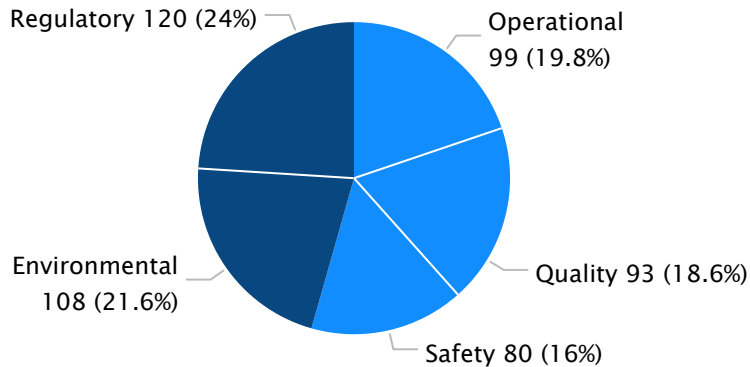
me	SupplierQualityScore	PerformanceCategory	Compliance Rate
aker and Rodriguez	2.33	Bottom Performer	100%
terson	3.80	Top Performer	100%
port and Carter	2.50	Bottom Performer	100%
	3.17	Top Performer	100%
	2.33	Bottom Performer	100%
and Edwards	3.50	Top Performer	80%
	3.80	Top Performer	100%
and Lamb	3.00	Bottom Performer	100%
op and Knox	3.25	Top Performer	100%
man	3.00	Bottom Performer	75%
s	3.50	Top Performer	86%
es and Terry	2.67	Bottom Performer	100%
vis	3.33	Top Performer	100%
e and Mahoney	3.00	Bottom Performer	100%
	3.33	Top Performer	75%
	2.90	Bottom Performer	100%
	2.50	Bottom Performer	100%
s	3.50	Top Performer	100%
	2.00	Bottom Performer	100%
	3.33	Top Performer	100%
	2.50	Bottom Performer	86%
tson and Simmons	1.33	Bottom Performer	86%
d	3.00	Bottom Performer	100%
ons	2.50	Bottom Performer	83%
nd Roberts	1.00	Bottom Performer	80%
and Forbes	2.13	Bottom Performer	100%
ns	3.33	Top Performer	100%
d Salas	2.50	Bottom Performer	100%

Compliance Record

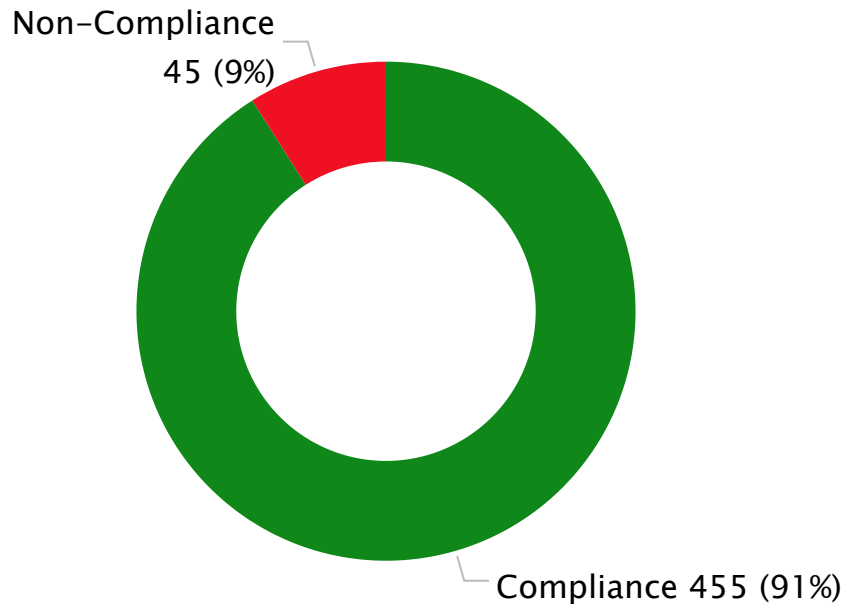
Compliance Record



Distribution of Compliance Metrics by Source and Type



Compliance Requirement Vs Compliance Status



Non-Compliance Met

VendorName	ComplianceStatus
Anderson Group	Non-Compliance
Avila-Walsh	Non-Compliance
Boyd, Johnson and Edwards	Non-Compliance
Chandler-Bowman	Non-Compliance
Clark and Sons	Non-Compliance
Davis Ltd	Non-Compliance
Garcia-Good	Non-Compliance
Golden, Robertson and Simmons	Non-Compliance
Graham and Sons	Non-Compliance
Grant, Davis and Roberts	Non-Compliance
Hanna-Hernandez	Non-Compliance
Harris-Kidd	Non-Compliance
Haynes-Bernard	Non-Compliance
Hensley and Sons	Non-Compliance
Herrera-Turner	Non-Compliance
Jones Inc	Non-Compliance
Lewis Group	Non-Compliance
Liu, Gill and Lopez	Non-Compliance
Marshall-Mckinney	Non-Compliance
May-Cooley	Non-Compliance
Moore-Garcia	Non-Compliance
Murphy-Johnson	Non-Compliance
Nelson, Patrick and Stanley	Non-Compliance
Nichols-Barry	Non-Compliance
Oneill, Zavala and Cameron	Non-Compliance

Lead Time

Average Lead Time

18 days

Minimum Lead time

7 days ▲

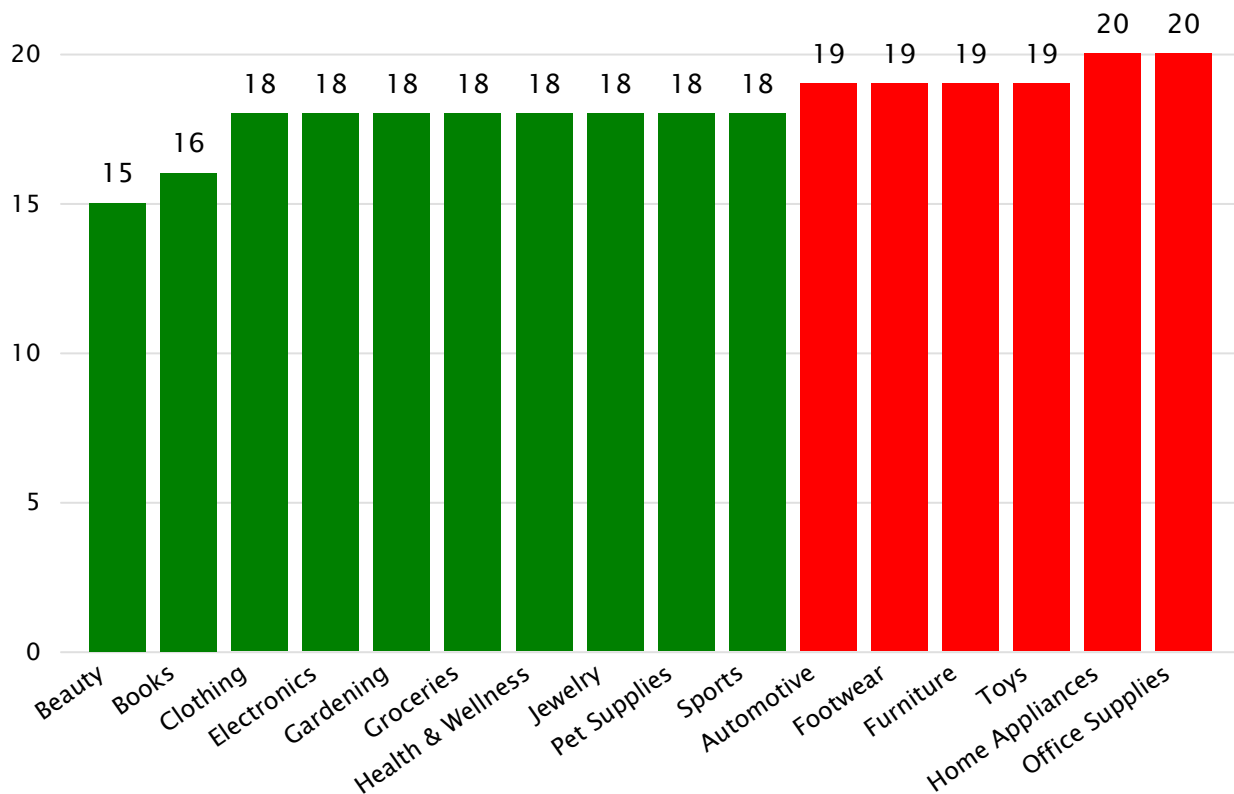
Maximum Lead time

30 days ▼

On-Time Delivery

29 days

Avg Lead Time by Product Category



Late Delivery Days Vs Early Delivery Days

