

HR ANALYTICS DASHBOARD

Human
Resources

Life Sciences

Marketing

Medical

Other

Technical
Degree

Total Employees

132

Active Employees

100

Ex-Employees

32

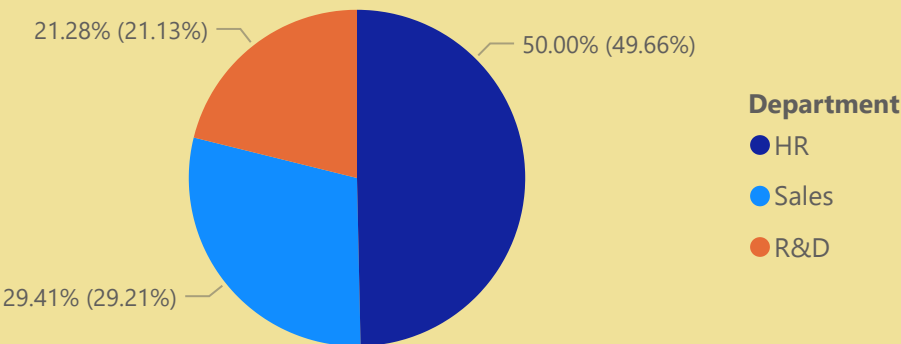
Attrition Rate

24.24%

Average Age

36

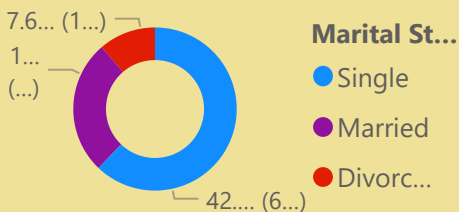
Attrition Rate by Department



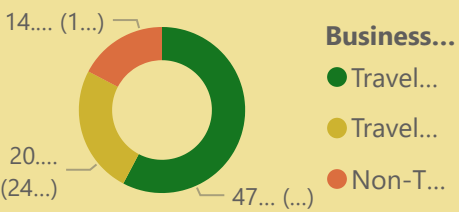
Job satisfaction Rate

| Job Role | 1 | 2 | 3 | 4 | Total |
|---------------------------|----|----|----|---|-------|
| Healthcare Representative | 1 | 2 | 7 | 4 | 14 |
| Human Resources | | | 3 | 1 | 4 |
| Laboratory Technician | 3 | 3 | 6 | 7 | 19 |
| Manager | 1 | 1 | 1 | 2 | 5 |
| Manufacturing Director | 2 | 3 | 2 | 7 | 14 |
| Research Director | 1 | 1 | 2 | 1 | 5 |
| Research Scientist | 12 | 10 | 10 | 7 | 39 |
| Sales Executive | 3 | 5 | 7 | 4 | 19 |
| Sales Representative | 3 | 3 | 5 | 2 | 13 |

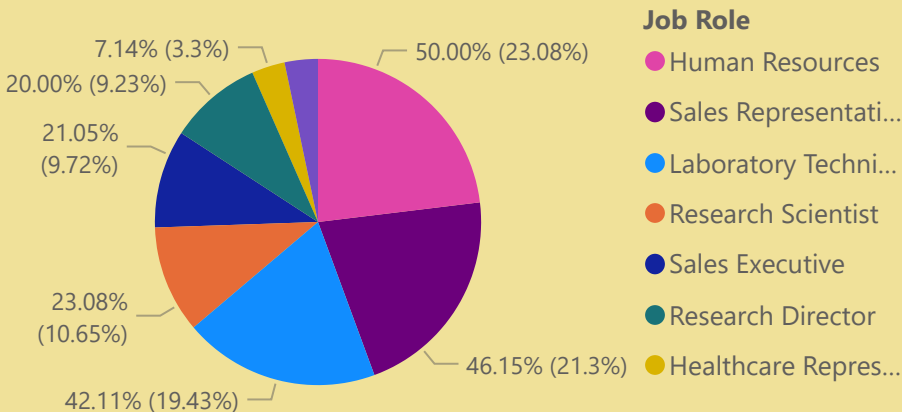
Attrition Rate by Marital Status



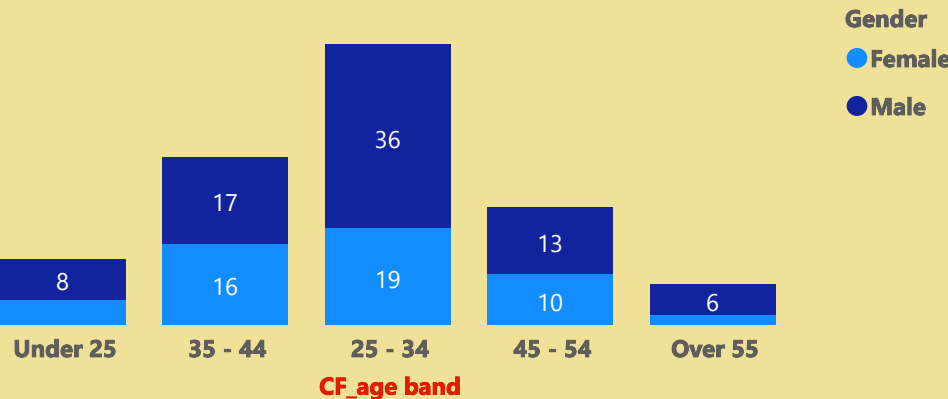
Attrition Rate by Business Travel



Attrition Rate by Job Role



Employee By Age



Attrition Rate by Over Time

