

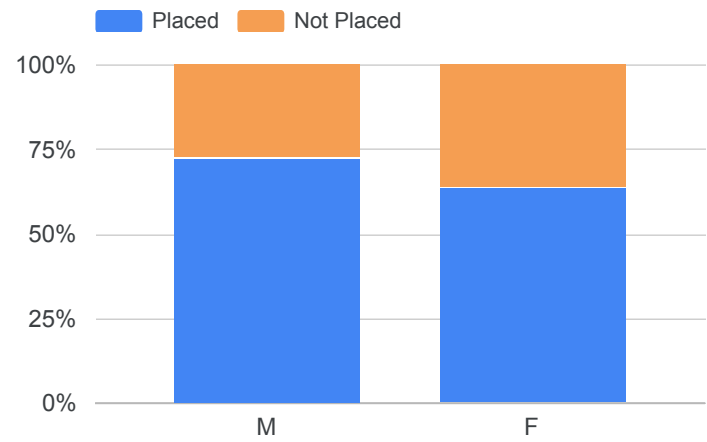
# Number of students placed

Placement Report Table

|    | status     | gender | Record Count |
|----|------------|--------|--------------|
| 1. | Placed     | M      | 100          |
| 2. | Placed     | F      | 48           |
| 3. | Not Placed | M      | 39           |
| 4. | Not Placed | F      | 28           |

1 - 4 / 4 < >

Record Count by gender and status

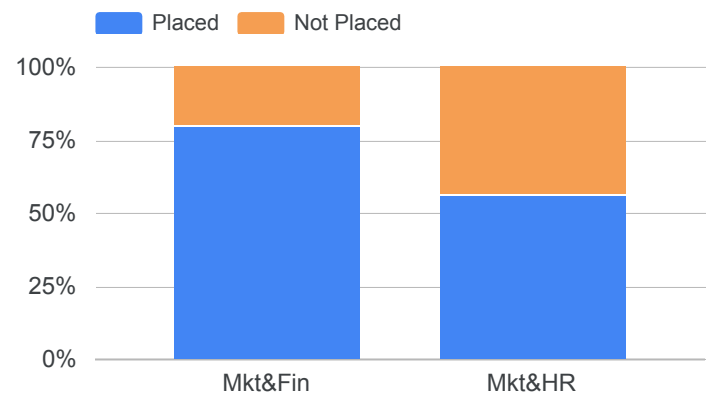


Placement Report Table

|    | specialis... | status     | Record Count ▾ |
|----|--------------|------------|----------------|
| 1. | Mkt&Fin      | Placed     | 95             |
| 2. | Mkt&HR       | Placed     | 53             |
| 3. | Mkt&HR       | Not Placed | 42             |
| 4. | Mkt&Fin      | Not Placed | 25             |

1 - 4 / 4 < >

Record Count by specialisation and status



# Salary

Placement Report Table

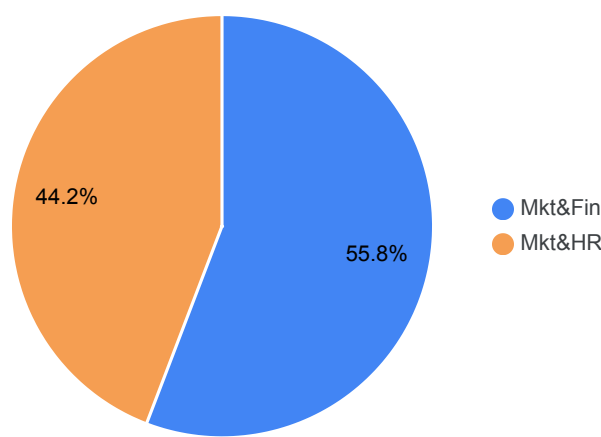
|    | specialis... | Record Count | salary ▾ |
|----|--------------|--------------|----------|
| 1. | Mkt&Fin      | 120          | ₹270,000 |
| 2. | Mkt&HR       | 95           | ₹255,000 |

1 - 2 / 2    <    >

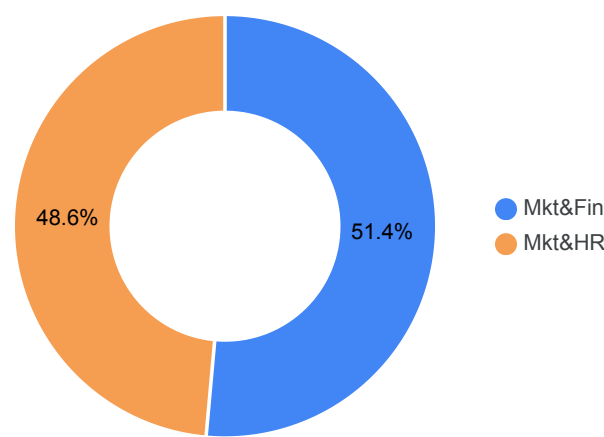
Placement Report Pivot table

| gender / salary |          |          |
|-----------------|----------|----------|
| specialisation  | M        | F        |
| Mkt&Fin         | ₹275,000 | ₹250,000 |
| Mkt&HR          | ₹265,000 | ₹250,000 |

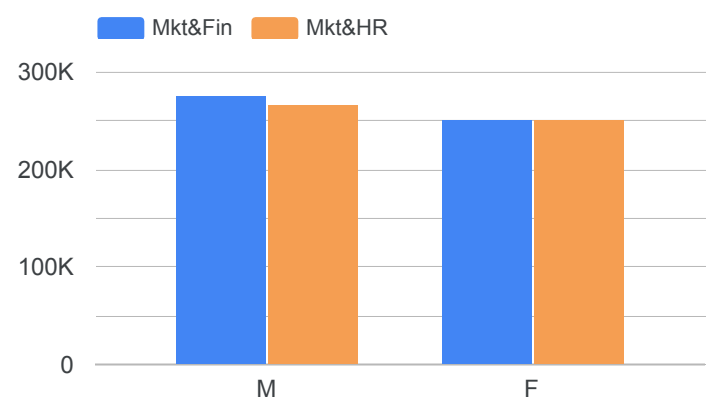
specialisation by Record Count



specialisation by salary



salary by gender and specialisation



# Academic Score

|    | specialisation | Academic Score | Med Salary ▾ | Min Salary | Max Salary |
|----|----------------|----------------|--------------|------------|------------|
| 1. | Mkt&Fin        | 268.25         | ₹270,000     | ₹200,000   | ₹940,000   |
| 2. | Mkt&HR         | 254.75         | ₹255,000     | ₹200,000   | ₹450,000   |

1 - 2 / 2 < >

