

HR HEADCOUNT ANALYSIS REPORT

HR Analytics

- Built an interactive dashboard to analyze workforce distribution by age, gender, job role, business unit, and geography
- Created KPI cards and insight summaries to support data-driven workforce understanding
- Enabled dynamic analysis using slicers and DAX measures

Tooltip

Total Employees
1000

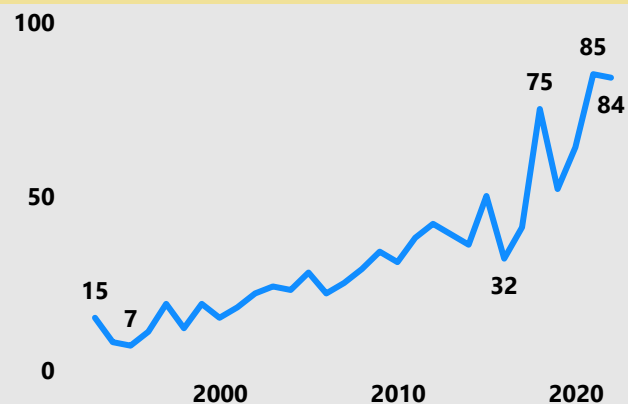
HR HEADCOUNT ANALYSIS REPORT

485

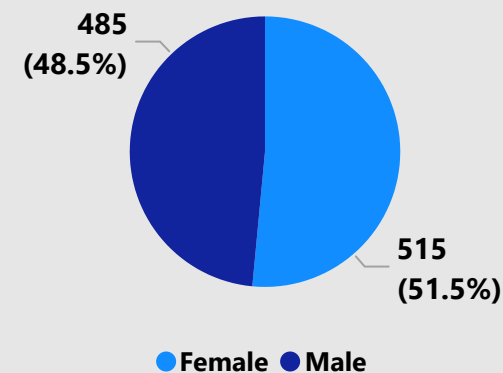
49% Male and Female 52%

515

Employee HC Trend



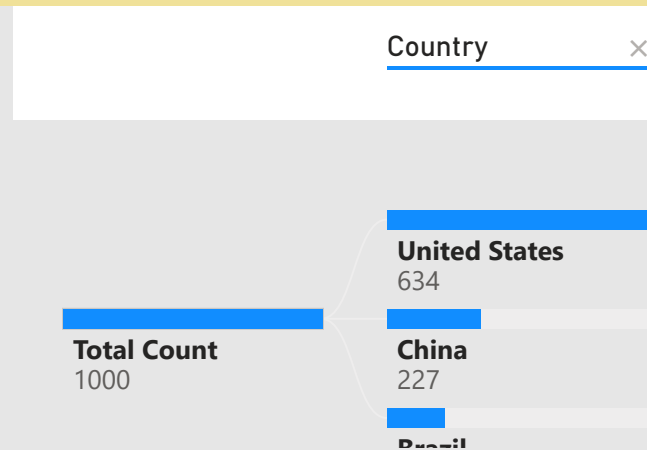
Employee HC based on Gender



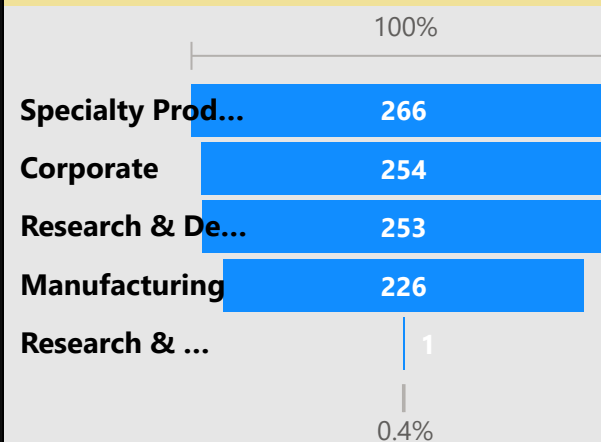
Employee HC by Age (Majority between 22-67 years)



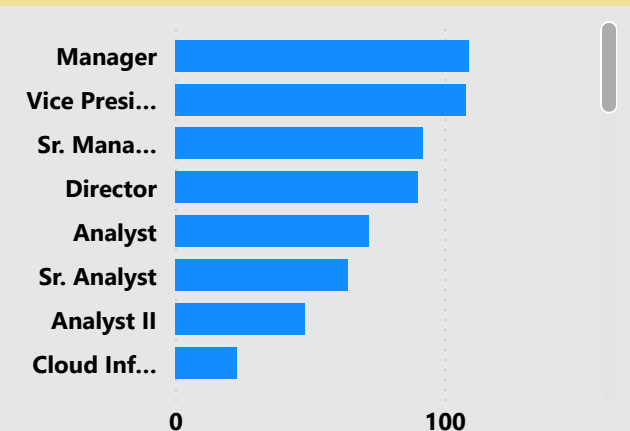
Employee HC by Country



Employee HC by BU



Employee HC by Job



Last Refresh
19-12-2025 21:45:43

Average
Employee Age
44.00

Countries
Covered
4