

SEPT MONTH QC VARIANCE DASHBOARD

Summary

Source Data

QC vs Delivered

Delivered vs Backlog

Datewise Analysis

Decomposition Tree & QA

Sum of Capacity of QC /...

379K

Sum of Delivered

367K

Sum of Backlog (Error)

89K

Count of Name of End...

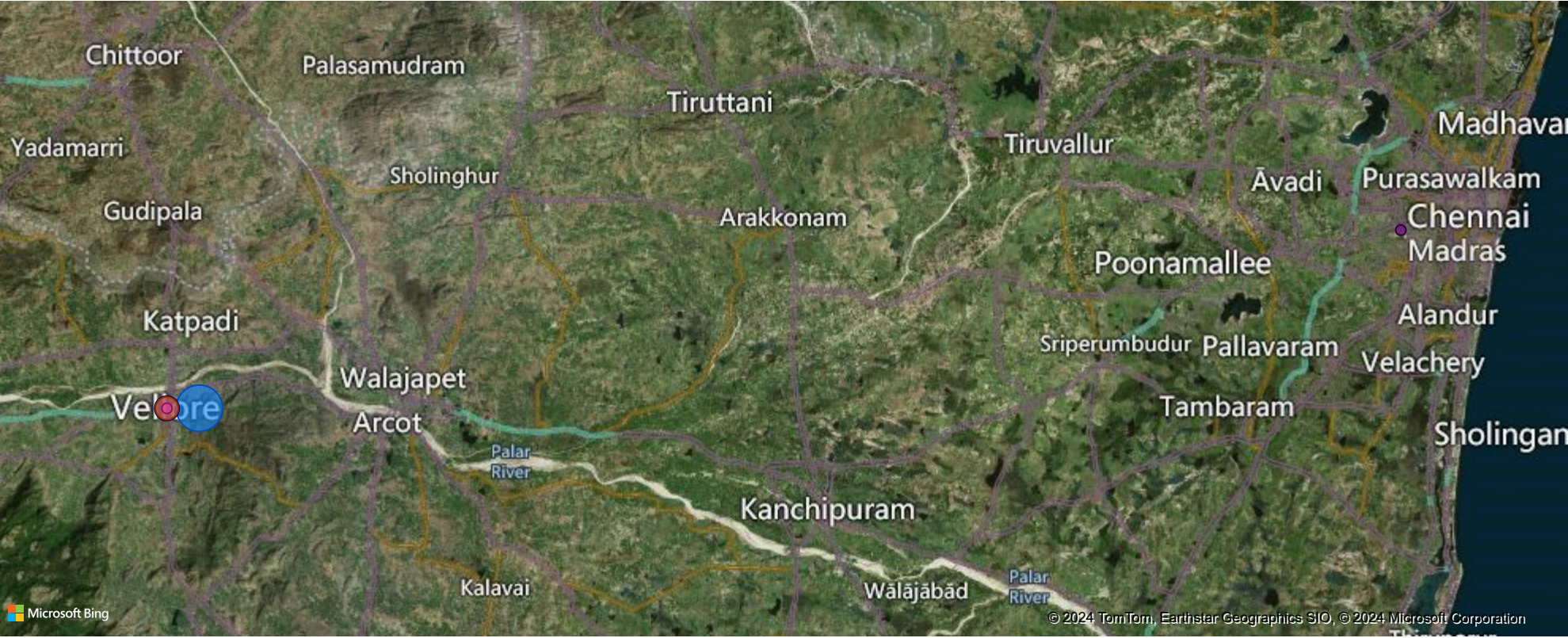
66

Name of End Customer

All

Count of Name of End Customer by Location and Location

Location ● Vellore ● Vellore \ Nellai ● Velloer \ Nellai ● Vellore \ Nellai \ Chennai ● Vellore\Nellai



Name of the process

Broadcast

Financial documents - Exceptions

Scan Only

Broadcast Exceptions

Imageserv

Shipping

Digital & Print

Media Invoice

Shipping Exceptions

Digital & Print Exceptions

Property Management

Utility

Digital Invoice

Purchase Order

Financial documents

Real Estate

Date

01-09-2022

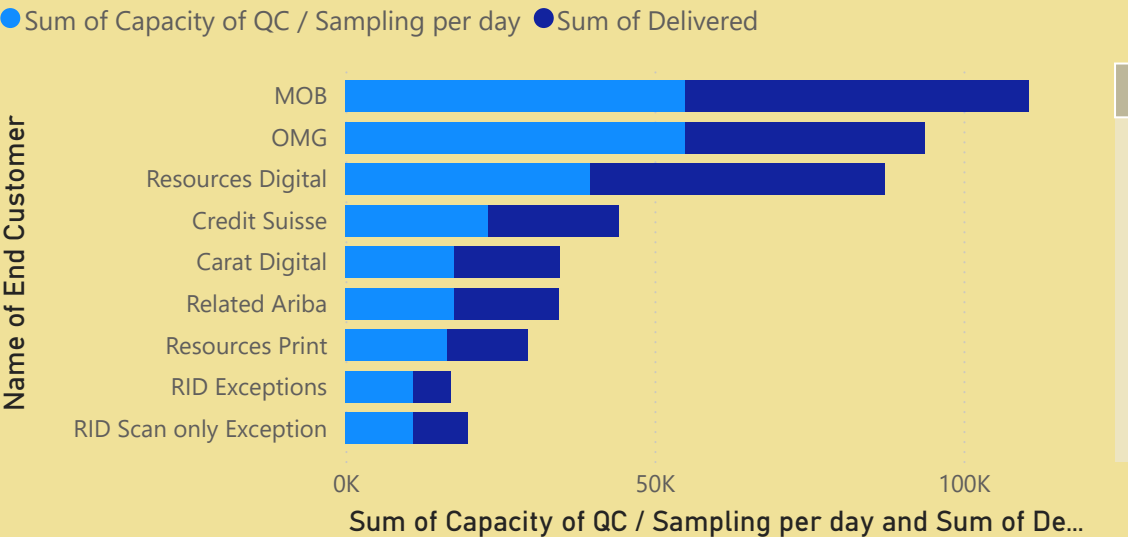
30-09-2022

DATA ANALYSIS

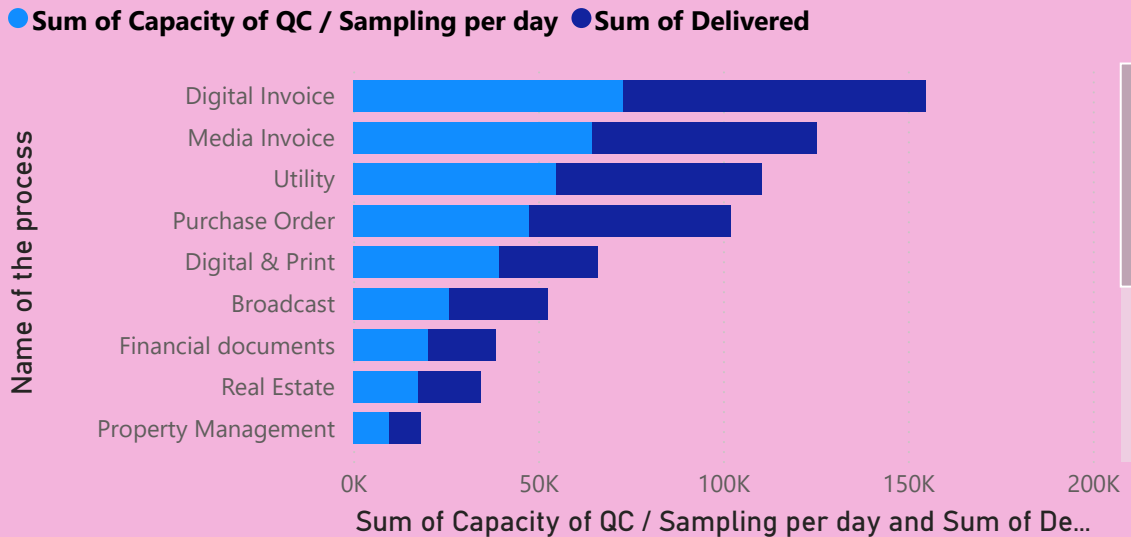
S.NO ▲	Name of End Customer	Manager @ Springbord	Managers Mail_id	Total QC	Total Delivered	Total Backlog	Delivered %	Achieved_status
1	OMG	Prithivi	Prithivigmail.com	1800	723	47	40.17%	Not Achieved
2	OMG	Prithivi	Prithivigmail.com	200	241	63	120.50%	Great Achieved
3	OMG	Prithivi	Prithivigmail.com	300	370	33	123.33%	Great Achieved
4	OMG	Prithivi	Prithivigmail.com	100	155	38	155.00%	Great Achieved
5	OMG	Prithivi	Prithivigmail.com	100	33	79	33.00%	Not Achieved
6	Credit Suisse	Prithivi	Prithivigmail.com	850	501	29	58.94%	Not Achieved
7	Credit Suisse	Prithivi	Prithivigmail.com	200	141	57	70.50%	Not Achieved
8	MOB	Siva	Sivagmail.com	2500	2006	71	80.24%	Target Achieved
9	Westwood	Siva	Sivagmail.com	200	129	58	64.50%	Not Achieved
10	Westwood	Siva	Sivagmail.com	30	74	48	246.67%	Great Achieved
11	Greenthal	Siva	Sivagmail.com	350	374	33	106.86%	Great Achieved
12	TKR	Siva	Sivagmail.com	50	2	49	4.00%	Not Achieved
13	Goldmont	Siva	Sivagmail.com	50	74	64	148.00%	Great Achieved
14	Resources	Manoj	Manojgmail.com	350	271	30	77.43%	Not Achieved
15	Resources Exceptions	Manoj	Manojgmail.com	50	50	75	100.00%	Target Achieved
16	Assembly	Manoj	Manojgmail.com	45	5	56	11.11%	Not Achieved
17	Crossmedia	Manoj	Manojgmail.com	20	39	52	195.00%	Great Achieved
18	Horizon	Manoj	Manojgmail.com	100	114	43	114.00%	Great Achieved
19	Horizon Exceptions	Manoj	Manojgmail.com	100	60	49	60.00%	Not Achieved
20	HLK Media	Manoj	Manojgmail.com	50	7	50	14.00%	Not Achieved
21	Canvas	Manoj	Manojgmail.com	10	1	76	10.00%	Not Achieved
22	Evergreen	Manoj	Manojgmail.com	50	27	34	54.00%	Not Achieved
23	Blackwood	Manoj	Manojgmail.com	30	17	36	56.67%	Not Achieved
24	Horizon	Manoj	Manojgmail.com	100	2	37	2.00%	Not Achieved
25	HLK Media	Manoj	Manojgmail.com	20	2	70	10.00%	Not Achieved
26	Evergreen	Manoj	Manojgmail.com	100	12	51	12.00%	Not Achieved
27	Resources	Manoj	Manojgmail.com	100	76	40	76.00%	Not Achieved
28	Other Exception	Manoj	Manojgmail.com	50	190	41	380.00%	Great Achieved
29	Barclays Group	Manoj	Manojgmail.com	70	74	38	105.71%	Great Achieved
30	Related Ariba	Manoj	Manojgmail.com	800	656	56	82.00%	Target Achieved
31	Assembly Digital	Manoj	Manojgmail.com	200	90	26	45.00%	Not Achieved
32	Assembly Print	Manoj	Manojgmail.com	50	15	79	30.00%	Not Achieved
Total				378840	367494	89492	159952.25%	

QC vs DELIVERED

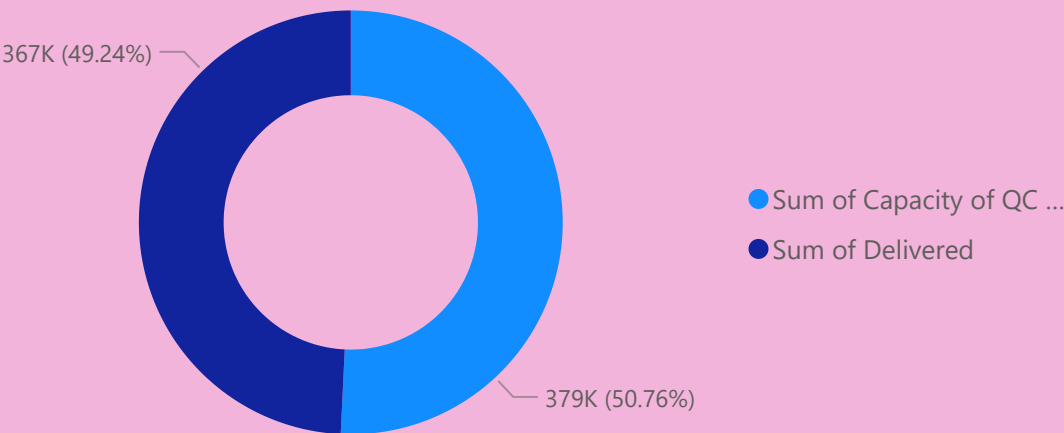
Sum of Capacity of QC / Sampling per day and Sum of Delivered by Name of End Customer



Sum of Capacity of QC / Sampling per day and Sum of Delivered by Name of the process



Sum of Capacity of QC / Sampling per day and Sum of Delivered



Akron - Purchase Order

6600	6151
Sum of Capacity of QC / Sampling per day	Sum of Delivered

Assembly - Broadcast

990	833
Sum of Capacity of QC / Sampling per day	Sum of Delivered

Assembly Digital - Media Invoice

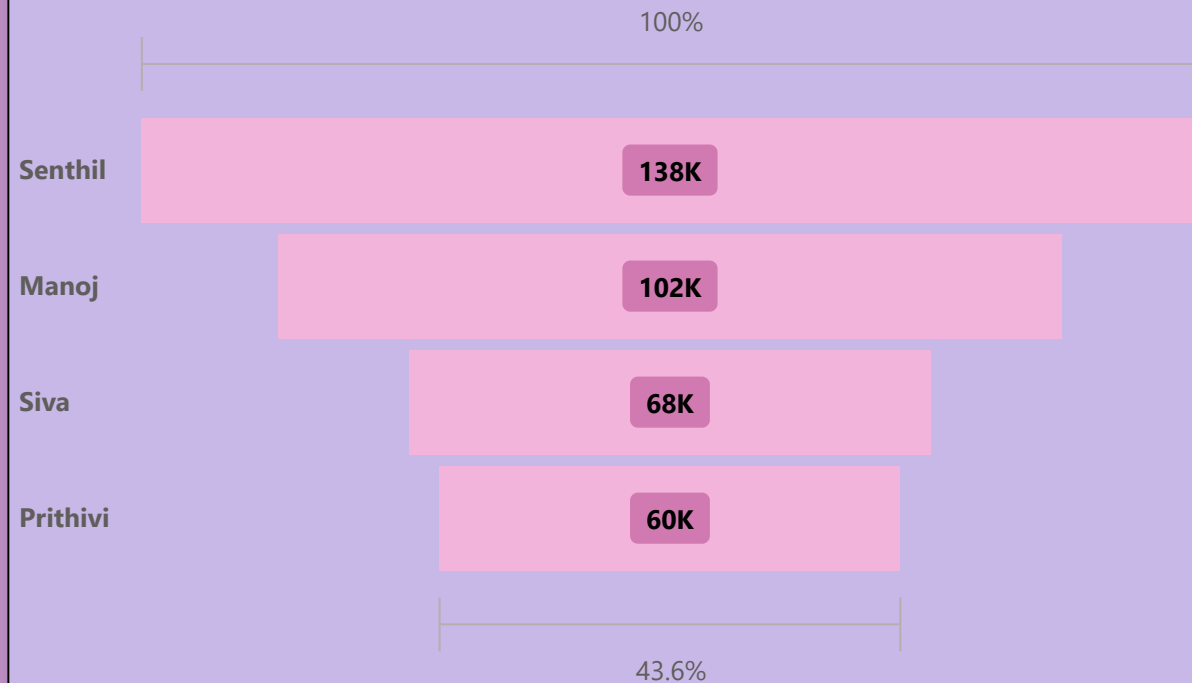
4400	5076
Sum of Capacity of QC / Sampling per day	Sum of Delivered

Assembly Print - Media Invoice

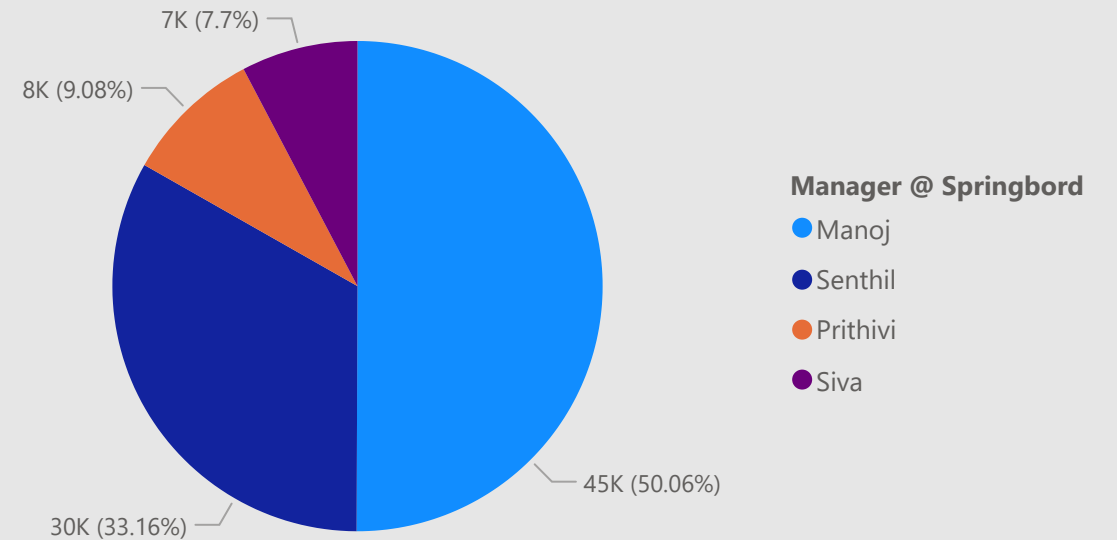
1100	364
Sum of Capacity of QC / Sampling per day	Sum of Delivered

DELIVERED vs BACKLOGS

Sum of Delivered by Manager @ Springbord



Sum of Backlog (Error) by Manager @ Springbord



Sum of Delivered and Sum of Backlog (Error)



Manoj

Senthil

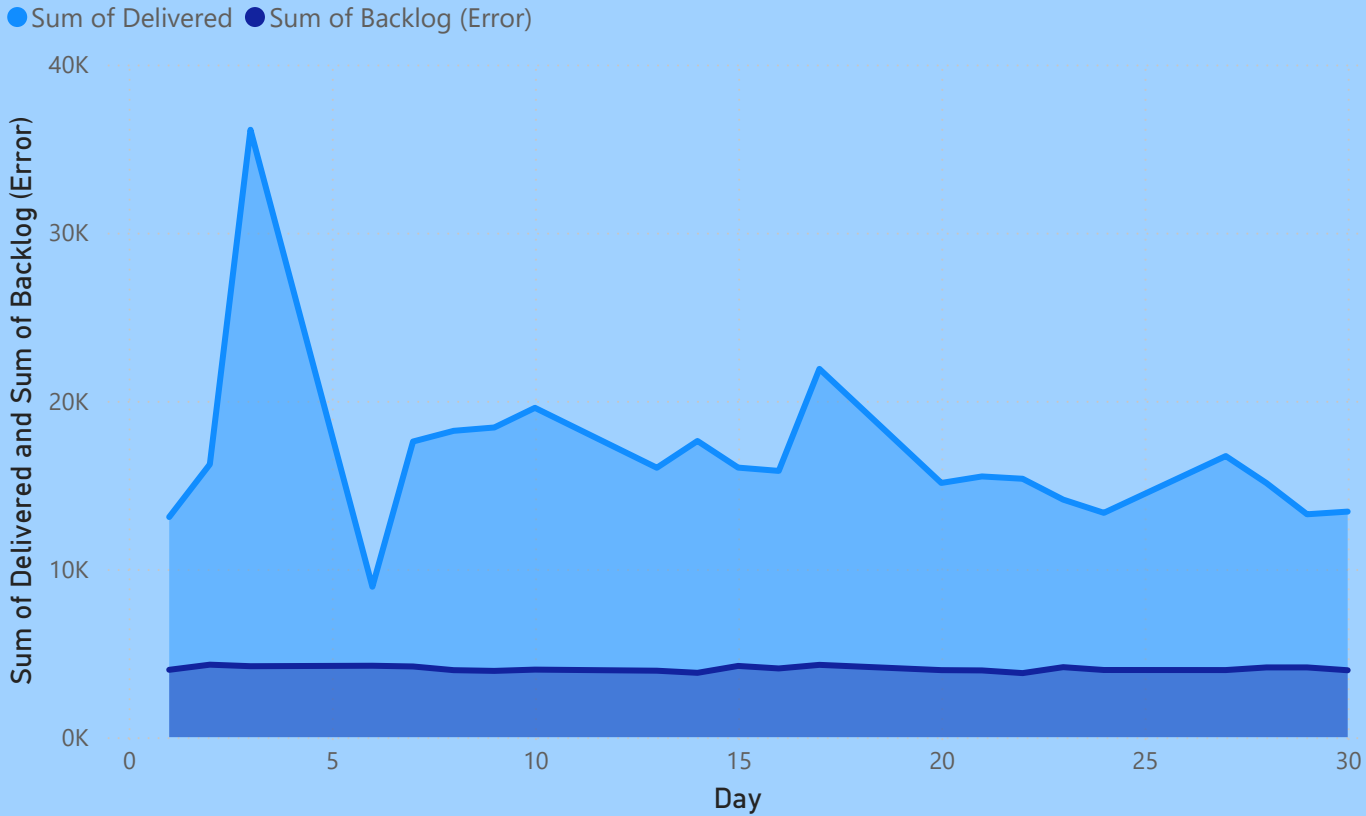
Siva

Prithivi

DATEWISE ANALYSIS

Year	Sum of Backlog (Error)	Sum of Delivered
2022	89492	367494
Qtr 3	89492	367494
September	89492	367494
1	4004	13089
2	4310	16225
3	4219	36118
6	4246	8944
7	4203	17579
8	3983	18215
9	3940	18414
10	4016	19583
13	3951	16020
14	3825	17612
15	4235	16028
16	4085	15832
Total	89492	367494

Sum of Delivered and Sum of Backlog (Error) by Day



DECOMPOSITION TREE & QA

