

Credit Card Financial Dashboard Using Power BI

1. Data Integration and Importation:

Extracted and imported transactional and customer data from a MySQL database into Power BI for comprehensive analysis.

2. Data Processing and DAX Implementation:

Utilized Data Analysis Expressions (DAX) to create additional columns such as Revenue, Age Group, Income Group, Current Year Revenue, Previous Year Revenue, and Projected Next Year Revenue, enhancing data readiness for visualization.

1. Advanced Data Visualization:

Designed and developed an interactive dashboard incorporating various visualizations, including graphs, donut charts, slicers, tree maps, bar charts, column charts, tables, shapes, cards, and line charts, to effectively communicate data insights.

2. Insight Generation and Reporting:

- Achieved a 28% year-over-year revenue increase.
- Generated a total revenue of \$57M.
- Recorded \$8M in interest income.
- Processed transactions totalling \$46M.
- Determined male customers contributed \$31M and female customers \$26M to total revenue.
- Blue and Silver credit cards accounted for 93% of all transactions.
- TX, NY, and CA contributed 68% to the total revenue.
- Maintained an overall delinquency rate of 6.06%.

1. Performance Monitoring and Trend Analysis:

Streamlined data processing and analysis to monitor key performance metrics and trends, ensuring accurate and actionable insights.

2. Stakeholder Engagement and Decision Support:

Shared actionable insights with stakeholders, facilitating data-driven decision-making processes to optimize business strategies and outcomes.

CREDIT CARD TRANSACTION REPORT

Qtr 2

Qtr 3

Qtr 1

Qtr 4

Week Start Date

All

Total Revenue

55.32M

Transaction
count

656K

Transaction
Amount

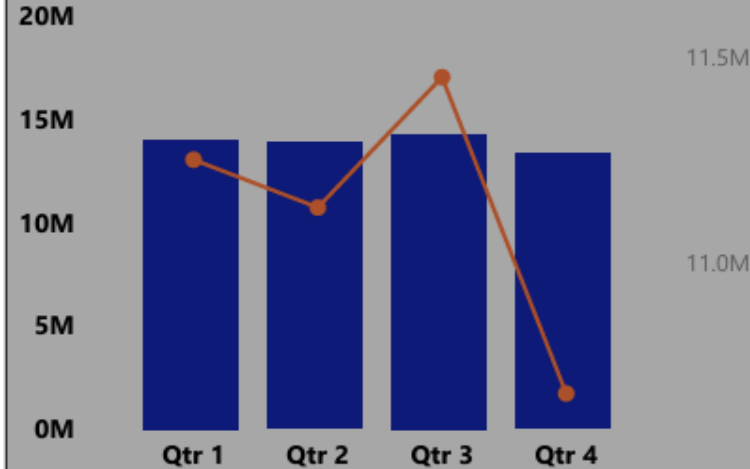
45M

Total Interest

7.84M

Qtr Revenue & Transaction Count

Sum of Renvenew Sum of Total_Trans_Amt



F

M

Med...

Low

High

Silver

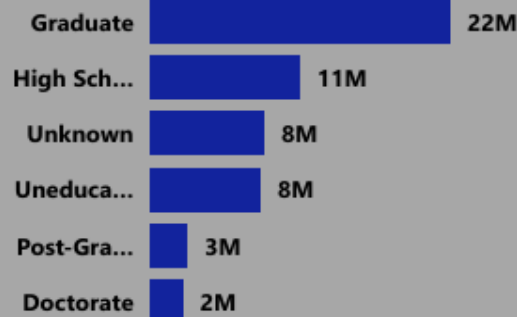
Gold

Blue

Platin...

Card_Category	Sum of Renvenew	Sum of Total_Trans_Amt	Sum of Interest_Earned
Blue	46139418	36957875	6495908
Silver	5586334	4586746	812083
Gold	2454073	2024078	373785
Platinum	1135608	953314	161629
Total	55315433	44522013	7843405

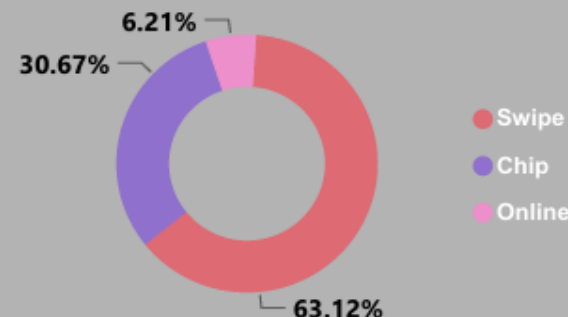
Renvenew By Education Level



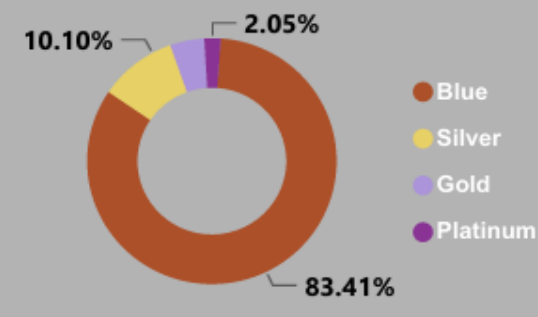
Renvenew by Customer_Job



Renvenew by Use Chip



Renvenew by Card_Category(%)



CREDIT CARD CUSTOMER REPORT

Total Revenue

55.32M

Total Interest

7.84M

Total Income

576M

Satification Score

3.19

Qtr 2

Qtr 3

Qtr 1

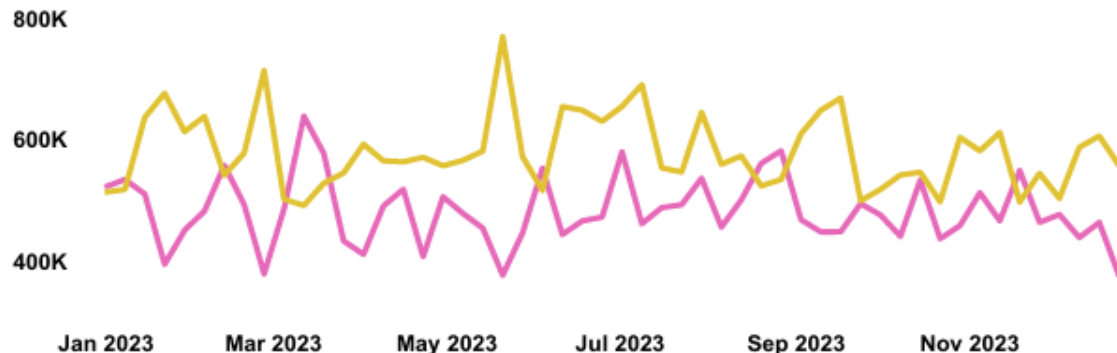
Qtr 4

Week Start Date

All

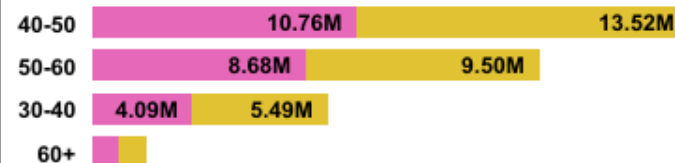
Renvenew VS Gender

Gender F M



Renvenew by AgeGroup and Gender

Gender F M



Med...

Low

High

Silver

Gold

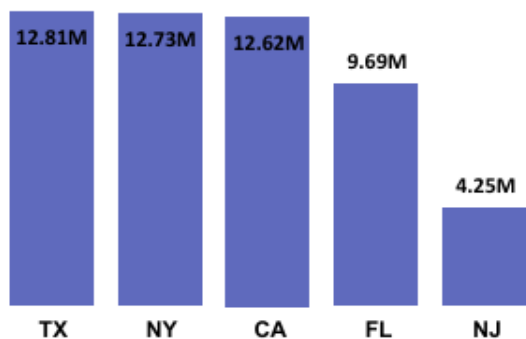
Blue

Platin...

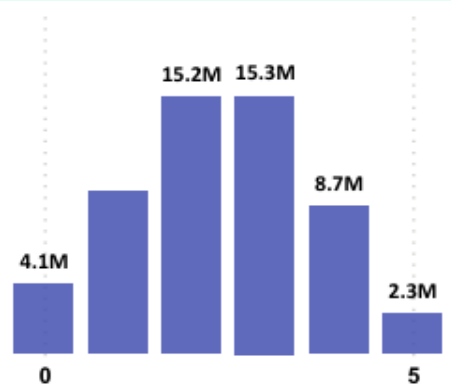
Customer_Job Sum of Renvenew Sum of Interest_Earned Sum of Income

White-collar	10114670	1441088	103930055
Selfemployed	8261747	1119731	75313288
Retirees	4535185	630360	48675030
Govt	8111713	1160028	88773989
Businessman	17387832	2539390	186959919
Blue-collar	6904286	952808	72262158
Total	55315433	7843405	575914439

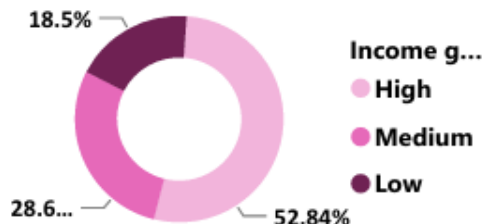
Renvenew By State



Renvenew by Dependent_Count



Renvenew by Income group



Renvenew by Marital_Status

