

FILTER PANEL LIST

Outlet Size
All

Item Type
All

Outlet Location T...
All

Apply all slicers

Clear all slicers

Developed By
Jay Prakash R

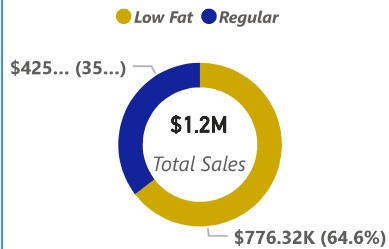
\$1.20M
TOTAL SALES

\$141
AVG SALES

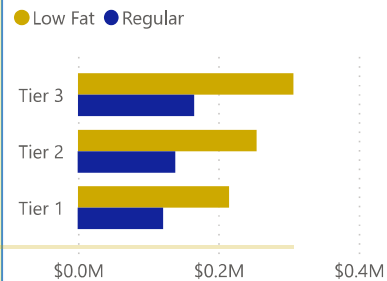
8523
NO OF ITEMS

3.92
AVG RATINGS

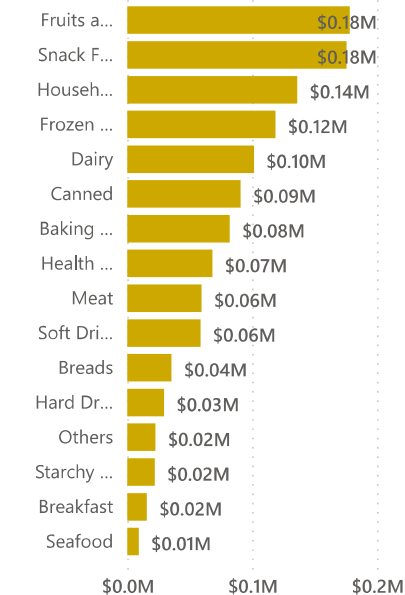
FAT CONTENT



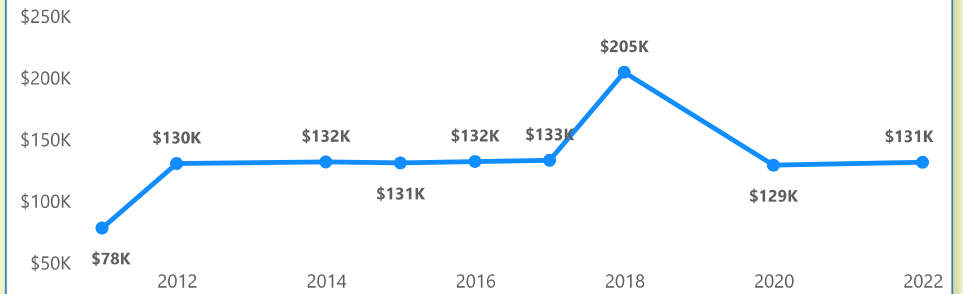
FAT BY OUTLET



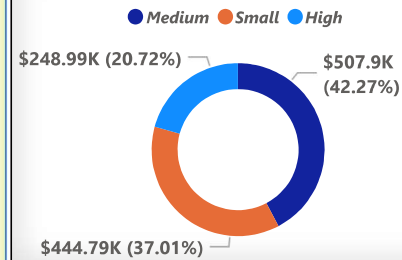
ITEM TYPE



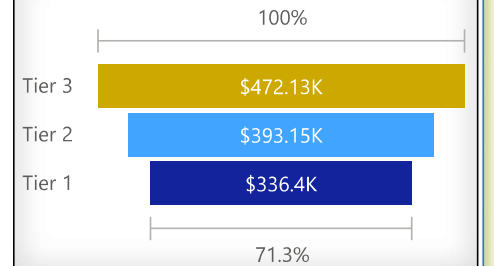
OUTLET ESTABLISHMENT



OUTLET SIZE



OUTLET LOCATION



OUTLET TYPE

Outlet Type	Total Sales	Avg Sales	No Of Items	Avg Rating	Item Visibility
Grocery Store	\$1,51,939.149	\$140	1083	3.93	0.10
Supermarket Type1	\$7,87,549.8928	\$141	5577	3.92	0.06
Supermarket Type2	\$1,31,477.7764	\$142	928	3.93	0.06
Supermarket Type3	\$1,30,714.6746	\$140	935	3.91	0.06