

Cucumber Report

25 Jun 2024, 17:54:43

Start : Jun 25, 5:50:08.773 pm

End : Jun 25, 5:54:41.676 pm

Duration : 4 m 32.903 s

Features

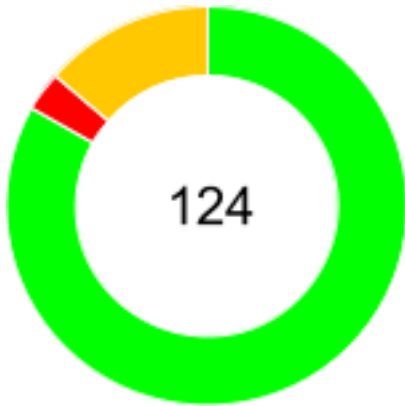
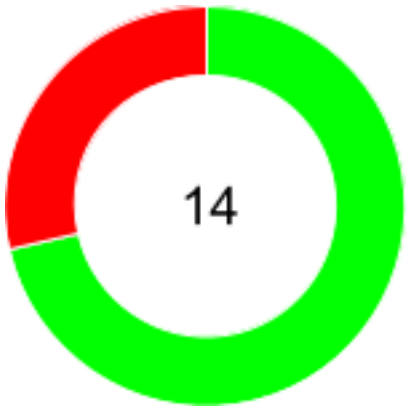
Scenarios

Steps

PASSED - 1
FAILED - 1
SKIPPED - 0

PASSED - 10
FAILED - 4
SKIPPED - 0


PASSED - 103
FAILED - 4
SKIPPED - 17



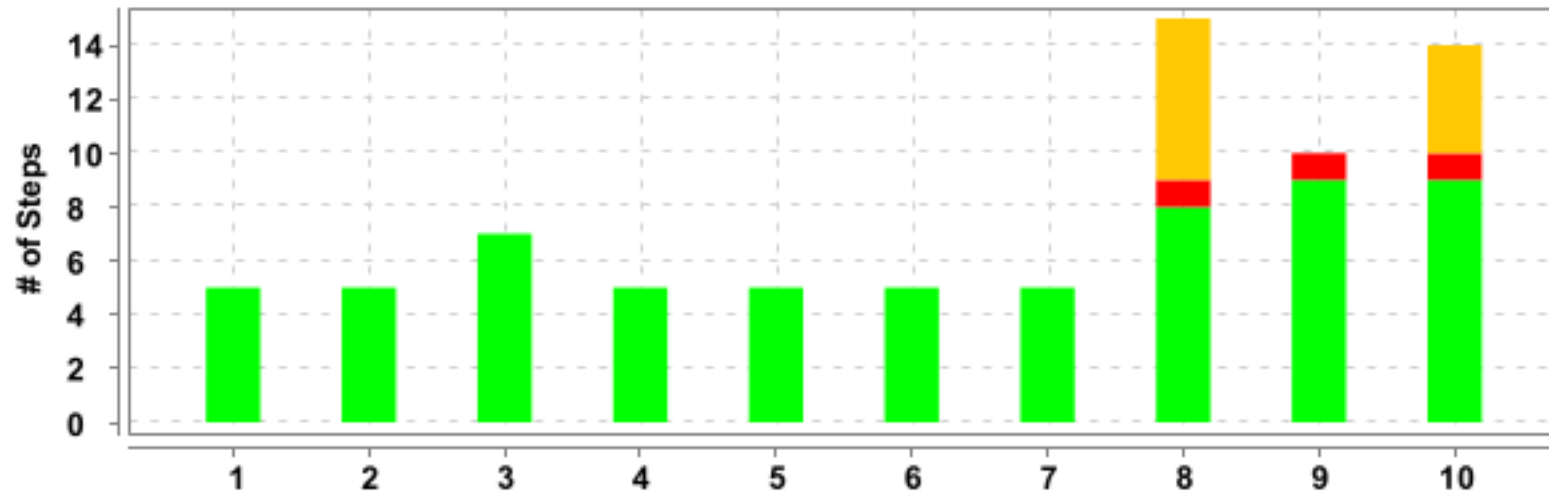
Feature		Scenario				Step			
Name	Duration	T	P	F	S	T	P	F	S
<u>Login Functions</u>	45.615 s	7	7	0	0	37	37	0	0
<u>User Test</u>	3 m 47.270 s	7	3	4	0	87	66	4	17

#	Feature Name	Scenario Name
1	<u>User Test</u>	<u>Admin should add user successfully</u>
2		<u>User created successfully and verify it</u>
3		<u>Admin should delete the user successfully</u>
4		<u>User should search and verify the message record found</u>

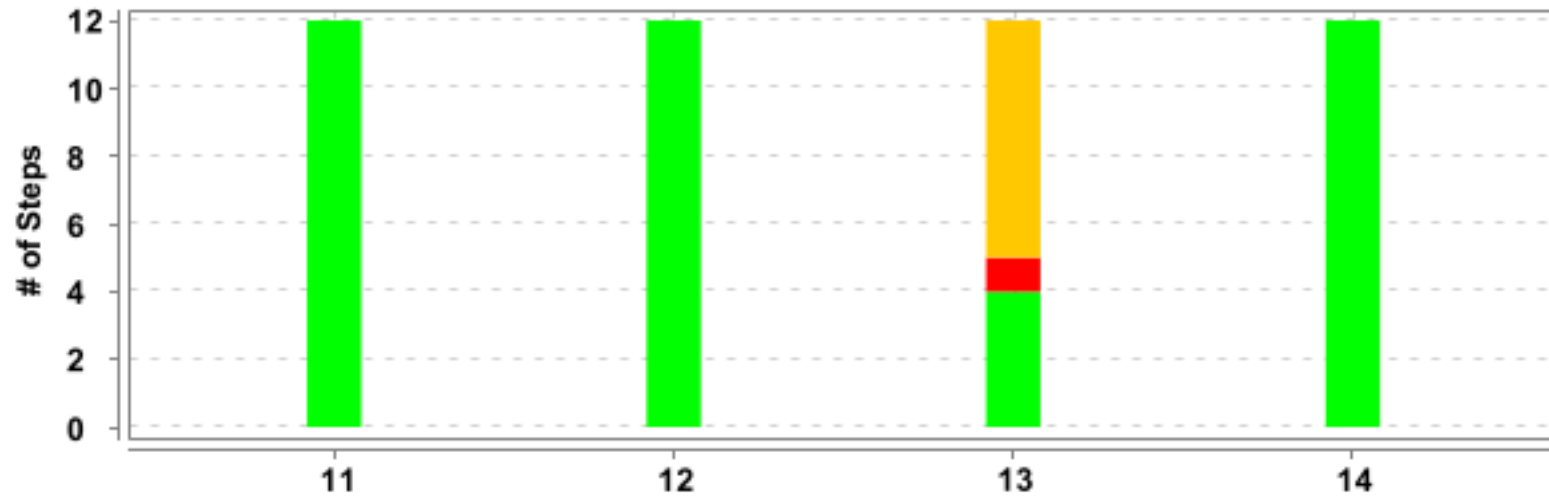
TAG	Scenario				Feature			
Name	T	P	F	S	T	P	F	S
@smoke	4	2	2	0	2	1	1	0
@regression	14	10	4	0	2	1	1	0
@sanity	2	1	1	0	2	1	1	0



#	Feature Name	T	P	F	S	Duration
1	<u>Login Functions</u>	7	7	0	0	45.615 s
2	<u>User Test</u>	7	3	4	0	3 m 47.270 s



#	Feature Name	Scenario Name	T	P	F	S	Duration
1	<u>Login Functions</u>	<u>User should log in successfully with valid credentials</u>	5	5	0	0	6.788 s
2		<u>User should see the OrangeHRM logo on the Homepage</u>	5	5	0	0	6.879 s
3		<u>User should logout successfully</u>	7	7	0	0	8.963 s
4		<u>: User should get error message with invalid credentials</u>	5	5	0	0	4.758 s
5		<u>: User should get error message with invalid credentials</u>	5	5	0	0	5.564 s
6		<u>: User should get error message with invalid credentials</u>	5	5	0	0	5.329 s
7		<u>: User should get error message with invalid credentials</u>	5	5	0	0	7.260 s
8	<u>User Test</u>	<u>Admin should add user successfully</u>	15	8	1	6	50.386 s
9		<u>User created successfully and verify it</u>	10	9	1	0	49.726 s
10		<u>Admin should delete the user successfully</u>	14	9	1	4	49.223 s

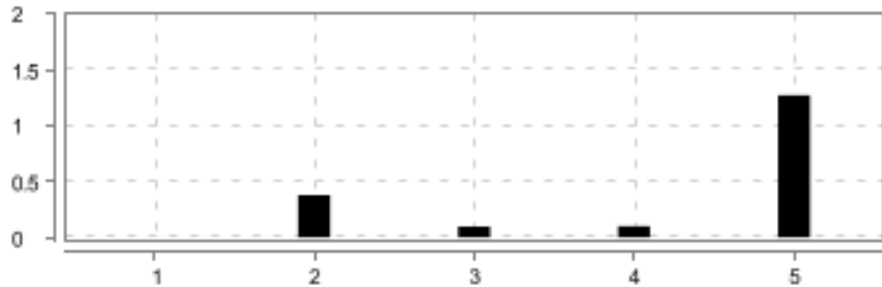



#	Feature Name	Scenario Name	T	P	F	S	Duration
11	<u>User Test</u>	<u>User should search and verify the message record found</u>	12	12	0	0	8.628 s
12		<u>User should search and verify the message record found</u>	12	12	0	0	10.189 s
13		<u>User should search and verify the message record found</u>	12	4	1	7	48.730 s
14		<u>User should search and verify the message record found</u>	12	12	0	0	10.330 s

Login Functions

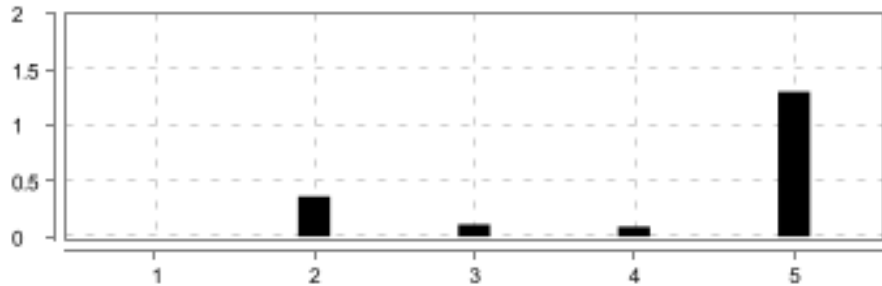

<div>PASSED</div>	<div>DURATION - 45.615 s</div>	<div>Scenarios</div> <div>Total - 7</div> <div>Pass - 7</div> <div>Fail - 0</div> <div>Skip - 0</div>	<div><div></div><div>7</div></div>	<div>Steps</div> <div>Total - 37</div> <div>Pass - 37</div> <div>Fail - 0</div> <div>Skip - 0</div>	<div><div></div><div>37</div></div>
<div>/ 5:50:08.773 pm // 5:50:54.388 pm /</div>					

User should log in successfully with valid credentials

<div>PASSED</div> <div>DURATION - 6.788 s</div>		Steps	
/ 5:50:08.776 pm // 5:50:15.564 pm /		Total - 5	
Login Functions		Pass - 5	
@smoke @regression @sanity		Fail - 0	
		Skip - 0	

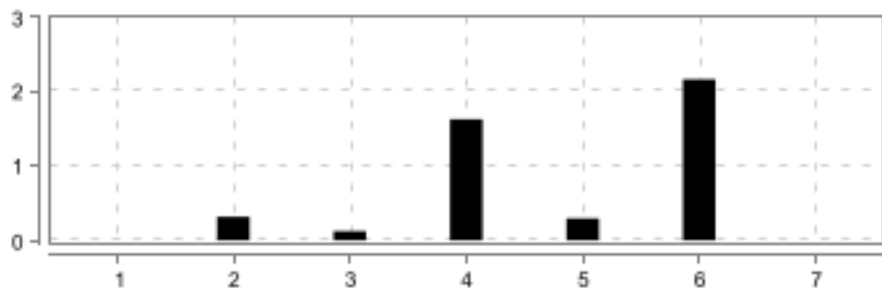

#	Step / Hook Details	Status	Duration
1	Given I am on HomePage	PASSED	0.001 s
2	When I enter username "Admin"	PASSED	0.378 s
3	And I enter password "admin123"	PASSED	0.097 s
4	And I click on login button	PASSED	0.101 s
5	Then I should login successfully and verify the text "Dashboard"	PASSED	1.273 s

User should see the OrangeHRM logo on the Homepage

<div>PASSED</div> <div>DURATION - 6.879 s</div>		Steps	
/ 5:50:15.589 pm // 5:50:22.468 pm /		Total - 5	
Login Functions		Pass - 5	
@smoke @regression		Fail - 0	
		Skip - 0	

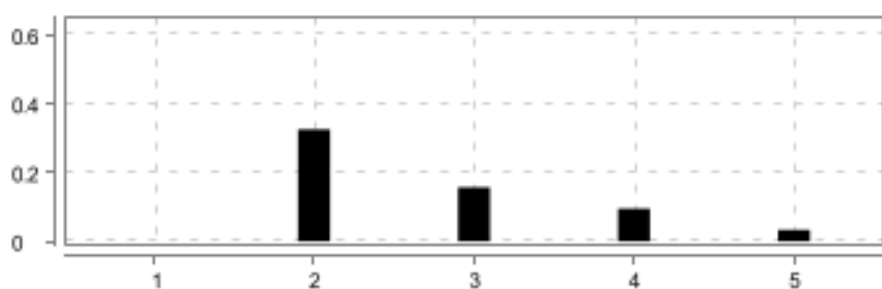

#	Step / Hook Details	Status	Duration
1	Given I am on HomePage	PASSED	0.001 s
2	When I enter username "Admin"	PASSED	0.361 s
3	And I enter password "admin123"	PASSED	0.108 s
4	And I click on login button	PASSED	0.087 s
5	Then I should see the OrangeHRM logo	PASSED	1.301 s

User should logout successfully

PASSED	DURATION - 8.963 s		Steps Total - 7 Pass - 7 Fail - 0 Skip - 0				
/ 5:50:22.485 pm // 5:50:31.448 pm /							
Login Functions							
@regression							

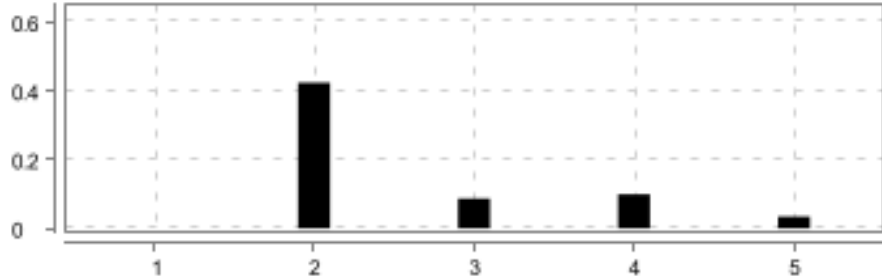

#	Step / Hook Details	Status	Duration
1	Given I am on HomePage	PASSED	0.002 s
2	When I enter username "Admin"	PASSED	0.317 s
3	And I enter password "admin123"	PASSED	0.122 s
4	And I click on login button	PASSED	1.626 s
5	And I click on user profile logo	PASSED	0.294 s
6	And I mouse hover and click on Logout	PASSED	2.162 s
7	Then I should navigate to login page and verify "Login" text	PASSED	0.000 s

: User should get error message with invalid credentials

PASSED	DURATION - 4.758 s		Steps Total - 5 Pass - 5 Fail - 0 Skip - 0				
/ 5:50:31.456 pm // 5:50:36.214 pm /							
Login Functions							
@regression							

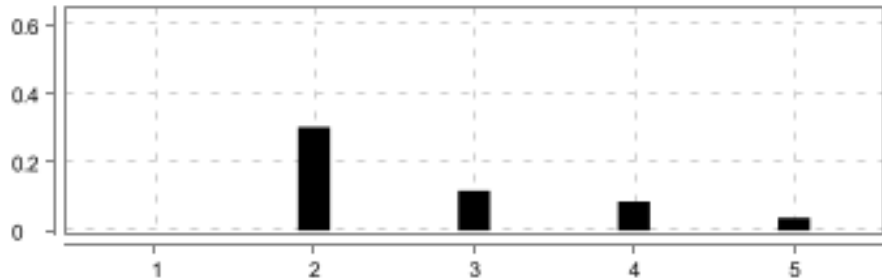

#	Step / Hook Details	Status	Duration
1	Given I am on HomePage	PASSED	0.000 s
2	When I enter username ""	PASSED	0.326 s
3	And I enter password ""	PASSED	0.157 s
4	And I click on login button	PASSED	0.095 s
5	Then I should get error message "Required" depends on username "" and password ""	PASSED	0.033 s

: User should get error message with invalid credentials

PASSED	DURATION - 5.564 s		Steps Total - 5 Pass - 5 Fail - 0 Skip - 0				
/ 5:50:36.221 pm // 5:50:41.785 pm /							
Login Functions							
@regression							



#	Step / Hook Details	Status	Duration
1	Given I am on HomePage	PASSED	0.000 s
2	When I enter username "test123@gmail.com"	PASSED	0.424 s
3	And I enter password ""	PASSED	0.087 s
4	And I click on login button	PASSED	0.099 s
5	Then I should get error message "Required" depends on username "test123@gmail.com" and password ""	PASSED	0.034 s

: User should get error message with invalid credentials

PASSED	DURATION - 5.329 s		Steps Total - 5 Pass - 5 Fail - 0 Skip - 0				
/ 5:50:41.793 pm // 5:50:47.122 pm /							
Login Functions							
@regression							

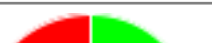

#	Step / Hook Details	Status	Duration
1	Given I am on HomePage	PASSED	0.000 s
2	When I enter username ""	PASSED	0.302 s
3	And I enter password "test123"	PASSED	0.116 s
4	And I click on login button	PASSED	0.085 s
5	Then I should get error message "Required" depends on username "" and password "test123"	PASSED	0.037 s

: User should get error message with invalid credentials

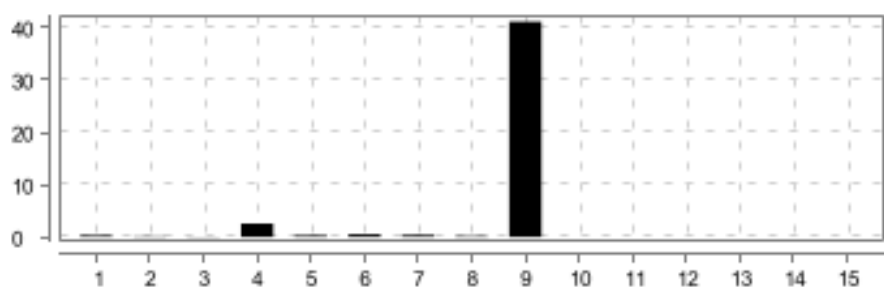
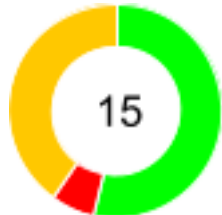
PASSED	DURATION - 7.260 s		Steps Total - 5 Pass - 5 Fail - 0 Skip - 0	
/ 5:50:47.128 pm // 5:50:54.388 pm /				
Login Functions				
@regression				

#	Step / Hook Details	Status	Duration
1	Given I am on HomePage	PASSED	0.000 s
2	When I enter username "test123@gmail.com"	PASSED	0.385 s
3	And I enter password "test123"	PASSED	0.102 s
4	And I click on login button	PASSED	1.093 s
5	Then I should get error message "Invalid credentials" depends on username "test123@gmail.com" and password "test123"	PASSED	0.226 s

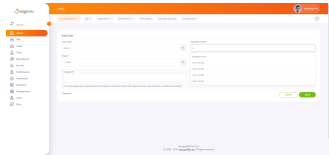
User Test

<div>FAILED</div> <div>DURATION - 3 m 47.270 s</div>		<div>Scenarios</div> <div>Total - 7</div> <div>Pass - 3</div> <div>Fail - 4</div> <div>Skip - 0</div>	<div></div>	<div>Steps</div> <div>Total - 87</div> <div>Pass - 66</div> <div>Fail - 4</div> <div>Skip - 17</div>	<div></div>
/ 5:50:54.406 pm // 5:54:41.676 pm /					

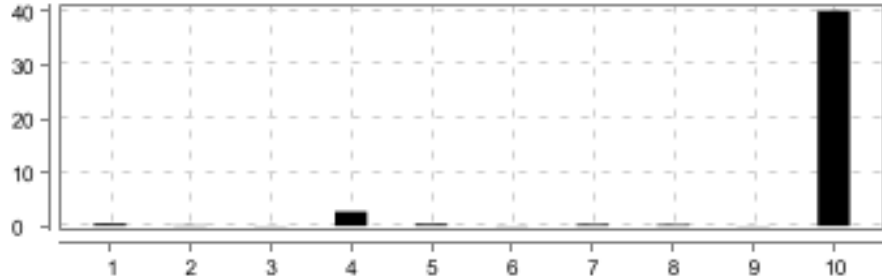
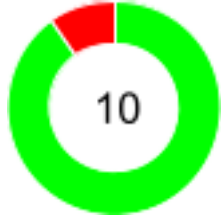
Admin should add user successfully

<div>FAILED</div> <div>DURATION - 50.386 s</div>		<div></div>	<div>Steps</div> <div>Total - 15</div> <div>Pass - 8</div> <div>Fail - 1</div> <div>Skip - 6</div>	<div></div>
/ 5:50:54.407 pm // 5:51:44.793 pm /				
User Test				
@smoke @regression @sanity				

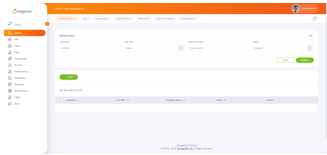
#	Step / Hook Details	Status	Duration
1	When I enter username "Admin"	PASSED	0.336 s
2	And I enter password "admin123"	PASSED	0.106 s
3	And I click on login button	PASSED	0.086 s
4	And I click on Admin tab	PASSED	2.562 s
5	And I should see the System Users text	PASSED	0.317 s
6	And I click on Add button	PASSED	0.475 s
7	And I should see the Add User text	PASSED	0.361 s
8	And I select User Role as Admin	PASSED	0.207 s
9	And I enter Employee Name "Ranga Akunuri"	FAILED	41.142 s
	<p>org.openqa.selenium.NoSuchElementException: no such element: Unable to locate element: {"method":"xpath","selector":"//*[@class='oxd-autocomplete-wrapper']/*[contains(text(),'Ranga Akunuri')]"} (Session info: chrome=126.0.6478.115) For documentation on this error, please visit: https://www.selenium.dev/documentation/webdriver/troubleshooting/errors/no-such-element-exception Build info: version: '4.21.0', revision: '79ed462ef4' System info: os.name: 'Windows 11', os.arch: 'amd64', os.version: '10.0', java.version: '17.0.8' Driver info: org.openqa.selenium.chrome.ChromeDriver Command: [c26269c5712f9964f71c3147b778e63a, findElement {using=xpath, value=//*[@class='oxd-autocomplete-wrapper']/*[contains(text(),'Ranga Akunuri')]}] Capabilities {acceptInsecureCerts: false, browserName: chrome, browserVersion: 126.0.6478.115, chrome: {chromedriverVersion: 126.0.6478.126 (d36ace6122e..., userDataDir: C:\Users\new\AppData\Local\...}, fedcm:accounts: true, goog:chromeOptions: {debuggerAddress: localhost:62907}, networkConnectionEnabled: false, pageLoadStrategy: normal, platformName: windows, proxy: Proxy(), se:cdp: ws://localhost:62907/devtoo..., se:cdpVersion: 126.0.6478.115, setWindowRect: true, strictFileInteractability: false, timeouts: {implicit: 0, pageLoad: 300000, script: 30000}, unhandledPromptBehavior: dismiss and notify, webauthn:extension:credBlob: true, webauthn:extension:largeBlob: true, webauthn:extension:minPinLength: true, webauthn:extension:prf: true, webauthn:virtualAuthenticators: true} Session ID: c26269c5712f9964f71c3147b778e63a</p> <p>at java.base/jdk.internal.reflect.NativeConstructorAccessorImpl.newInstance0(Native Method) at java.base/jdk.internal.reflect.NativeConstructorAccessorImpl.newInstance(NativeConstructorAccessorImpl.java:77) at java.base/jdk.internal.reflect.DelegatingConstructorAccessorImpl.newInstance(DelegatingConstructorAccessorImpl.java:45) at java.base/java.lang.reflect.Constructor.newInstanceWithCaller(Constructor.java:499) at java.base/java.lang.reflect.Constructor.newInstance(Constructor.java:480) at org.openqa.selenium.remote.ErrorCodec.decode(ErrorCodec.java:167) at org.openqa.selenium.remote.codec.w3c.W3CHttpResponseCodec.decode(W3CHttpResponseCodec.java:138) at org.openqa.selenium.remote.codec.w3c.W3CHttpResponseCodec.decode(W3CHttpResponseCodec.java:50)</p>		

#	Step / Hook Details	Status	Duration
	<pre> at org.openqa.selenium.remote.HttpCommandExecutor.execute(HttpCommandExecutor.java:190) at org.openqa.selenium.remote.service.DriverCommandExecutor.invokeExecute(DriverCommandExecutor.java:216) at org.openqa.selenium.remote.service.DriverCommandExecutor.execute(DriverCommandExecutor.java:174) at org.openqa.selenium.remote.RemoteWebDriver.execute(RemoteWebDriver.java:518) at org.openqa.selenium.remote.ElementLocation\$ElementFinder\$2.findElement(ElementLocation.java:165) at org.openqa.selenium.remote.ElementLocation.findElement(ElementLocation.java:59) at org.openqa.selenium.remote.RemoteWebDriver.findElement(RemoteWebDriver.java:355) at org.openqa.selenium.remote.RemoteWebDriver.findElement(RemoteWebDriver.java:349) at org.openqa.selenium.support.pagefactory.DefaultElementLocator.findElement(DefaultElementLocator.java:68) at org.openqa.selenium.support.pagefactory.internal.LocatingElementHandler.invoke(LocatingElementHandler.java:38) at jdk.proxy2/jdk.proxy2.\$Proxy29.click(Unknown Source) at com.orangehrmlive.demo.utility.Utility.clickOnElement(Utility.java:50) at com.orangehrmlive.demo.pages.ViewSystemUsersPage.enterEmployeeName(ViewSystemUsersPage.java:131) at com.orangehrmlive.demo.steps.UserSteps.iEnterEmployeeName(UserSteps.java:56) at ?.I enter Employee Name "Ranga Akunuri"(file:///C:/Users/new/homework/orange-hrm-wk-6/src/test/resources/features/usertest.feature:18) * Not displayable characters are replaced by '?'. </pre>		
10	And I enter User Name "nishit86"	SKIPPED	0.000 s
11	And I select Status as Disable	SKIPPED	0.000 s
12	And I enter Password "Nishit8664" in create user	SKIPPED	0.000 s
13	And I enter Confirm Password "Nishit8664" in create User	SKIPPED	0.000 s
14	And I click on Save button	SKIPPED	0.000 s
15	Then I should see the message "Successfully Saved"	SKIPPED	0.000 s
	AFTER - com.orangehrmlive.demo.steps.Hooks.tearDown(io.cucumber.java.Scenario)	PASSED	0.423 s
	Admin should add user successfully		
			

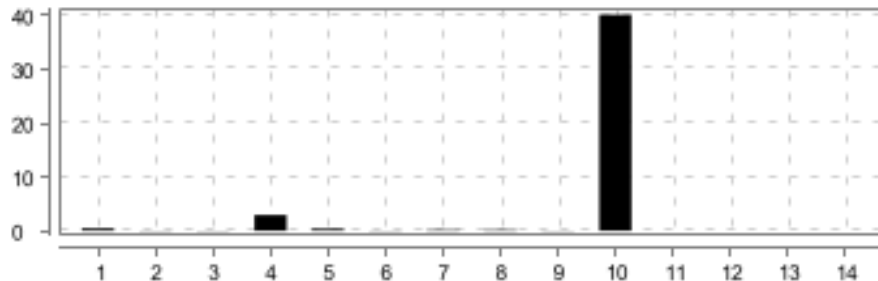
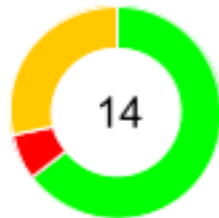
User created successfully and verify it

<div>FAILED</div>	<div>DURATION - 49.726 s</div>	<div></div>	<div>Steps</div> <div>Total - 10</div> <div>Pass - 9</div> <div>Fail - 1</div> <div>Skip - 0</div>	<div></div>
<div>/ 5:51:44.802 pm // 5:52:34.528 pm /</div>				
<div>User Test</div>				
<div>@smoke @regression</div>				

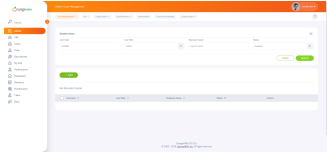
#	Step / Hook Details	Status	Duration
1	When I enter username "Admin"	PASSED	0.447 s
2	And I enter password "admin123"	PASSED	0.107 s
3	And I click on login button	PASSED	0.053 s
4	And I click on Admin tab	PASSED	2.702 s
5	And I should see the System Users text	PASSED	0.368 s
6	And I enter user name "nishit86" in system users page	PASSED	0.086 s
7	And I select user role as Admin in system users page	PASSED	0.283 s
8	And I select status as disable in system users page	PASSED	0.225 s
9	And I click on search button	PASSED	0.054 s
10	Then I should verify the user name "nishit86" in result list	FAILED	40.119 s
	<p>org.openqa.selenium.NoSuchElementException: no such element: Unable to locate element: {"method":"xpath","selector":"(//div[@data-v-6c07a142])[1]"} (Session info: chrome=126.0.6478.115) For documentation on this error, please visit: https://www.selenium.dev/documentation/webdriver/troubleshooting/errors/#no-such-element-exception Build info: version: '4.21.0', revision: '79ed462ef4' System info: os.name: 'Windows 11', os.arch: 'amd64', os.version: '10.0', java.version: '17.0.8' Driver info: org.openqa.selenium.chrome.ChromeDriver Command: [876c1cb51d15111ffb2bb6e3771b0274, findElement {using=xpath, value=(//div[@data-v-6c07a142])[1]}] Capabilities {acceptInsecureCerts: false, browserName: chrome, browserVersion: 126.0.6478.115, chrome: {chromedriverVersion: 126.0.6478.126 (d36ace6122e..., userDataDir: C:\Users\new\AppData\Local\...}, fedcm:accounts: true, goog:chromeOptions: {debuggerAddress: localhost:62925}, networkConnectionEnabled: false, pageLoadStrategy: normal, platformName: windows, proxy: Proxy(), se:cdp: ws://localhost:62925/devtoo..., se:cdpVersion: 126.0.6478.115, setWindowRect: true, strictFileInteractability: false, timeouts: {implicit: 0, pageLoad: 300000, script: 30000}, unhandledPromptBehavior: dismiss and notify, webauthn:extension:credBlob: true, webauthn:extension:largeBlob: true, webauthn:extension:minPinLength: true, webauthn:extension:prf: true, webauthn:virtualAuthenticators: true} Session ID: 876c1cb51d15111ffb2bb6e3771b0274</p> <p>at java.base/jdk.internal.reflect.NativeConstructorAccessorImpl.newInstance0(Native Method) at java.base/jdk.internal.reflect.NativeConstructorAccessorImpl.newInstance(NativeConstructorAccessorImpl.java:77) at java.base/jdk.internal.reflect.DelegatingConstructorAccessorImpl.newInstance(DelegatingConstructorAccessorImpl.java:45) at java.base/java.lang.reflect.Constructor.newInstanceWithCaller(Constructor.java:499) at java.base/java.lang.reflect.Constructor.newInstance(Constructor.java:480) at org.openqa.selenium.remote.ErrorCodec.decode(ErrorCodec.java:167) at org.openqa.selenium.remote.codec.w3c.W3CHttpResponseCodec.decode(W3CHttpResponseCodec.java:138)</p>		

#	Step / Hook Details	Status	Duration
	<pre> at org.openqa.selenium.remote.codec.w3c.W3CHttpResponseCodec.decode(W3CHttpResponseCodec.java:50) at org.openqa.selenium.remote.HttpCommandExecutor.execute(HttpCommandExecutor.java:190) at org.openqa.selenium.remote.service.DriverCommandExecutor.invokeExecute(DriverCommandExecutor.java:216) at org.openqa.selenium.remote.service.DriverCommandExecutor.execute(DriverCommandExecutor.java:174) at org.openqa.selenium.remote.RemoteWebDriver.execute(RemoteWebDriver.java:518) at org.openqa.selenium.remote.ElementLocation\$ElementFinder\$2.findElement(ElementLocation.java:165) at org.openqa.selenium.remote.ElementLocation.findElement(ElementLocation.java:59) at org.openqa.selenium.remote.RemoteWebDriver.findElement(RemoteWebDriver.java:355) at org.openqa.selenium.remote.RemoteWebDriver.findElement(RemoteWebDriver.java:349) at org.openqa.selenium.support.pagefactory.DefaultElementLocator.findElement(DefaultElementLocator.java:68) at org.openqa.selenium.support.pagefactory.internal.LocatingElementHandler.invoke(LocatingElementHandler.java:38) at jdk.proxy2/jdk.proxy2.\$Proxy29.getText(Unknown Source) at com.orangehrmlive.demo.utility.Utility.getTextFromElement(Utility.java:61) at com.orangehrmlive.demo.pages.ViewSystemUsersPage.getDataFromUserNameInRecord(ViewSystemUsersPage.java:216) at com.orangehrmlive.demo.steps.UserSteps.iShouldVerifyTheUserNameInResultList(UserSteps.java:115) at ?.I should verify the user name "nishit86" in result list(file:///C:/Users/new/homework/orange-hrm-wk-6/src/test/resources/features/usertest.feature:38) * Not displayable characters are replaced by '?'. </pre>		
	AFTER - com.orangehrmlive.demo.steps.Hooks.tearDown(io.cucumber.java.Scenario)	PASSED	0.392 s
	User created successfully and verify it		
			

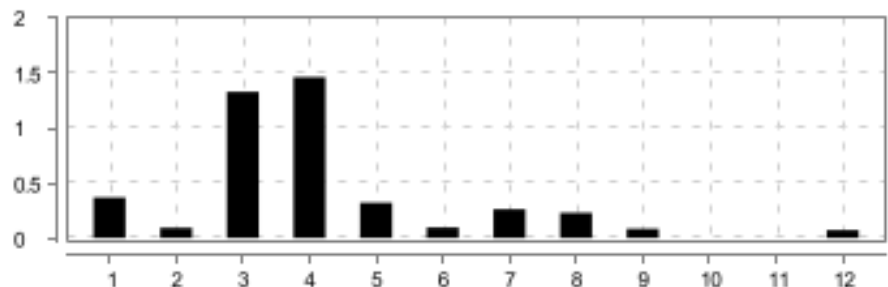

Admin should delete the user successfully

<div>FAILED</div> <div>DURATION - 49.223 s</div>			<div>Steps</div> <div>Total - 14</div> <div>Pass - 9</div> <div>Fail - 1</div> <div>Skip - 4</div>	
/ 5:52:34.535 pm // 5:53:23.758 pm /				
User Test				
@regression				

#	Step / Hook Details	Status	Duration
1	When I enter username "Admin"	PASSED	0.415 s
2	And I enter password "admin123"	PASSED	0.094 s
3	And I click on login button	PASSED	0.071 s
4	And I click on Admin tab	PASSED	2.940 s
5	And I should see the System Users text	PASSED	0.344 s
6	And I enter user name "nishit86" in system users page	PASSED	0.085 s
7	And I select user role as Admin in system users page	PASSED	0.212 s
8	And I select status as disable in system users page	PASSED	0.207 s
9	And I click on search button	PASSED	0.085 s
10	And I should verify the user name "nishit86" in result list	FAILED	40.140 s
<p>org.openqa.selenium.NoSuchElementException: no such element: Unable to locate element: {"method":"xpath","selector":"(//div[@data-v-6c07a142])[1]"} (Session info: chrome=126.0.6478.115) For documentation on this error, please visit: https://www.selenium.dev/documentation/webdriver/troubleshooting/errors#no-such-element-exception Build info: version: '4.21.0', revision: '79ed462ef4' System info: os.name: 'Windows 11', os.arch: 'amd64', os.version: '10.0', java.version: '17.0.8' Driver info: org.openqa.selenium.chrome.ChromeDriver Command: [692b18b73ccfb150f0d921710c2debe7, findElement {using=xpath, value=(//div[@data-v-6c07a142])[1]}] Capabilities {acceptInsecureCerts: false, browserName: chrome, browserVersion: 126.0.6478.115, chrome: {chromedriverVersion: 126.0.6478.126 (d36ace6122e..., userDataDir: C:\Users\new\AppData\Local\...}, fedcm:accounts: true, goog:chromeOptions: {debuggerAddress: localhost:62948}, networkConnectionEnabled: false, pageLoadStrategy: normal, platformName: windows, proxy: Proxy(), se.cdp: ws://localhost:62948/devtoo..., se.cdpVersion: 126.0.6478.115, setWindowRect: true, strictFileInteractability: false, timeouts: {implicit: 0, pageLoad: 300000, script: 30000}, unhandledPromptBehavior: dismiss and notify, webauthn:extension:credBlob: true, webauthn:extension:largeBlob: true, webauthn:extension:minPinLength: true, webauthn:extension:prf: true, webauthn:virtualAuthenticators: true} Session ID: 692b18b73ccfb150f0d921710c2debe7</p> <p>at java.base/jdk.internal.reflect.NativeConstructorAccessorImpl.newInstance0(Native Method) at java.base/jdk.internal.reflect.NativeConstructorAccessorImpl.newInstance(NativeConstructorAccessorImpl.java:77) at java.base/jdk.internal.reflect.DelegatingConstructorAccessorImpl.newInstance(DelegatingConstructorAccessorImpl.java:45) at java.base/java.lang.reflect.Constructor.newInstanceWithCaller(Constructor.java:499) at java.base/java.lang.reflect.Constructor.newInstance(Constructor.java:480) at org.openqa.selenium.remote.ErrorCodec.decode(ErrorCodec.java:167) at org.openqa.selenium.remote.codec.w3c.W3CHttpResponseCodec.decode(W3CHttpResponseCodec.java:138) at org.openqa.selenium.remote.codec.w3c.W3CHttpResponseCodec.decode(W3CHttpResponseCodec.java:50) at org.openqa.selenium.remote.HttpCommandExecutor.execute(HttpCommandExecutor.java:190) at org.openqa.selenium.remote.service.DriverCommandExecutor.invokeExecute(DriverCommandExecutor.java:216) at org.openqa.selenium.remote.service.DriverCommandExecutor.execute(DriverCommandExecutor.java:174) at org.openqa.selenium.remote.RemoteWebDriver.execute(RemoteWebDriver.java:518) at org.openqa.selenium.remote.ElementLocation\$ElementFinder\$2.findElement(ElementLocation.java:165) at org.openqa.selenium.remote.ElementLocation.findElement(ElementLocation.java:59) at org.openqa.selenium.remote.RemoteWebDriver.findElement(RemoteWebDriver.java:355) at org.openqa.selenium.remote.RemoteWebDriver.findElement(RemoteWebDriver.java:349) at org.openqa.selenium.support.pagefactory.DefaultElementLocator.findElement(DefaultElementLocator.java:68)</p>			

#	Step / Hook Details	Status	Duration
	<pre> at org.openqa.selenium.support.pagefactory.internal.LocatingElementHandler.invoke(LocatingElementHandler.java:38) at jdk.proxy2/jdk.proxy2.\$Proxy29.getText(Unknown Source) at com.orangehrmlive.demo.utility.Utility.getTextFromElement(Utility.java:61) at com.orangehrmlive.demo.pages.ViewSystemUsersPage.getDataFromUserNameInRecord(ViewSystemUsersPage.java:216) at com.orangehrmlive.demo.steps.UserSteps.iShouldVerifyTheUserNameInResultList(UserSteps.java:115) at ?.I should verify the user name "nishit86" in result list(file:///C:/Users/new/homework/orange-hrm-wk-6/src/test/resources/features/usertest.feature:51) * Not displayable characters are replaced by '?'. </pre>		
11	And I click on check box against the user name	SKIPPED	0.000 s
12	And I click on delete button against the user name	SKIPPED	0.000 s
13	And I click on ok button on popup	SKIPPED	0.000 s
14	Then I should get successfully deleted message "Successfully Deleted"	SKIPPED	0.000 s
	AFTER - com.orangehrmlive.demo.steps.Hooks.tearDown(io.cucumber.java.Scenario)	PASSED	0.537 s
	Admin should delete the user successfully		
			

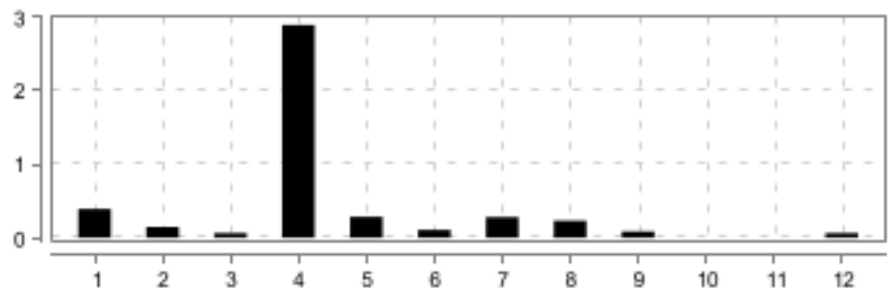

User should search and verify the message record found

PASSED		DURATION - 8.628 s			Steps Total - 12 Pass - 12 Fail - 0 Skip - 0			
/ 5:53:23.766 pm // 5:53:32.394 pm /								
User Test								
@regression								

#	Step / Hook Details	Status	Duration
1	When I enter username "Admin"	PASSED	0.369 s
2	And I enter password "admin123"	PASSED	0.092 s
3	And I click on login button	PASSED	1.329 s
4	And I click on Admin tab	PASSED	1.463 s

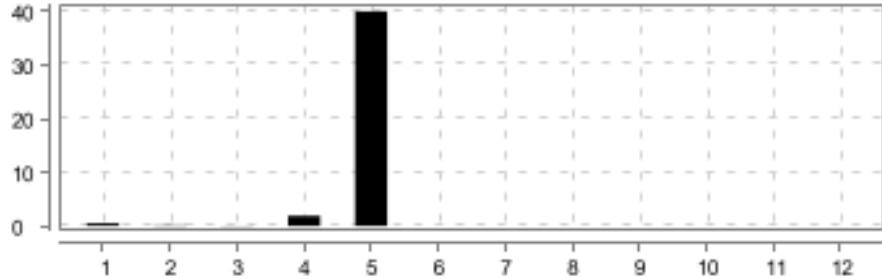
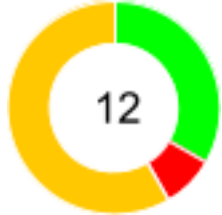
#	Step / Hook Details	Status	Duration
5	And I should see the System Users text	PASSED	0.322 s
6	And I enter user name "Admin" in system users page	PASSED	0.096 s
7	And I select user role "Admin" in system users page	PASSED	0.261 s
8	And I select status "Enable" in system users page	PASSED	0.229 s
9	And I click on search button	PASSED	0.084 s
10	And I see the one record found "(1) Record Found" message	PASSED	0.000 s
11	And I should verify the username "Admin"	PASSED	0.000 s
12	Then I click on reset button	PASSED	0.071 s

User should search and verify the message record found


PASSED	DURATION - 10.189 s		Steps Total - 12 Pass - 12 Fail - 0 Skip - 0	
/ 5:53:32.399 pm // 5:53:42.588 pm /				
User Test				
@regression				

#	Step / Hook Details	Status	Duration
1	When I enter username "Admin"	PASSED	0.390 s
2	And I enter password "admin123"	PASSED	0.149 s
3	And I click on login button	PASSED	0.063 s
4	And I click on Admin tab	PASSED	2.892 s
5	And I should see the System Users text	PASSED	0.284 s
6	And I enter user name "Nina.Patel" in system users page	PASSED	0.108 s
7	And I select user role "ESS" in system users page	PASSED	0.281 s
8	And I select status "Enable" in system users page	PASSED	0.233 s
9	And I click on search button	PASSED	0.085 s
10	And I see the one record found "(1) Record Found" message	PASSED	0.000 s
11	And I should verify the username "Nina.Patel"	PASSED	0.000 s
12	Then I click on reset button	PASSED	0.063 s

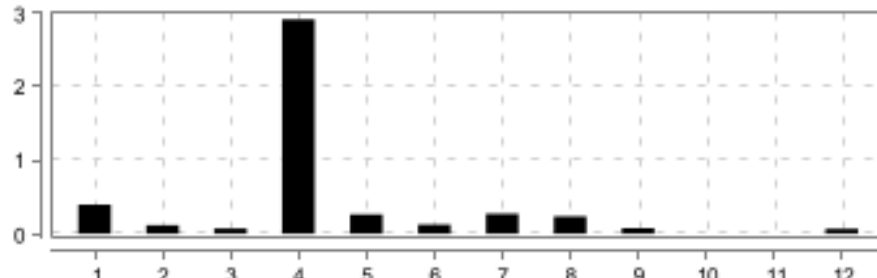

User should search and verify the message record found

<div>FAILED</div> <div>DURATION - 48.730 s</div>			<div>Steps</div> <div>Total - 12</div> <div>Pass - 4</div> <div>Fail - 1</div> <div>Skip - 7</div>	
/ 5:53:42.598 pm // 5:54:31.328 pm /				
User Test				
@regression				

#	Step / Hook Details	Status	Duration
1	When I enter username "Admin"	PASSED	0.472 s
2	And I enter password "admin123"	PASSED	0.123 s
3	And I click on login button	PASSED	0.057 s
4	And I click on Admin tab	PASSED	1.902 s
5	And I should see the System Users text org.openqa.selenium.NoSuchElementException: no such element: Unable to locate element: {"method":"xpath","selector":"//h5[@class='oxd-text oxd-text--h5 oxd-table-filter-title']"} (Session info: chrome=126.0.6478.115) For documentation on this error, please visit: https://www.selenium.dev/documentation/webdriver/troubleshooting/errors#no-such-element-exception Build info: version: '4.21.0', revision: '79ed462ef4' System info: os.name: 'Windows 11', os.arch: 'amd64', os.version: '10.0', java.version: '17.0.8' Driver info: org.openqa.selenium.chrome.ChromeDriver Command: [57a46e91ae2d939df58e31b04ee4e42a, findElement {using=xpath, value=//h5[@class='oxd-text oxd-text--h5 oxd-table-filter-title']}] Capabilities {acceptInsecureCerts: false, browserName: chrome, browserVersion: 126.0.6478.115, chrome: {chromedriverVersion: 126.0.6478.126 (d36ace6122e..., userDataDir: C:\Users\new\AppData\Local\...}, fedcm:accounts: true, goog:chromeOptions: {debuggerAddress: localhost:63002}, networkConnectionEnabled: false, pageLoadStrategy: normal, platformName: windows, proxy: Proxy(), se:cdp: ws://localhost:63002/devtoo..., se:cdpVersion: 126.0.6478.115, setWindowRect: true, strictFileInteractability: false, timeouts: {implicit: 0, pageLoad: 300000, script: 30000}, unhandledPromptBehavior: dismiss and notify, webauthn:extension:credBlob: true, webauthn:extension:largeBlob: true, webauthn:extension:minPinLength: true, webauthn:extension:prf: true, webauthn:virtualAuthenticators: true} Session ID: 57a46e91ae2d939df58e31b04ee4e42a at java.base/jdk.internal.reflect.NativeConstructorAccessorImpl.newInstance0(Native Method) at java.base/jdk.internal.reflect.NativeConstructorAccessorImpl.newInstance(NativeConstructorAccessorImpl.java:77) at java.base/jdk.internal.reflect.DelegatingConstructorAccessorImpl.newInstance(DelegatingConstructorAccessorImpl.java:45) at java.base/java.lang.reflect.Constructor.newInstanceWithCaller(Constructor.java:499) at java.base/java.lang.reflect.Constructor.newInstance(Constructor.java:480) at org.openqa.selenium.remote.ErrorCodec.decode(ErrorCodec.java:167) at org.openqa.selenium.remote.codec.w3c.W3CHttpResponseCodec.decode(W3CHttpResponseCodec.java:138) at org.openqa.selenium.remote.codec.w3c.W3CHttpResponseCodec.decode(W3CHttpResponseCodec.java:50) at org.openqa.selenium.remote.HttpCommandExecutor.execute(HttpCommandExecutor.java:190) at org.openqa.selenium.remote.service.DriverCommandExecutor.invokeExecute(DriverCommandExecutor.java:216) at org.openqa.selenium.remote.service.DriverCommandExecutor.execute(DriverCommandExecutor.java:174) at org.openqa.selenium.remote.RemoteWebDriver.execute(RemoteWebDriver.java:518) at org.openqa.selenium.remote.ElementLocation\$ElementFinder\$2.findElement(ElementLocation.java:165)	FAILED	40.034 s

#	Step / Hook Details	Status	Duration
	<pre> at org.openqa.selenium.remote.ElementLocation.findElement(ElementLocation.java:59) at org.openqa.selenium.remote.RemoteWebDriver.findElement(RemoteWebDriver.java:355) at org.openqa.selenium.remote.RemoteWebDriver.findElement(RemoteWebDriver.java:349) at org.openqa.selenium.support.pagefactory.DefaultElementLocator.findElement(DefaultElementLocator.java:68) at org.openqa.selenium.support.pagefactory.internal.LocatingElementHandler.invoke(LocatingElementHandler.java:38) at jdk.proxy2/jdk.proxy2.\$Proxy29.getText(Unknown Source) at com.orangehrmlive.demo.utility.Utility.getTextFromElement(Utility.java:61) at com.orangehrmlive.demo.pages.ViewSystemUsersPage.getSystemUserText(ViewSystemUsersPage.java:113) at com.orangehrmlive.demo.steps.UserSteps.iShouldSeeTheSystemUsersText(UserSteps.java:35) at ?.I should see the System Users text(file:///C:/Users/new/homework/orange-hrm-wk-6/src/test/resources/features/usertest.feature:63) * Not displayable characters are replaced by '?'. </pre>		
6	And I enter user name "Cassidy.Hope" in system users page	SKIPPED	0.000 s
7	And I select user role "ESS Cassi" in system users page	SKIPPED	0.000 s
8	And I select status "Enable" in system users page	SKIPPED	0.000 s
9	And I click on search button	SKIPPED	0.000 s
10	And I see the one record found "(1) Record Found" message	SKIPPED	0.000 s
11	And I should verify the username "Cassidy.Hope"	SKIPPED	0.000 s
12	Then I click on reset button	SKIPPED	0.000 s
	AFTER - com.orangehrmlive.demo.steps.Hooks.tearDown(io.cucumber.java.Scenario)	PASSED	0.372 s
	User should search and verify the message record found		
			

User should search and verify the message record found

PASSED	DURATION - 10.330 s		Steps Total - 12 Pass - 12 Fail - 0 Skip - 0	
/ 5:54:31.346 pm // 5:54:41.676 pm /				
User Test				
@regression				

#	Step / Hook Details	Status	Duration
1	When I enter username "Admin"	PASSED	0.395 s
2	And I enter password "admin123"	PASSED	0.114 s
3	And I click on login button	PASSED	0.072 s
4	And I click on Admin tab	PASSED	2.914 s
5	And I should see the System Users text	PASSED	0.265 s
6	And I enter user name "Odis.Adalwin" in system users page	PASSED	0.124 s
7	And I select user role "Admin" in system users page	PASSED	0.271 s
8	And I select status "Enable" in system users page	PASSED	0.237 s
9	And I click on search button	PASSED	0.078 s
10	And I see the one record found "(1) Record Found" message	PASSED	0.001 s
11	And I should verify the username "Odis.Adalwin"	PASSED	0.000 s
12	Then I click on reset button	PASSED	0.067 s