



GREEN CODE

[About Green Code](#)

[Client Login](#)

[Solution](#)

[Testimonials](#)

[Resources](#)

[See us in action](#)

[Play Video](#)

[Read more about
Green Code](#)

Email

Password

[Forgot Password?](#)

Login

“The Hospitality sector can make a profit of £7 for every £1 they invest in cutting food waste, a global report reveals.”

<https://champions123.org/the-business-case-for-reducing-food-loss-and-waste>

Overview

Total Cap Value 8050 Total Cap Value C5000 S350 P4900

■ TOTAL WASTE = £ 5169
APR 1 — SEP 15

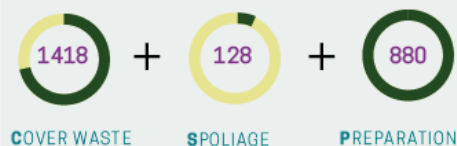


	TOTAL WASTE	TREND
<input checked="" type="radio"/> The Stannary	£ 2426	% -2
<input type="radio"/> Fox Cafe	£ 1413	% -1
<input type="radio"/> Koofi Cafe	£ 520	% +3
<input type="radio"/> ESI Cage	£ 740	% +4
<input type="radio"/> Penryn Shop	£ 60	% +3

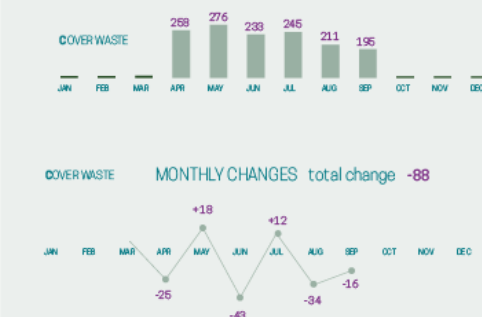
The Stannary

Total Cap Value 8050 Total Cap Value C3000 S150 P4900

■ TOTAL WASTE = £ 2426
APR 1 — SEP 15

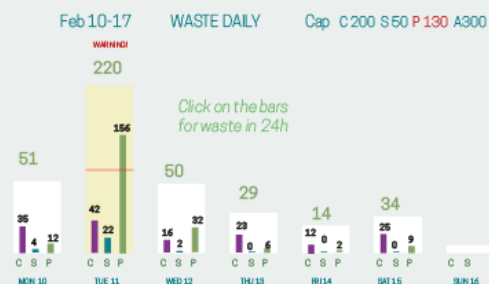


ALL C S P MONTHLY VALUES total 1418



The Stannary

DAILY WASTE



The Stannary

WEEKLY WASTE



Capping	C	S	P	A
Total Yearly	C 3000	S 150	P 4900	A 8050
Total Monthly	C 600	S 125	P 600	A 1600
Total Weekly	C 260	S 50	P 200	A 600
Total Daily	C 200	S 50	P 130	A 300

Cost Per Tonne Calculation	
Total Labour Costs	200,000
Total Utilities Costs	8,600
Total Food Costs	100,000
Total Refuse Costs	20,600
Average No Bags	15
Average Weight Kg	25
Calculated Value	2400
Total Weight Per Day	320 Kg
Average	305 Kg

Auto Warnings
Daily ☐ Weekly ☒ Monthly ☐
Auto Reports
Weekly ☒ Monthly ☐

☐ User settings for all users

↓ More Reports

Overview

TOTAL WASTE



Sites

	TOTAL WASTE	TREND
<input checked="" type="radio"/> The Stannary	£ 2426	% -2
<input type="radio"/> Fox Cafe	£ 1413	% -1
<input type="radio"/> Koofi Cafe	£ 520	% +3
<input type="radio"/> ESI Cage	£ 740	% +4
<input type="radio"/> Penryn Shop	£ 60	% +3

↓ More Reports

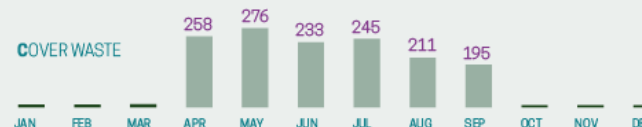
• Scroll up and down

The Stannary

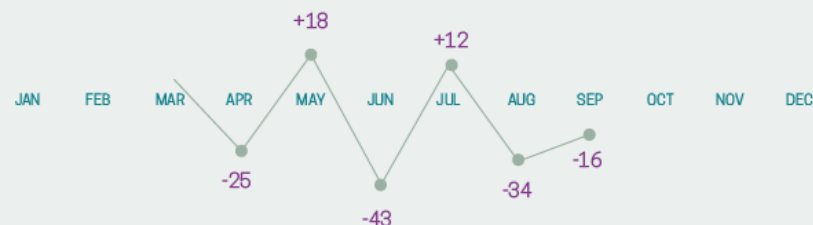


The Stannary Monthly

ALL C S P MONTHLY VALUES total 1418



COVER WASTE MONTHLY CHANGES total change -88



Time Period

- ☐ Daily
- ☐ Weekly
- ☒ Monthly
- ☐ Year

Overview

TOTAL WASTE



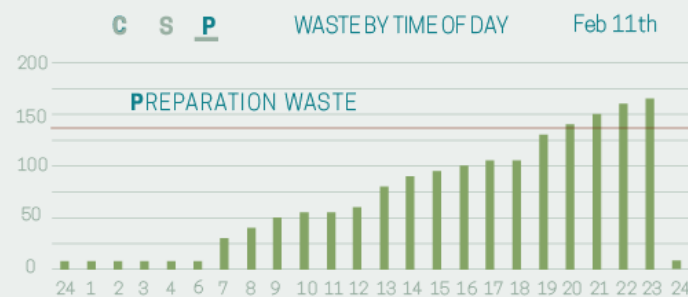
Sites

	TOTAL WASTE	TREND
<input checked="" type="radio"/> The Stannary	£ 2426	% -2
<input type="radio"/> Fox Cafe	£ 1413	% -1
<input type="radio"/> Koofi Cafe	£ 520	% +3
<input type="radio"/> ESI Cage	£ 740	% +4
<input type="radio"/> Penryn Shop	£ 60	% +3

↓ More Reports

The Stannary

HOURLY WASTE



Time Period

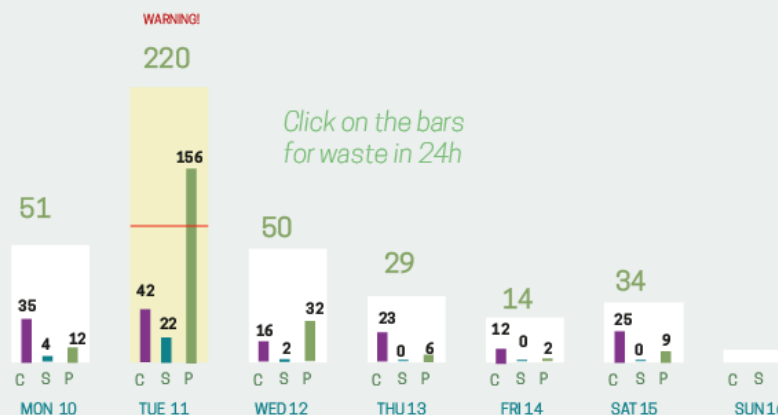
- ☒ Daily
- ☐ Weekly
- ☐ Monthly
- ☐ Year

The Stannary

Feb 10-17

WASTE DAILY

Cap C 200 S 50 P 130 A 300



Overview

TOTAL WASTE



Sites

	TOTAL WASTE	TREND
<input checked="" type="radio"/> The Stannary	£ 2426	% -2
<input type="radio"/> Fox Cafe	£ 1413	% -1
<input type="radio"/> Koofi Cafe	£ 520	% +3
<input type="radio"/> ESI Cage	£ 740	% +4
<input type="radio"/> Penryn Shop	£ 60	% +3

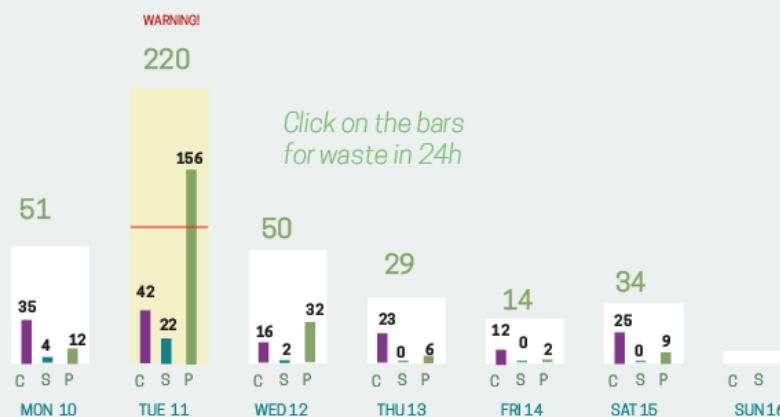
↓ More Reports

The Stannary

Feb 10-17

WASTE DAILY

Cap C 200 S 50 P 130 A300



Time Period

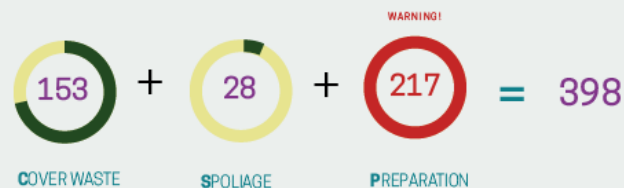
- ☐ Daily
- ☒ Weekly
- ☐ Monthly
- ☐ Year

The Stannary

WEEKLY WASTE

TOTAL WEEKLY WASTE

Cap C 250 S 50 P 200 A600



Overview



Sites

	TOTAL WASTE	TREND
<input checked="" type="radio"/> The Stannary	£ 2426	% -2
<input type="radio"/> Fox Cafe	£ 1413	% -1
<input type="radio"/> Koofi Cafe	£ 520	% +3
<input type="radio"/> ESI Cage	£ 740	% +4
<input type="radio"/> Penryn Shop	£ 60	% +3

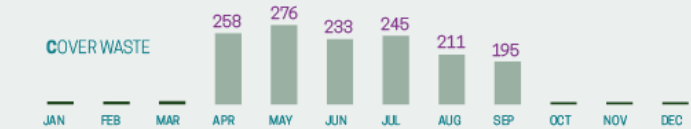
• Scroll up and down

The Stannary

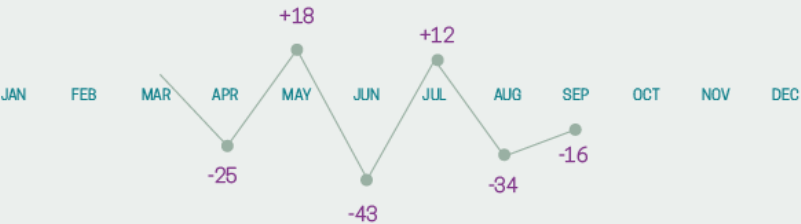


The Stannary Monthly

ALL C S P MONTHLY VALUES total 1418



COVER WASTE MONTHLY CHANGES total change -88



Time Period

- ☐ Daily
- ☐ Weekly
- ☒ Monthly
- ☐ Year

User Inputs

- ☐ Capping
- ☐ Cost per Kilo & Auto select

Overview



Sites

	TOTAL WASTE	TREND
<input checked="" type="radio"/> The Stannary	£ 2426	% -2
<input type="radio"/> Fox Cafe	£ 1413	% -1
<input type="radio"/> Koofi Cafe	£ 520	% +3
<input type="radio"/> ESI Cage	£ 740	% +4
<input type="radio"/> Penryn Shop	£ 60	% +3

• Scroll up and down

Auto Warnings

Daily ☐ Weekly ☒ Monthly ☐

Auto Reports

Weekly ☒ Monthly ☐

Time Period

- ☐ Daily
- ☐ Weekly
- ☐ Monthly
- ☐ Year

User Inputs

- ☐ Capping
- ☒ Cost per Kilo & Auto select

Cost Per Tonne Calculation (all inputs needed)

Total Labour Costs	200,000	Recorded Weight Per Day	320 Kg
Total Utilities Costs	8,600	Average	305 Kg
Total Food Costs	100,000		
Total Refuse Costs	20,600		
Average No Bags	15		
Average Weight Kg	25		
Calculated Value	2400		
Waste-time hrs per day	4		
Calculate	3.20	£/Kg	Def. Value £3.50 £/Kg