

Sales Report

Selecione a Data

01/09/2013

01/12/2014



118,73 Mi

Total de Vendas

1,13 Mi

Unidade de Vendas

9,21 Mi

Soma de Discounts

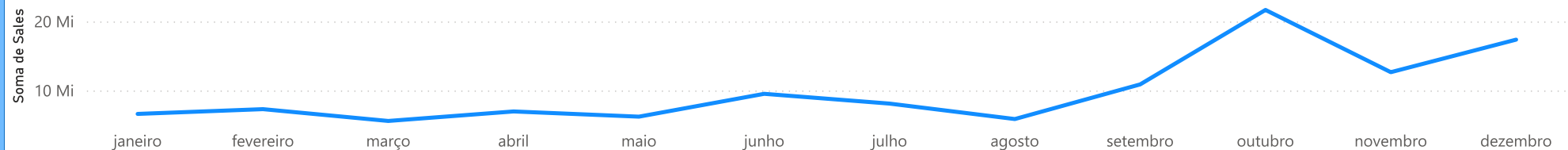
9,21 Mi

Soma de Discounts

101,83 Mi

Soma de COGS

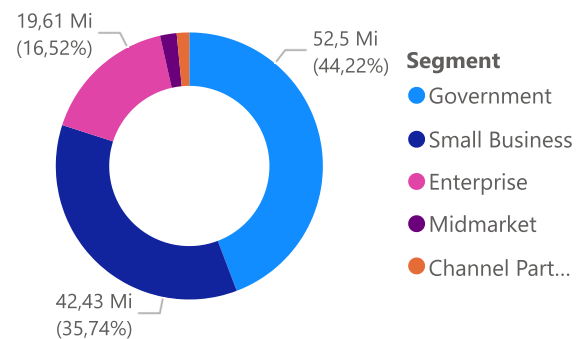
Soma de Sales por Mês



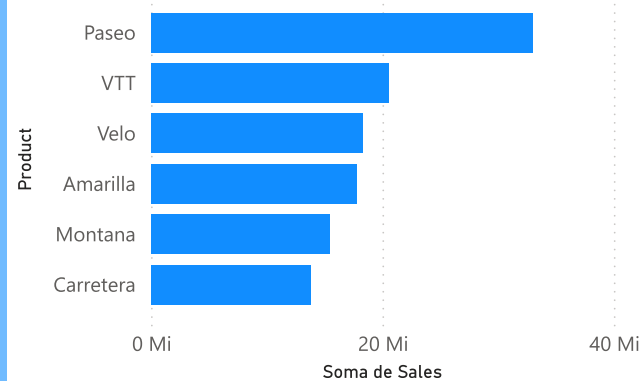
Sales x Segmento - Donut

Bar Chart

Pie Chart



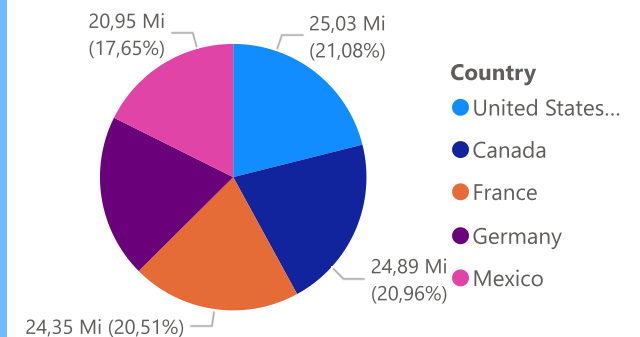
Sales x Produto



Sales x Country - Pizza

Tremap

Map Chart

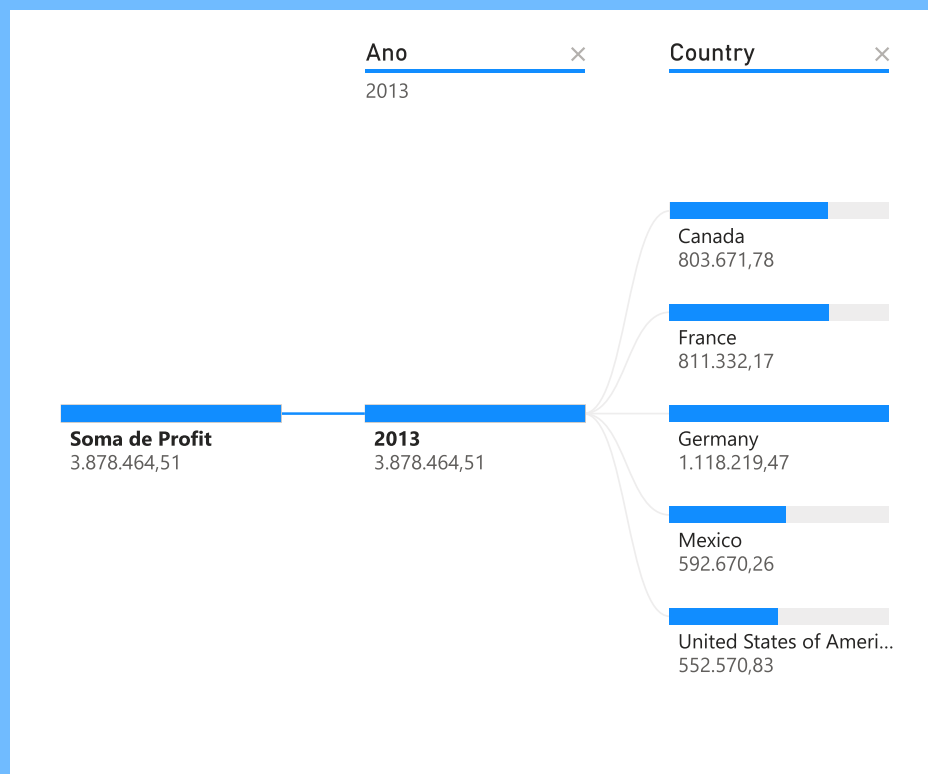


Report de Lucro Detalhado

Ano

2013

2014



Profit, Product

- ✓ ☐ -40.617,50
- ✓ ☐ -35.262,50
- ✓ ☐ -33.522,50
- ✓ ☐ -24.160,00
- ✓ ☐ -14.370,00
- ✓ ☐ -13.530,00
- ✓ ☐ -12.787,50
- ✓ ☐ -11.606,25
- ✓ ☐ -11.115,00

