

Fig : Homepage

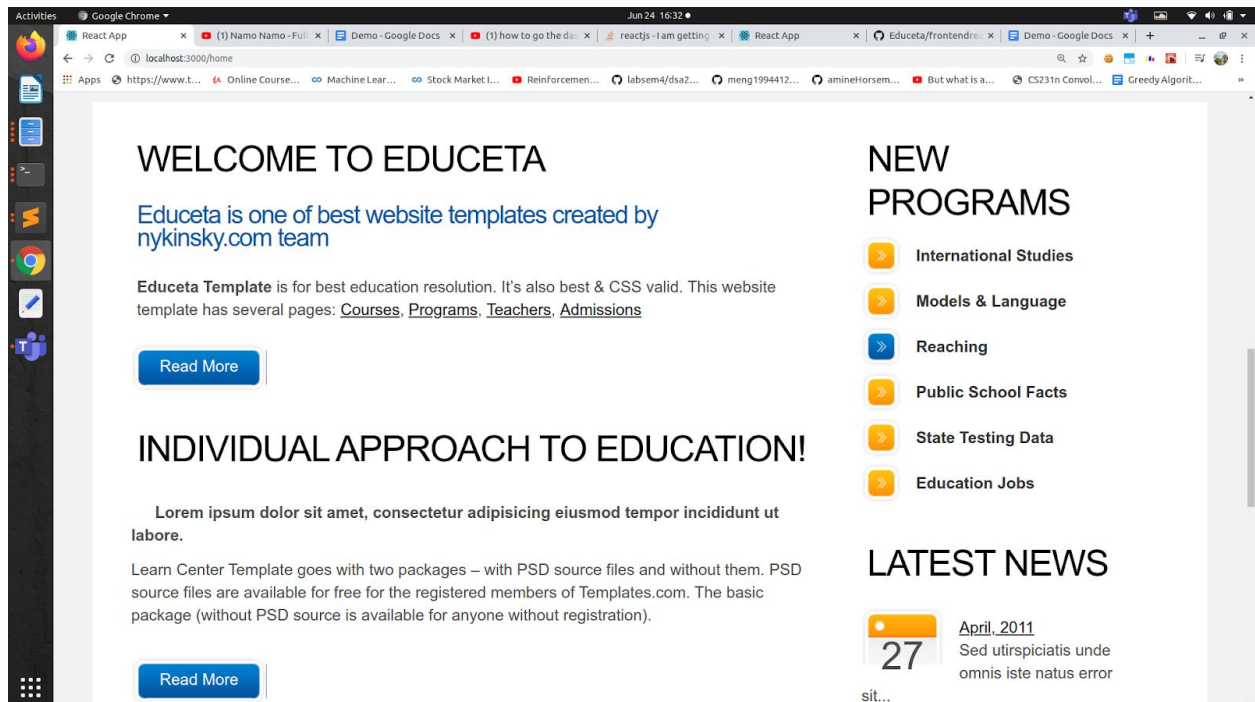


Fig : Homepage

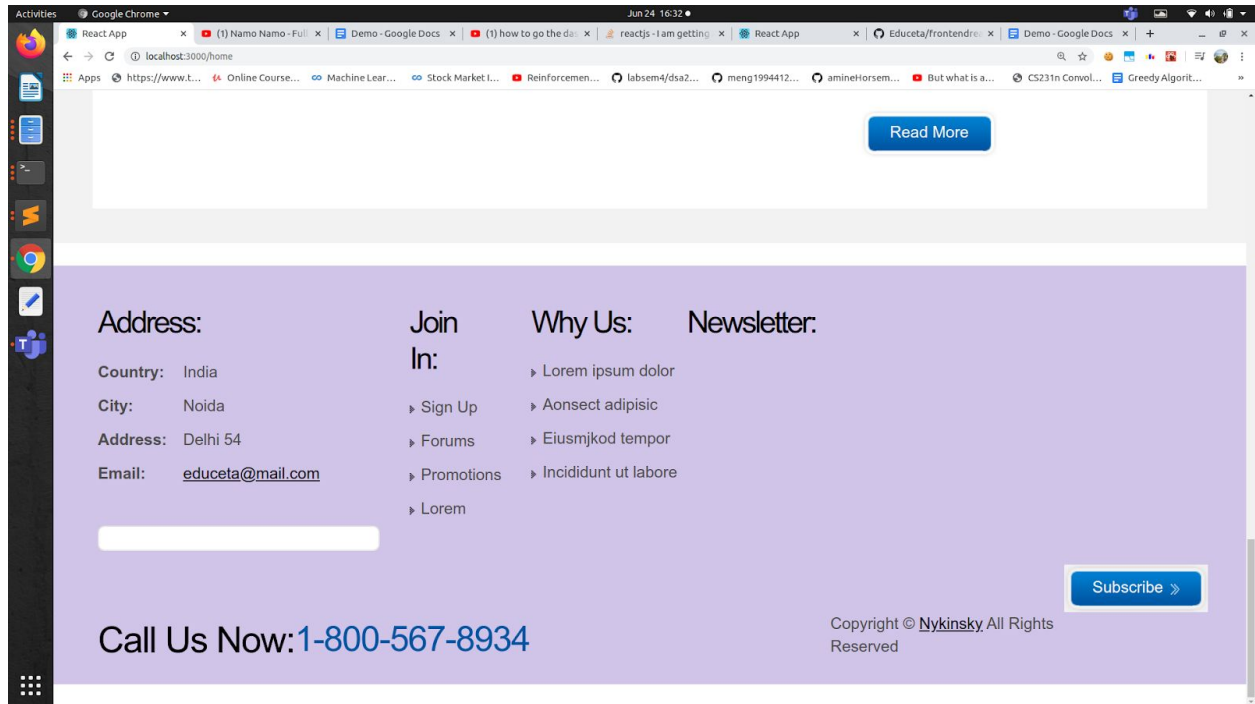


Fig :Homepage

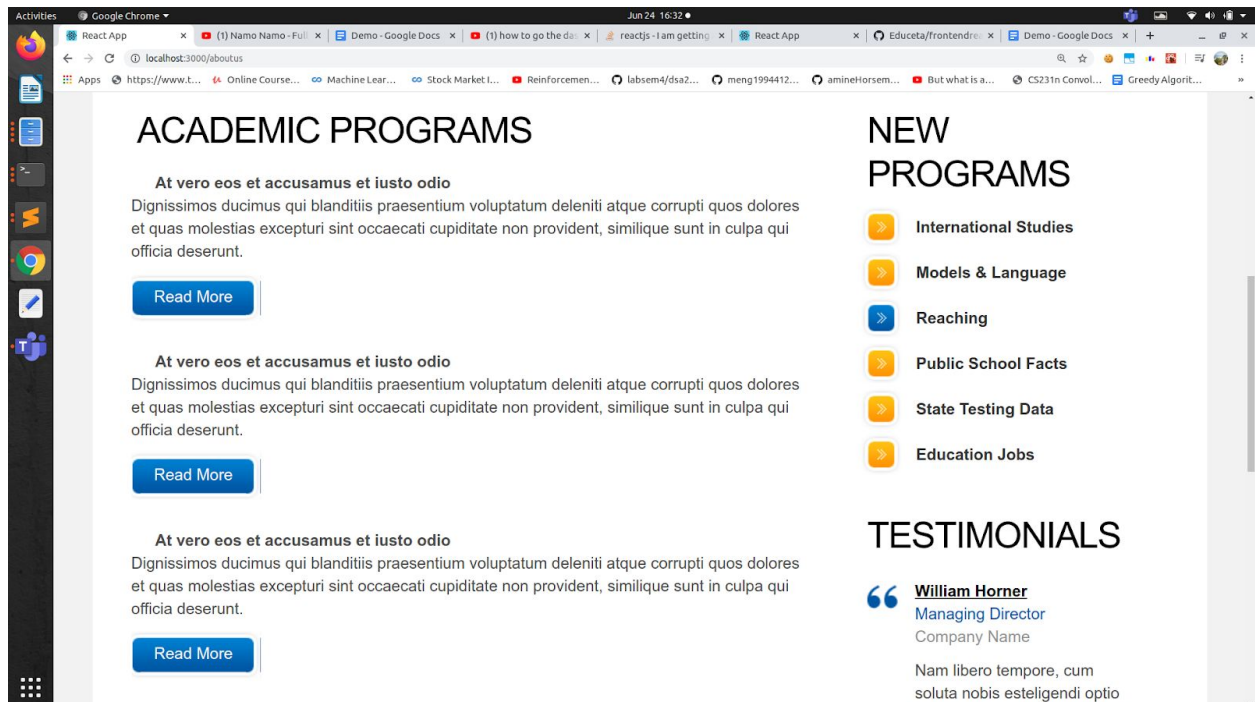


Fig : Course

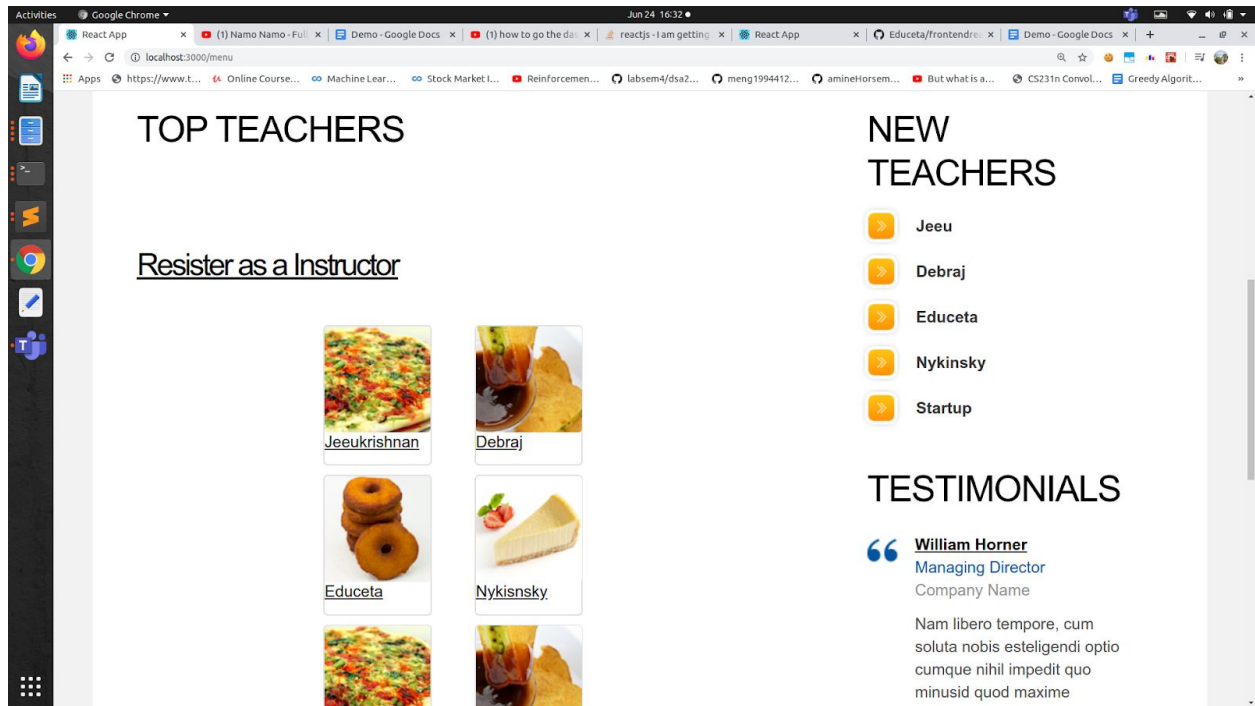


Fig : Teachers

The screenshot displays a registration form for teachers, overlaid on a blurred background of the same application. The form is contained within a teal-bordered box and includes the following fields:

- Pick an username
- Set a Password
- Your Highest education
- Your subject
- Instructor mobile no.
- Demo video link
- Your previous experience
- Select your resume:
  - Choose file
  - No file chosen

Fig : Register as a teacher

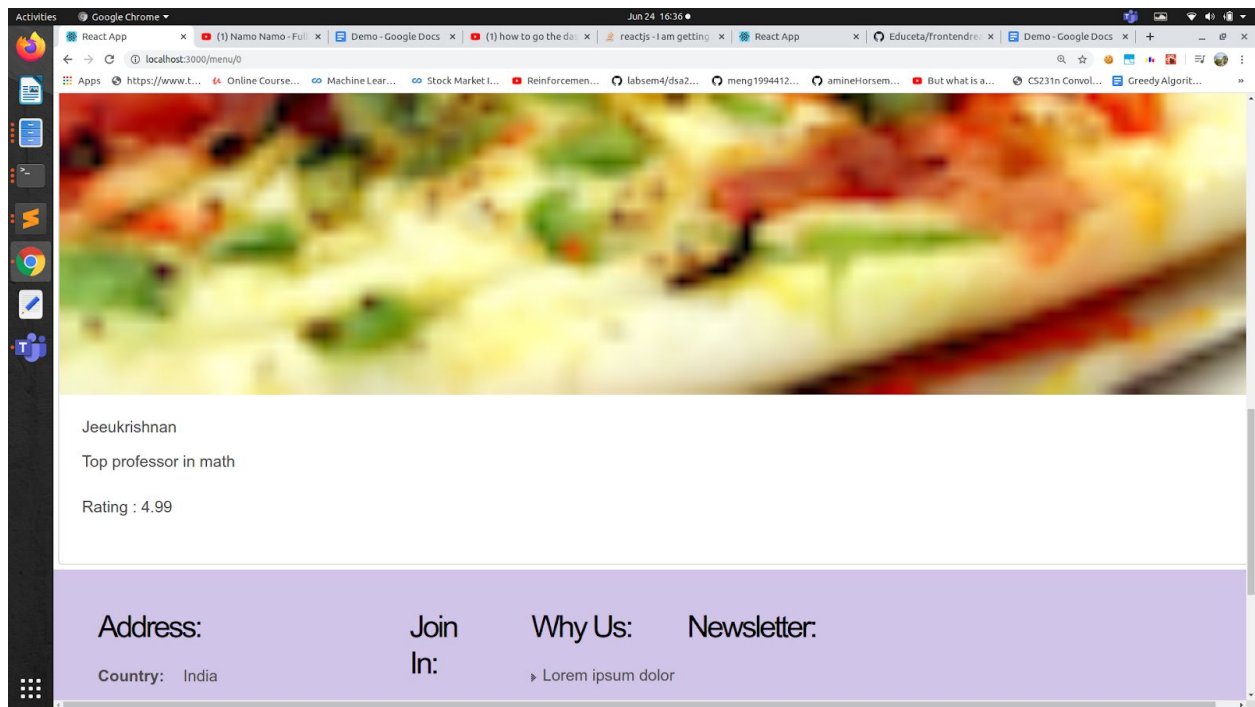


Fig : Details of Teacher with his photos

The screenshot shows a web browser window with the URL `localhost:3000/contactus`. The page has a dark sidebar on the left with various application icons. The main content area is divided into two sections. On the left, under the heading 'CONTACT FORM', there are three input fields: 'Name:', 'Email:', and 'Message:'. The 'Message:' field is a large text area. Below these fields is a blue 'Send' button. On the right, under the heading 'MISCELLANEOUS INFO', there is a paragraph of Latin text: 'Quia voluptas sit aspernatur aut odit aut fugit, sed uia consequuntur magni dolores eos qui ratione. Neque porro quisquam est, qui dolorem ipsum quia dolor sit amet, consectetur, adipisci velit, sed quia non. numquam eius modi tempora incidunt ut labore et dolore magnam aliquam quaerat voluptatem. Ut enim ad minima veniam, quis nostrum exercitationem ullam corporis suscipit laboriosam, nisi ut aliquid ex ea commodi consequatur.'

Fig Contact us

The screenshot shows a web browser window with the URL `localhost:3000/signup`. The page features a central teal-colored form with a white background. The form contains eight input fields, each with a label: 'Pick an username', 'Set a Password', 'Your class', 'Your required subject', 'Your mobile no.', 'Parents mobile no.', 'Your Budget', and 'Parents username'. At the bottom of the form is a teal button with the text 'SIGN UP' in white capital letters.

Fig : Student Rsgister

A screenshot of a web browser displaying a registration form titled "Parent Register". The form is centered on a light blue background with a dark blue header. The form fields are as follows:

- Email Address
- Pick an username
- Set a Password
- Your class
- Your required subject
- Your mobile no.
- Students mobile no.
- Your Budget
- SIGN UP**

Fig : Parent Register

A screenshot of a web browser displaying a login form titled "Login". The form is centered on a light blue background with a dark blue header. The form fields are as follows:

- Username**
- Password**
- LOGIN**
- SIGN UP**

Fig : Login

