



## Employee Performance For HR Analytics

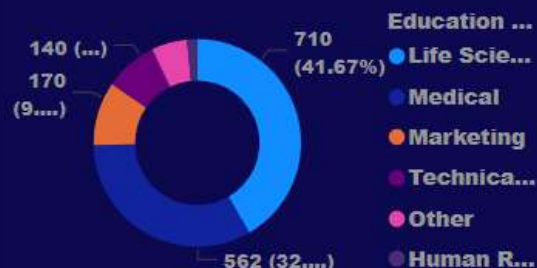
Total  
Employee's  
**2083**

Active  
Employee's  
**1704**

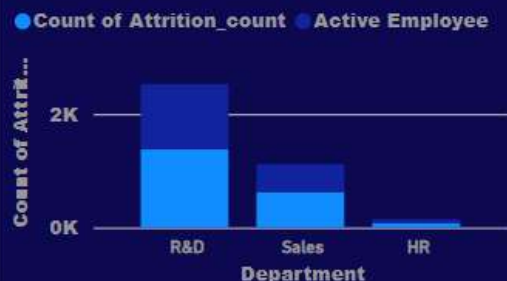
Attrition  
Count  
**379**

Average Age  
**37**

### Active Employee by Education Field



### Active Employees and Attrition count by Department




### Gender

- ☐ Female  
☐ Male

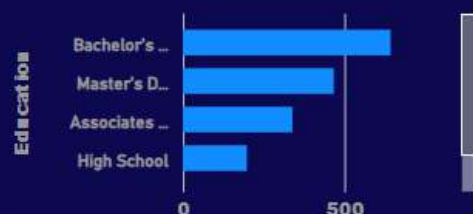
### Marital Status

- ☐ Divorced  
☐ Married  
☐ Single

### Performance Based Salary Hike



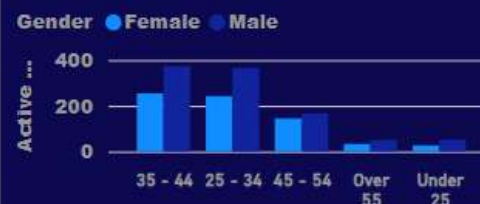
### Active Employee's by Education



### Performance Rating by Department



### Active Employee by CE\_age band and Gender



### Job Satisfaction Rating

Job Role	1	2	3	4	5
Healthcare Representative	33	25	52	59	
Human Resources	7	18	13	15	
Laboratory Technician	51	57	69	98	
Manager	26	24	37	47	
Manufacturing Director	34	41	65	50	
Total	302	326	496	580	