

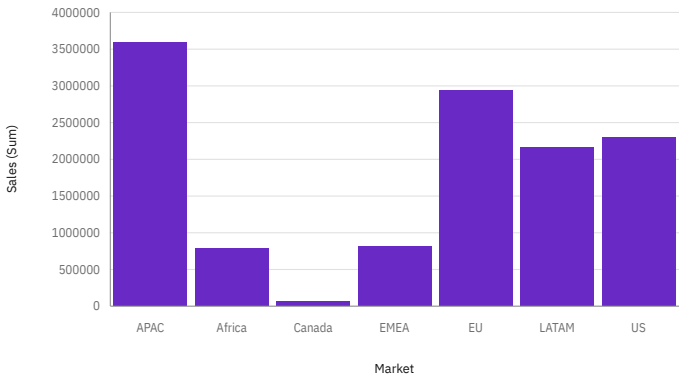
GLOBAL STORES

Contains market sales and profits across countries

Sales By Different Markets

- There are several sales happened through different markets .
- The APAC market has the highest sales comparing to the other markets. The Canada market has the lowest sales comparing to the other markets.
- The least sales were happened in the country of CANADA.

Sales by Market



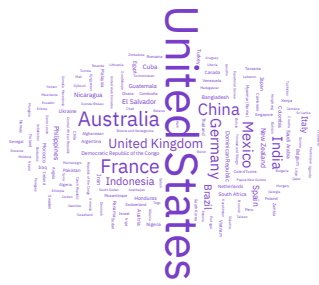
Sales Of Different Countries

- There were different countries did the sales all over the world .
- Most of the sales took place majorly in UNITED STATES.

Country sized by Sales

Sales (Sum)

150.51 2297200.86

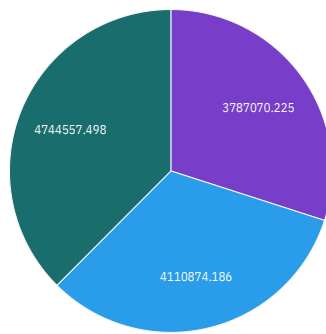


Sales of different category of products

- There are 3 different category of products in the products.
- The majority of products that were sold were in the category of TECGNOLOGY
- The category of OFFICE SUPPLIES have the least sold products.

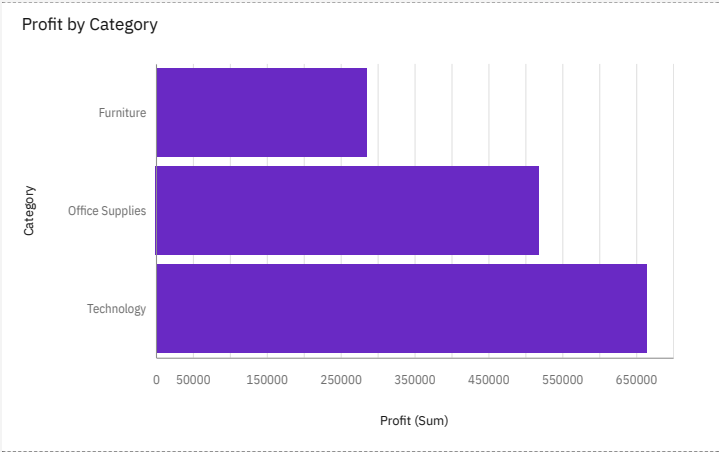
Sales by Category

Category
Office Supplies Furniture Technology



Profits Of Different Markets In Different Categories

- There were 3 different categories of sales in the market .
- The category of technology have the most profits comparing to the other 2 categories.
- The category of furniture have the least profit comparing to the other 2 categories.



Sales Of Different Sub-Categories

- There are several sub-categories
- Each sub-category has a different sale percentage .
- Highest sub-category named PHONES has the highest sales comparing to the other sub-category sales.

Sales by Sub-Category

