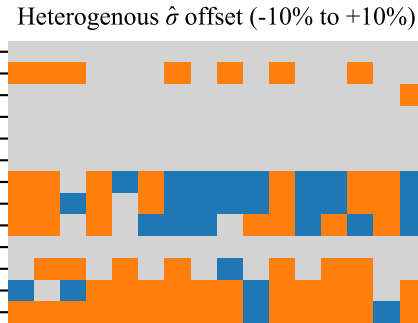

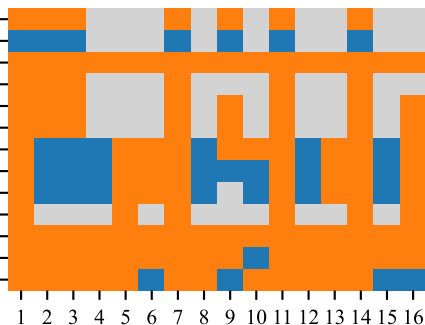
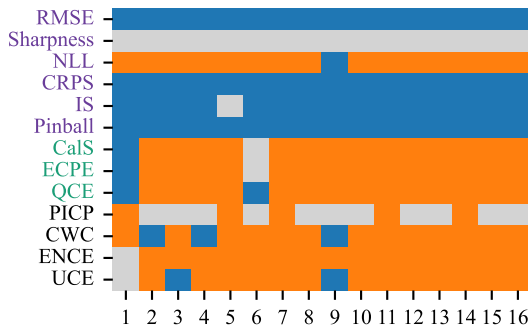


Constant  $\hat{\sigma}$  offsetHeterogenous  $\hat{\sigma}$  offset (-10% to +10%)Constant  $\hat{y}$  offsetHeterogenous  $\hat{\sigma}$  and  $\hat{y}$  offset (-10% to +10%)

Relative change in metric value

■ < -3 %   
 ■ -3 % to 3 %   
 ■ > 3 %

Dataset (ID)