



Formação Power BI Analyst

Desafio de Projeto da DIO

Sales Report

Selecione a data

01/09/2013



01/12/2014



118,73 Mi

Total de vendas

1,13 Mi

Unidades vendidas

9,21 Mi

Soma de descontos

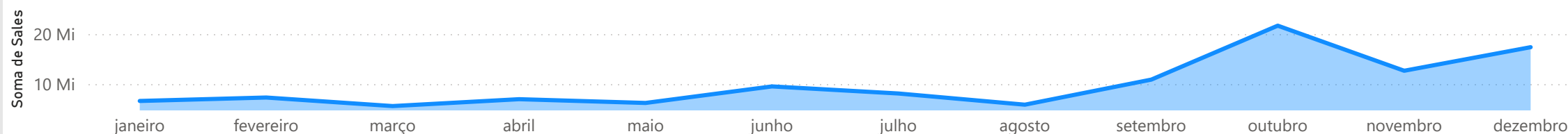
127,93 Mi

Soma de Gross Sales

101,83 Mi

Soma de COGS

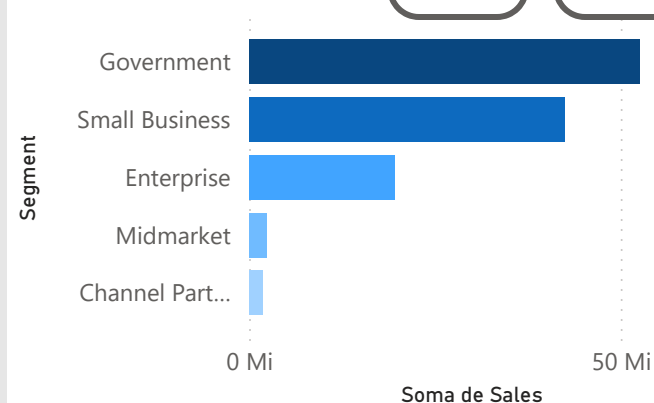
Soma de Sales por Mês



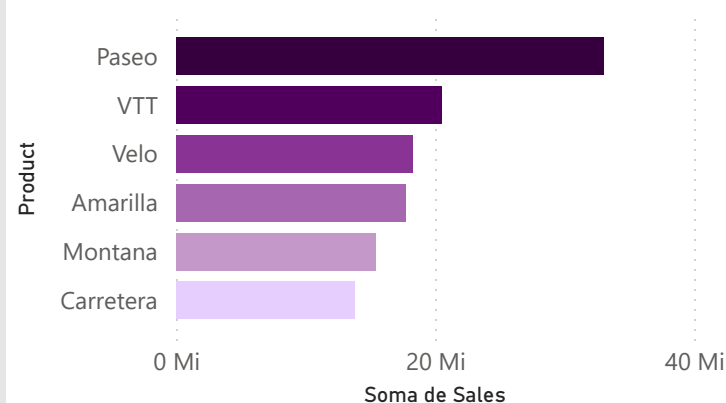
Sales X Segment

Bar Chart

Pie Chart



Sales X Product



Sales X Country

Map Chart

Bar Chart





Formação Power BI Analyst

Desafio de Projeto da DIO

Report de Lucro Detalhado

2013

2014

Ano

2014

Country

Soma de Profit
16.893.702,26

2013
3.878.464,51

2014
13.015.237,75

Canada
2.725.557,11

France
2.969.688,61

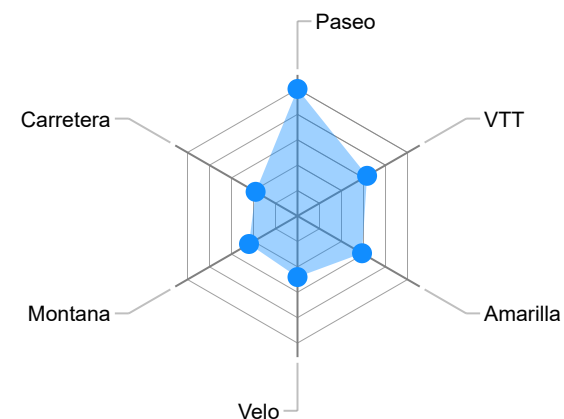
Germany
2.562.169,35

Mexico
2.314.852,85

United States of Ame...
2.442.969,84

Soma de Lucro por Produto

● Soma de Profit



Soma de Profit por Segment

Government

Small Business

Channe... M...

Soma de Profit por Trimestre

● Aumentar ● Diminuir ● Total

