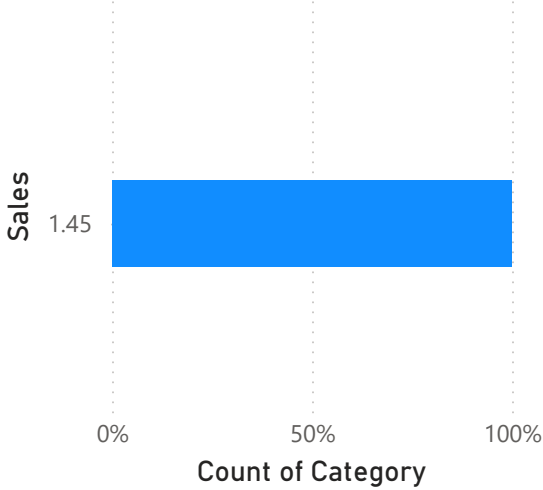
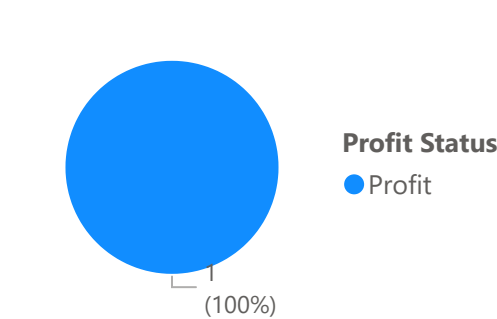


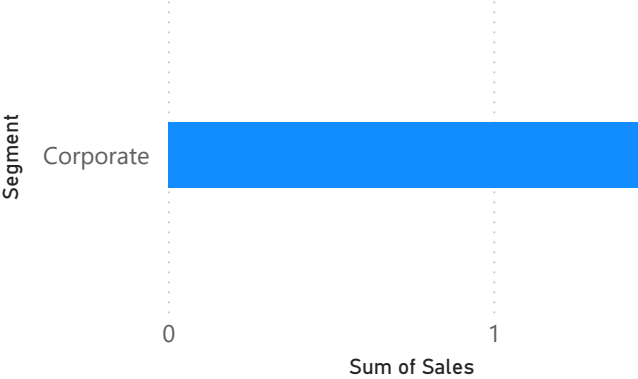
Count of Category by Sales



Count of Order Date by Profit Status



Sum of Sales by Segment



Sales, Profit Status

- ✓ ☐ 0.44
- ✓ ☐ 0.56
- ✓ ☐ 0.84
- ✓ ☐ 0.85
- ✓ ☐ 0.88
- ✓ ☐ 0.90



Sum of Sales by Profit Status

1.45