

Overall Response Time Summary

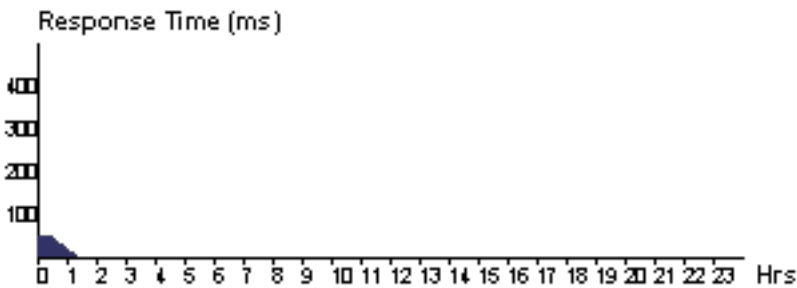
	Avg (ms)	Min (ms)	Max (ms)
Overall response time:	130.50	35.94	610.11
Data Center processing time:	0.38	0.01	1.43

Response Time by Region

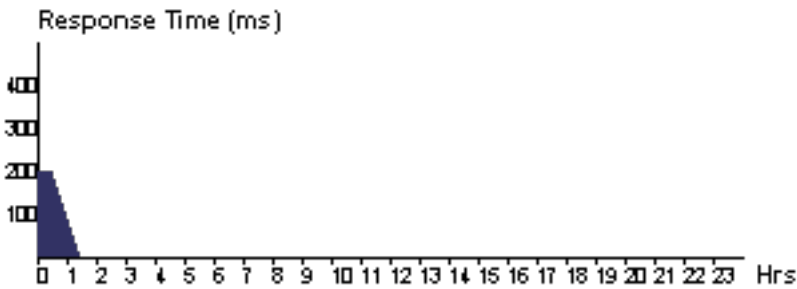
Userbase	Avg (ms)	Min (ms)	Max (ms)
UB1	50.24	35.94	63.49
UB2	200.28	139.25	253.17
UB3	299.64	241.61	367.61
UB4	497.74	390.11	610.11
UB5	499.00	405.05	605.12
UB6	201.35	158.11	245.12

User Base Hourly Response Times

UB1

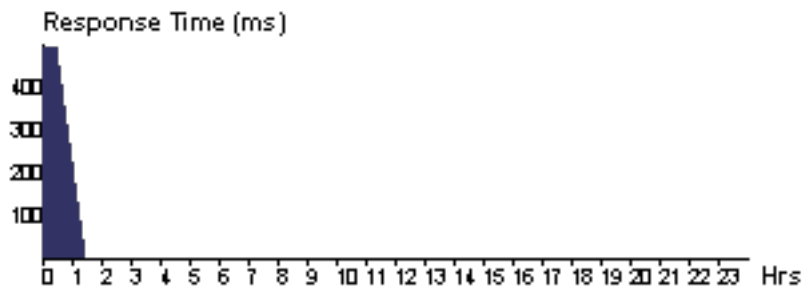
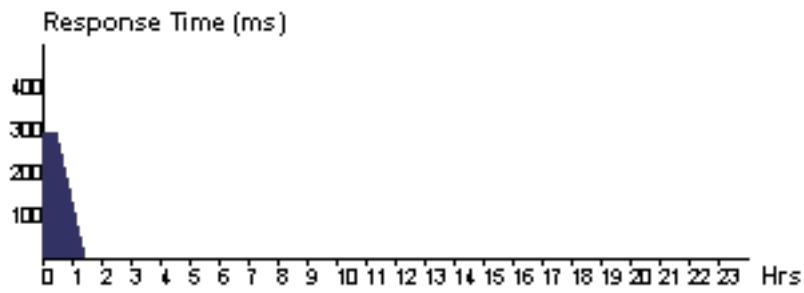


UB2

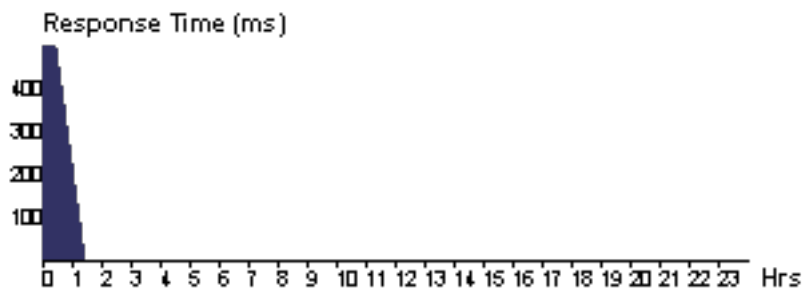


UB3

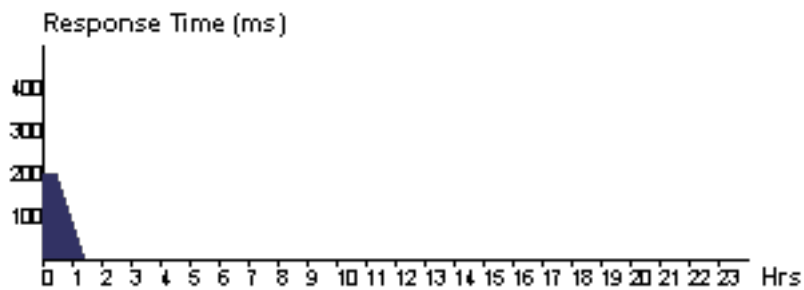
UB4



UB5



UB6



Data Center Request Servicing Times

Data Center	Avg (ms)	Min (ms)	Max (ms)
DC1	0.38	0.01	1.43

Data Center Hourly Average Processing Times

DC1

Data Center Hourly Loading

DC1



Cost

Total Virtual Machine Cost (\$):	0.51
Total Data Transfer Cost (\$):	1.67
Grand Total: (\$)	2.18

Data Center	VM Cost \$	Data Transfer Cost \$	Total \$
DC1	0.51	1.67	2.18