


# NEW HIACE

DELIVERING EFFICIENCY



TOYOTA

*Move your world*



# 01 TAILORED FOR TRANSPORT. CRAFTED FOR COMFORT.

Welcome to a world of redefined mobility. The new Hiace introduces a seamless balance of power, efficiency and comfort, where its fresh design and high performing functionality embody pure transportation excellence that surpasses expectations.

## Annular Frame Structure

A specially developed cabin structure that provides protection to the passengers and improves vehicle rigidity.

## Front Power Window

Wind the windows up and down hassle-free at the touch of a button.

## Side Mirrors and Wide-Angle Mirrors

Offers the driver a clear view to check blind spots for added ease and safety.



## Daytime Running Lights (DRL)

Increases visibility of the vehicle to others on the road during the day.





# 02 EXTERIOR

Sleek as it is functional. The new Hiace adopts a robust build and glossy exterior, complete with painted front and rear bumpers and sophisticated chrome furnishings.



## ■ 6.4m Turning Radius

Experience smooth turns and easily manoeuvre the vehicle through tight spaces.



## ■ Chrome Grille

Distinctive chrome grille that exudes a premium and refined feel.



## ■ Multi-reflector Headlamps

Provides enhanced illumination on the road by maximising use of emitted light.



## ■ Halogen Front and Rear Fog Lamps

Enhances visibility for driver in adverse weather or low-light conditions.





■ **16" Rims with Steel Caps**

16" rims that combine aesthetics and durability, providing the most stable drives.



■ **Power Adjustable and Foldable Side Mirror**

Optimises field of view to ensure proper visibility when driving.



# 03 INTERIOR

Within the new Hiace, comfort is second to none. The spacious 10-seater interior is intuitively designed and offers a suite of features, setting the standard for transportation vehicles.



## ■ Overhead Storage

Maximises interior space for convenient storage access.



## ■ Sunglasses Compartment

Built-in functionality for convenient storage of sunglasses and other small items.





**■ 2x Power Outlets**  
Available power outlets for passengers to easily charge their devices.

**■ RFID**  
Enjoy a seamless and secure driving experience with RFID technology.



# 04 PERFORMANCE

When it comes to performance, the new Hiace doesn't cut corners. With a powerful new engine and exceptional stability that provides a heightened sense of control, it delivers in every aspect to meet all your logistics needs.



## ■ MacPherson Strut Front Suspension

Delivers optimised stability for smooth comfort on all road conditions.



## ■ Leaf Spring Rigid Axle Suspension

Leaf springs provide better load-carrying capability, while keeping passenger comfort at the forefront.



## ■ 6-speed Automatic with Sequential Shift

The first and only automatic window van in Malaysia, with a 6-speed automatic transmission that makes transporting loads easy.

## Engine

**2.8** LITRE

**177** PS  
Maximum power

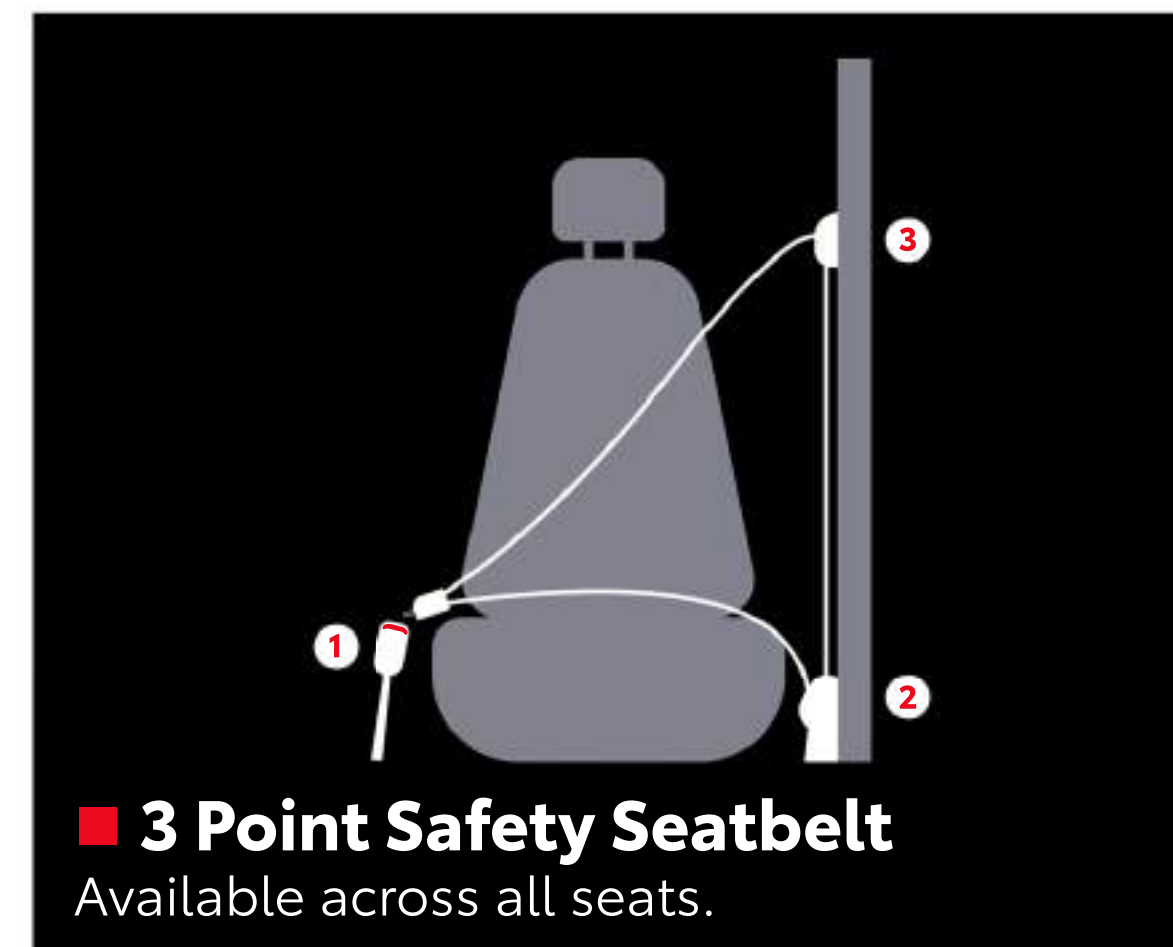
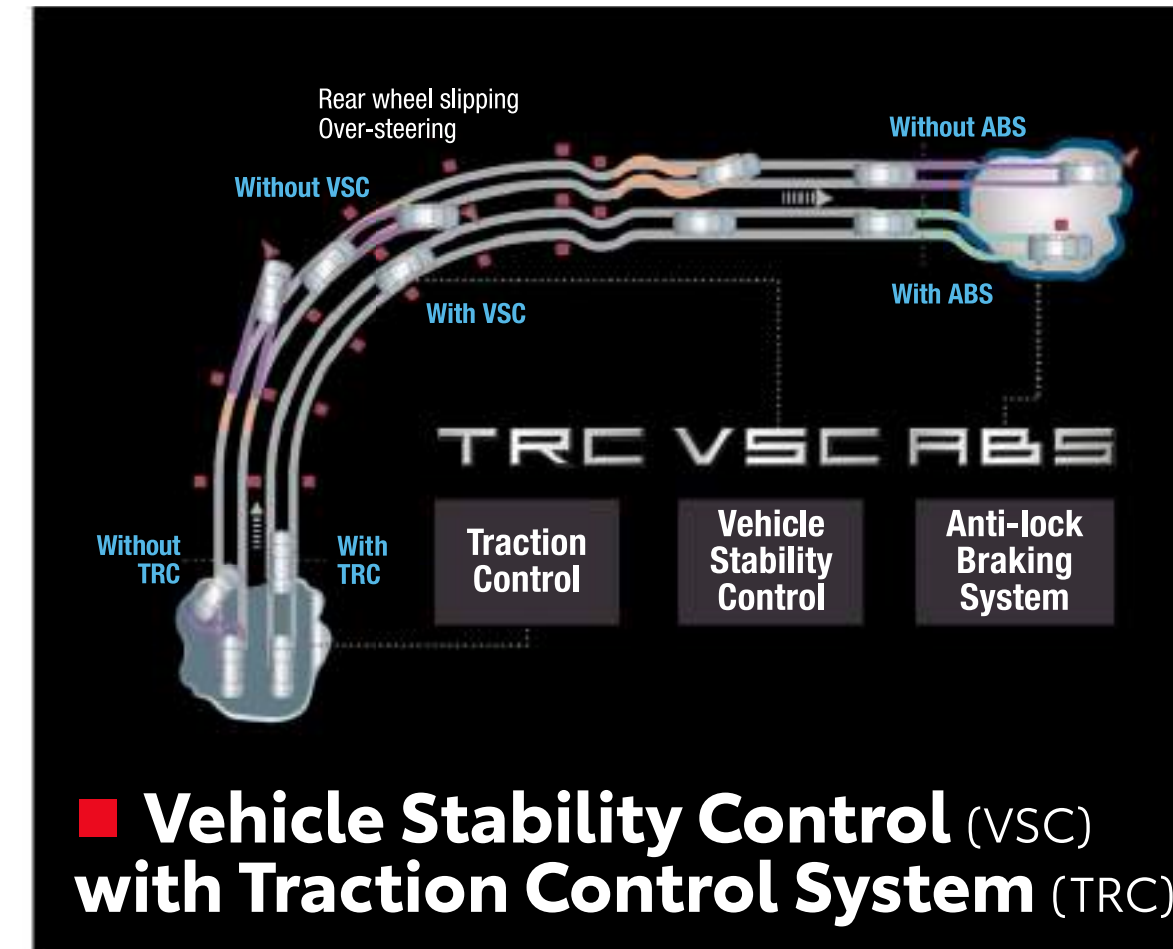
**450** Nm  
Maximum torque





# 05 SAFETY & SECURITY

Safety is in our DNA. Equipped with advanced safety and security features, the new Hiace is engineered to provide peace of mind, ensuring you're well-protected on every trip.



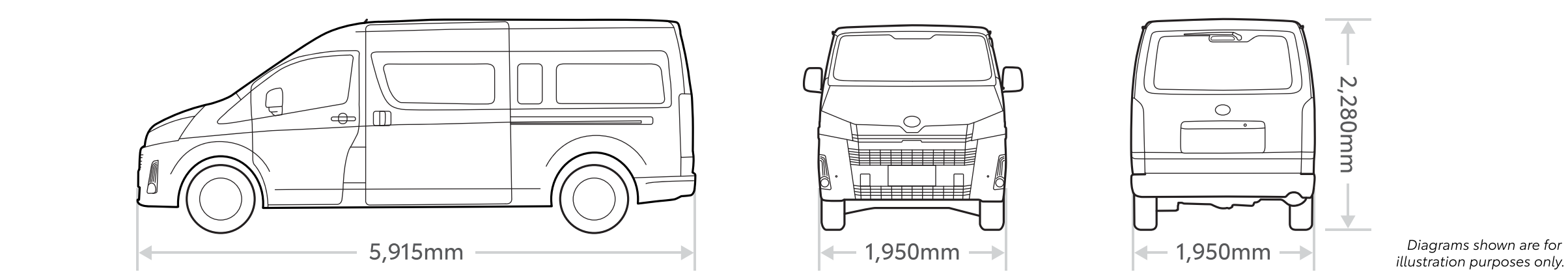


# SPECIFICATIONS


VARIANT			PASSENGER VAN 2.8 TURBO DIESEL	
ENGINE				
Model			1GD-FTV	
Type			4-cylinder, In-line, Turbo Diesel	
Displacement		cc	2,755	
Max. Output		(PS) / rpm	177 / 3,400	
Max. Torque		Nm / rpm	450 / 1,600 - 2,400	
TRANSMISSION				
Type			6-speed Automatic with Sequential Shift	
CHASSIS				
Suspension		Front / Rear	MacPherson Strut / Leaf Spring Rigid Axle	
Brakes		Front / Rear	Ventilated Disc	
Steering		Type	Power Assisted Rack & Pinion	
Tyres & Rims			235 / 65R16C, Steel with Cap	
Spare Tyre & Rim			235 / 65R16C, Steel	
Min. Turning Radius		(m)	6.4	
Seating Capacity			10 (including driver)	
MEASUREMENTS				
Overall	Length	(mm)	5,915	
	Width	(mm)	1,950	
	Height	(mm)	2,280	
Wheelbase		(mm)	3,860	
Weight		Kerb / Gross (kg)	2,550 / 3,500	
Tread		Front / Rear (mm)	1,680 / 1,670	
Min. Ground Clearance		(mm)	177	
Fuel Capacity		(Litre)	70	
EXTERIOR FEATURES				
Headlamps	Type		Halogen	
	Headlamp Leveling		Manual	
Daytime Running Lights (DRL)			With	
Fog Lamps		Front / Rear	With / With	
Rear Combination Lamps			Bulb Type	
Turn Signal Lamp			Bulb Type	
Bumper			Body Colour	
Wing Mirror			Power Adjustable & Foldable	
Grille			Chrome	
Wiper		Front / Rear	With / With	
INTERIOR FEATURES				
Meter Panel	Type		Analog Meter Panel	
	Multi-Information Display (MID)		Monochrome	
Audio System		Type	7" Display Audio	
		Speakers	2 Speaker	
Air Conditioner		Front & Rear	With	

VARIANT			PASSENGER VAN 2.8 TURBO DIESEL		
INTERIOR FEATURES					
Accessory Power Outlet			With		
Front Digital Video Recorder (DVR)			With		
Power Windows			With (Front)		
Storage	Glove Box		With		
	Overhead Compartment		With		
Sliding Door Step Lamp			With		
Seat Material			Fabric		
Front Seat	Driver / Passenger		6-way Adjustable / 4-way Adjustable		
Rear Seat	Type		Recline with Headrest		
RFID			With		
SAFETY					
Reverse Camera			With		
Vehicle Stability Control (VSC)			With		
Anti-lock Braking System (ABS)			With Electronic Brakeforce Distribution (EBD) & Brake Assist (BA)		
Parking Sensor			With		
SRS Airbags			3		
Seatbelts	Front		3-point ELR x 2		
	Rear		3-point ELR x 8		
Emergency Exit			With (With Glass Break Hammer)		
SECURITY					
Toyota Premium Security & Solar Film			With		
Vehicle Telematics System (VTS)			Optional		
Rear Driving Recorder (DVR)			Optional		
Security System			Immobiliser with Horn Alarm		


\*Functions availability may vary depending on smartphones. For details, please contact your nearest Toyota showroom.



- UMW Toyota Motor reserves the right to alter any details of specifications and equipment without notice.
- Details of specifications and equipment are also subject to change to suit local conditions and requirements.
- Vehicle and specifications in this catalogue may vary from models available locally.
- Vehicle body and accessory colours might defer slightly from the printed photos in this catalogue.
- Optional accessories are available at extra cost.
- All images used are for illustrative purposes.



**TOYOTA**  
CAPITAL SERVICES



**5 YEARS WARRANTY**

5 years warranty from the date of first registration or 150,000 km travelled, whichever occurs first. Terms and conditions apply.

For Your Auto-Financing Needs





*Move your world*