

Total Revenue ⓘ

\$2.08M

Total Expenses ⓘ

\$2.19M

26% Loss

No of Department ⓘ

10

See Details

Total Staff ⓘ

19

See Details

Patients ⓘ

See Details



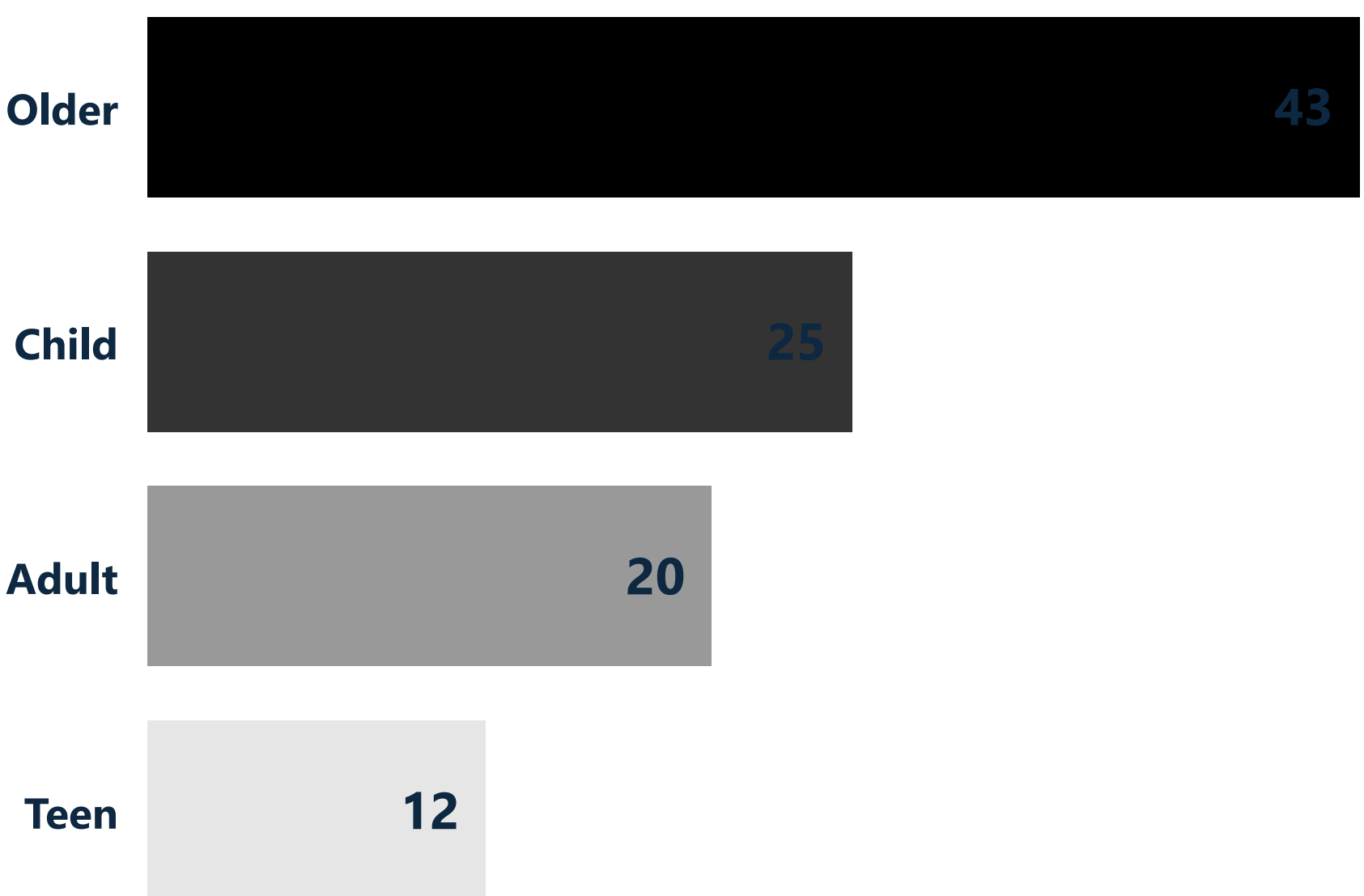
Unchanged  
26%

Deteriorat...  
14%

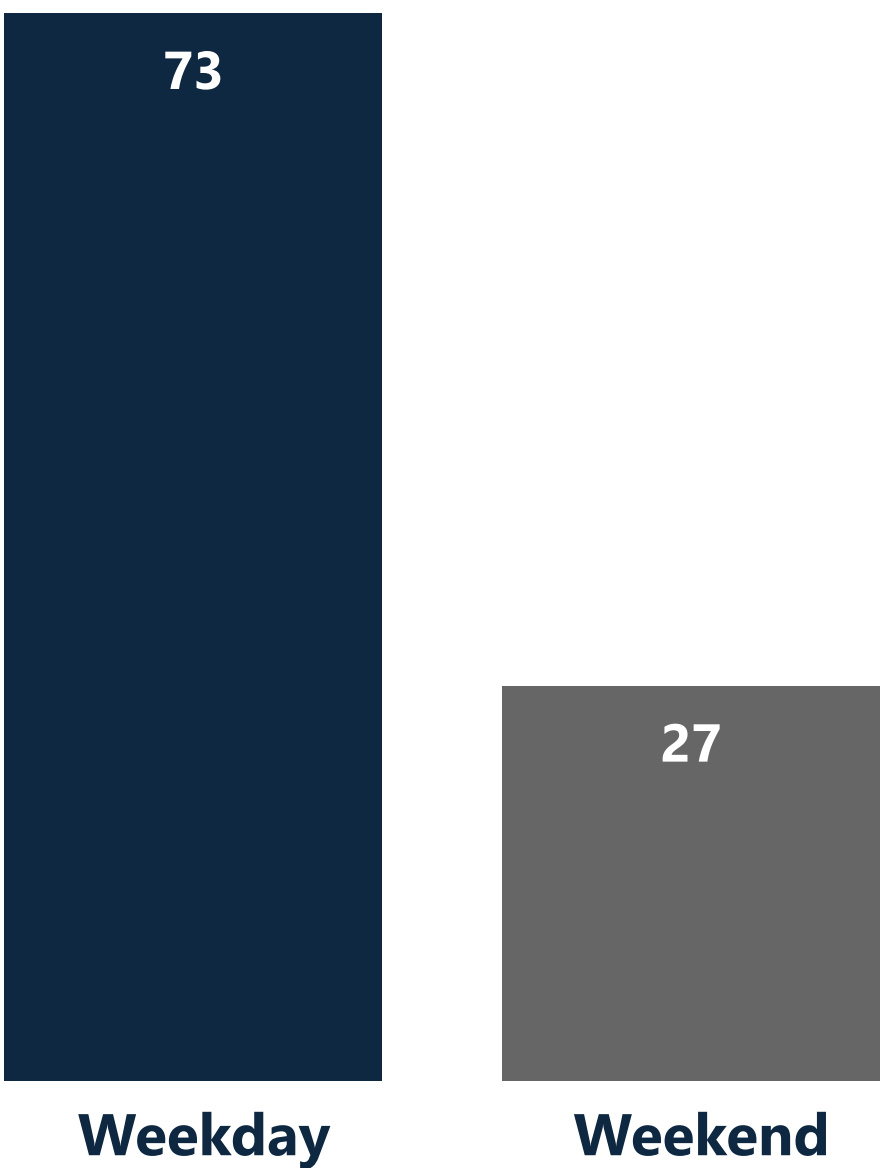
Improved  
32%

Recovered  
28%

No. Patients by Age Group ⓘ



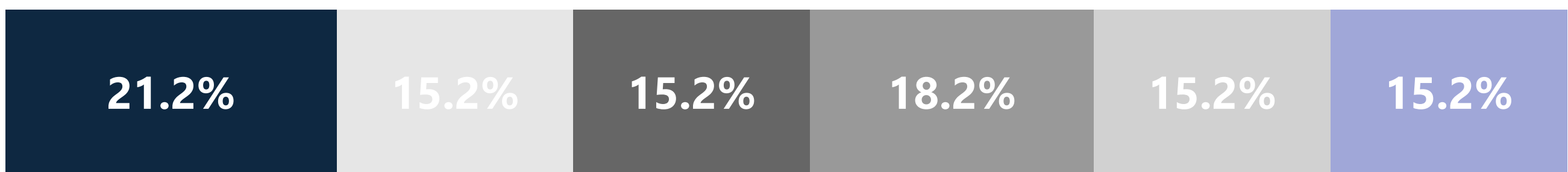
No. of Patients by Week Type ⓘ



Top Treatments ⓘ

See Details

29







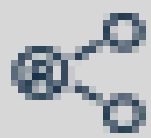


● Chicken Pox ● Epilepsy ● Hypertention ● Lymphoma ● Multiple Sclerosis ● Tumor

The Darkest BLUE on the Scale denotes  
HIGH STAY TIME on the Age-Group

Select Avg.StayTime

	Race	Adult	Child	Older	Teen
▲					
African					
Asian					
Caucasian					
Hispanic					
Middle Eastern					
Native American					
Pacific Islander					



Staff Details

Click on any of the below names to switch view

- Emily Carter

S001
- Jessica Miller

S002
- Robert Hughes

S003
- Angela Martinez

S004
- Marcus Chen

S005
- Liam O'Connor

S006
- Emily Taylor

S007
- Priya Singh

S008
- Laura Garcia

S009
- David Wilson

S010



David Wilson

Male

BLS

Certifications

Emergency

Department

25

Avg Consultation Time (mins)

Technician

Role

16

Avg. Workdays

96

No of Patients Treated



Rating Score



This visual does not support exporting.


Recent Activities

Patient_ID	Name	Condition	Medication	Status
P0005	Patient_5	Skin Cancer	No	Improved
P0002	Patient_2	Car Accident	Yes	Improved
P0042	Patient_42	Heart Attack	Yes	Deteriorated

Appointment Details

Next Appointment Schedule

10/6/2024



i

25

25% --Common conditions: Acne, sports iniuries. common cold

Teen

12

12% --Common condition : Chicken Pox, Car accident, mouth Diseases

Adult

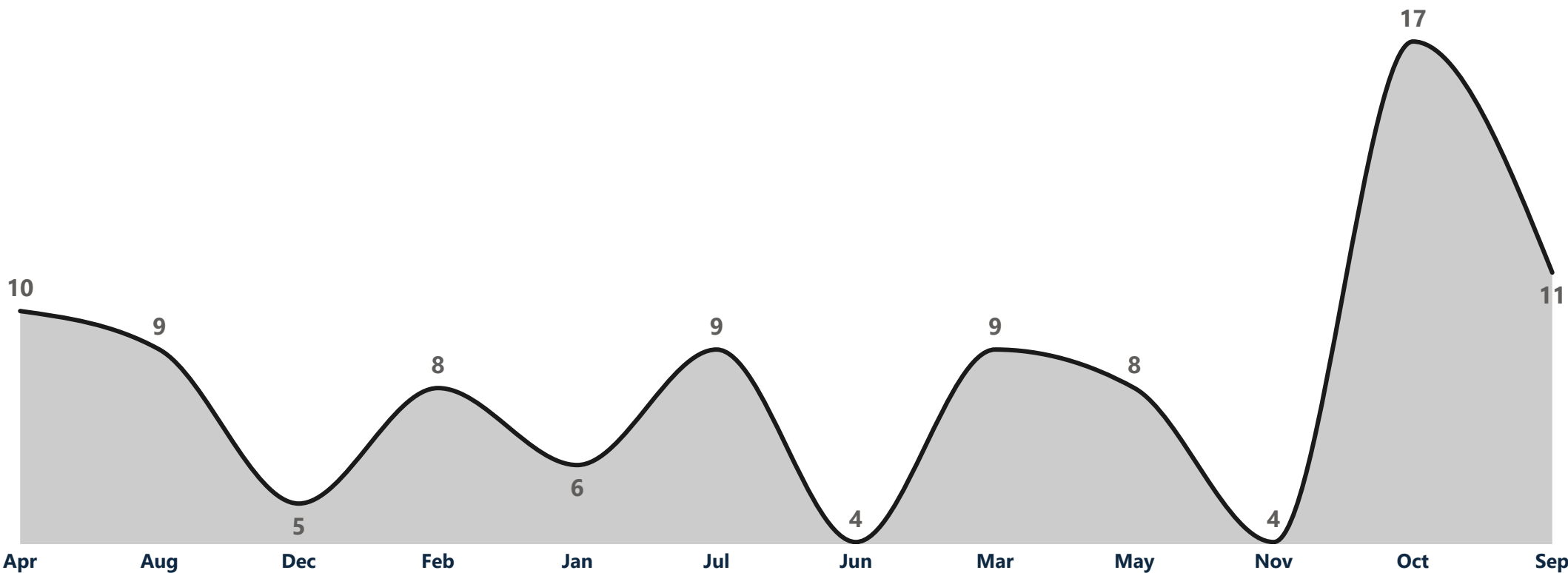
20

20% -- Common condition: Lymphoma, Multiple Sclerosis, Peptic Ulcer

Older

43

43% -- Common condition: pneumonia, Prostrate cance, Scoliosi



Total Admitted

90

Male

51%



Female

49%



Avg. Days stayed

10

Avg. Satisfaction Score

2.7

Patients Management 

i

Search









Filter

ID	Name	Race	Age Group	Medical_History	Last Visit	Next Visit	Condition	Status
P0010	Patient_10	Caucasian	Child	Anemia	10/25/2023		Multiple Sclerosis	Improved
P0022	Patient_22	Middle Eastern	Older	Anemia	2/27/2023		Tendoritis	Recovered
P0038	Patient_38	Asian	Adult	Anemia	4/24/2023		Scoliosis	Unchanged
P0041	Patient_41	Middle Eastern	Older	Anemia	11/28/2023	1/17/2025	Chicken Pox	Improved
P0050	Patient_50	Asian	Older	Anemia	1/14/2023		Multiple Sclerosis	Unchanged



# Smart MediCare Inventory Management Overview



Stock Count

6978

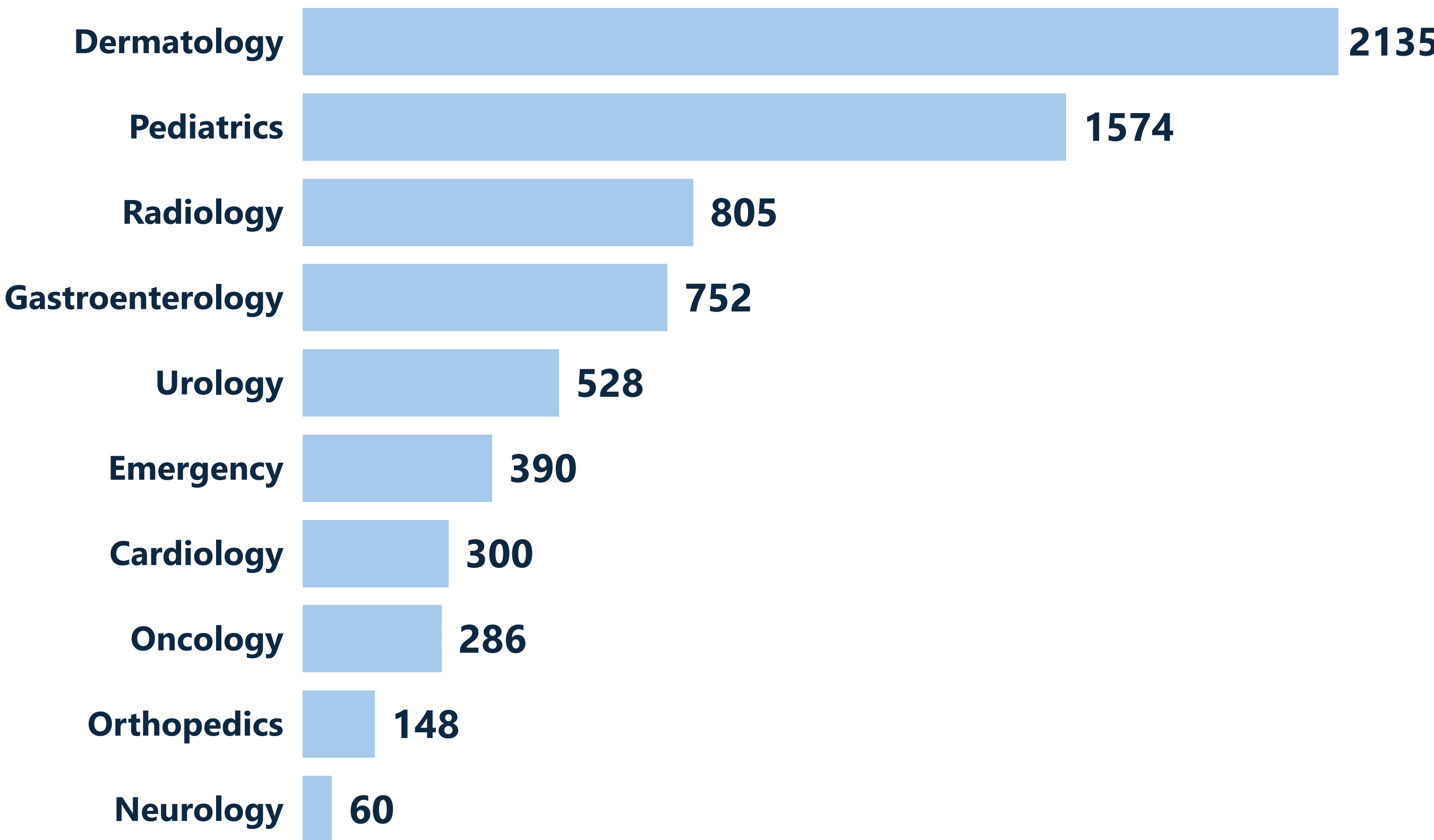
Stock Category

6

Due Restock

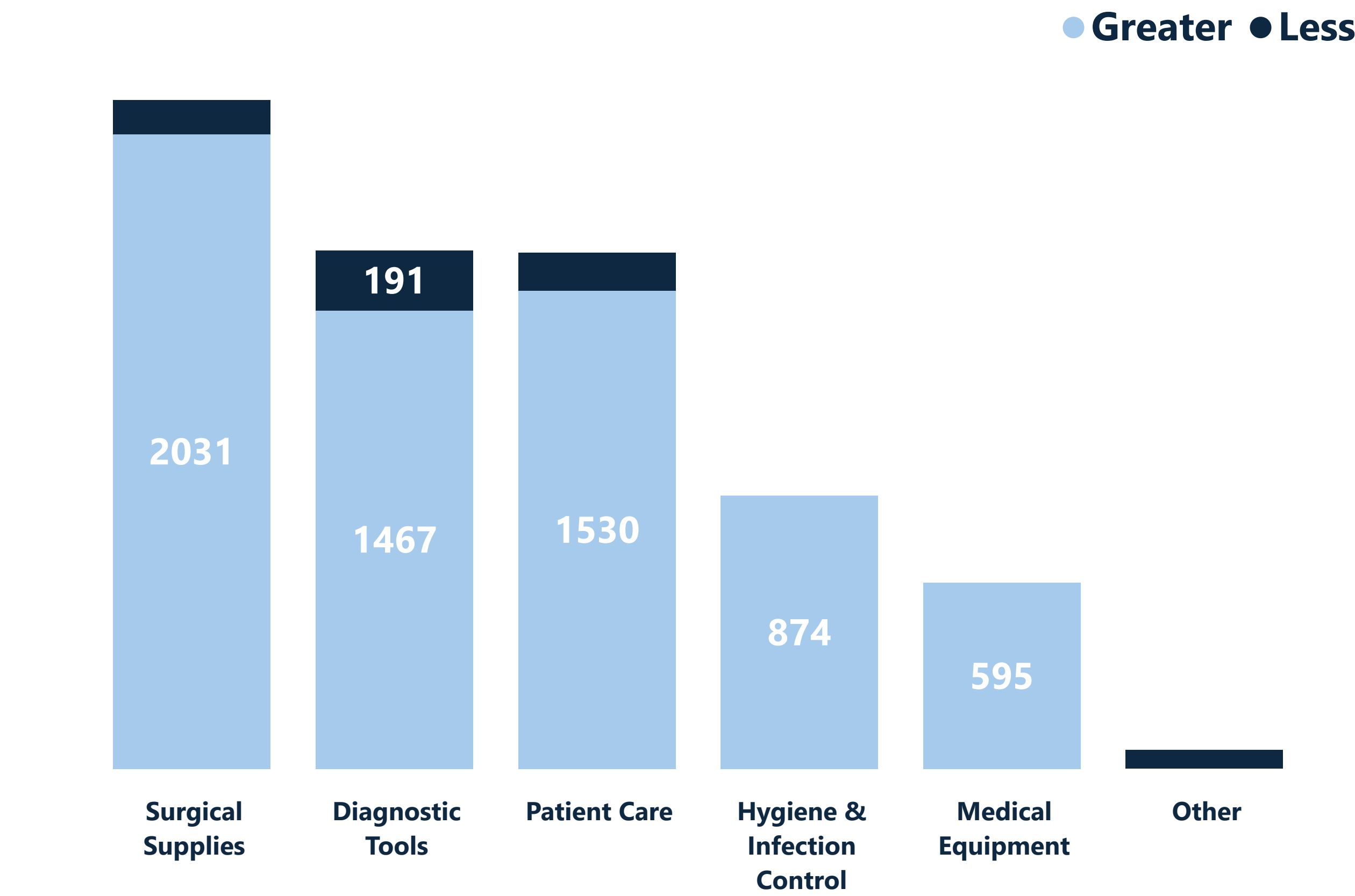
8

## Available stock by Department



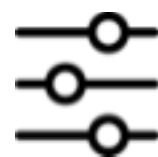
## Stock Level Analysis by Category

Comparison of Items Greater and Less Restock Level








## Equipment Management

Search

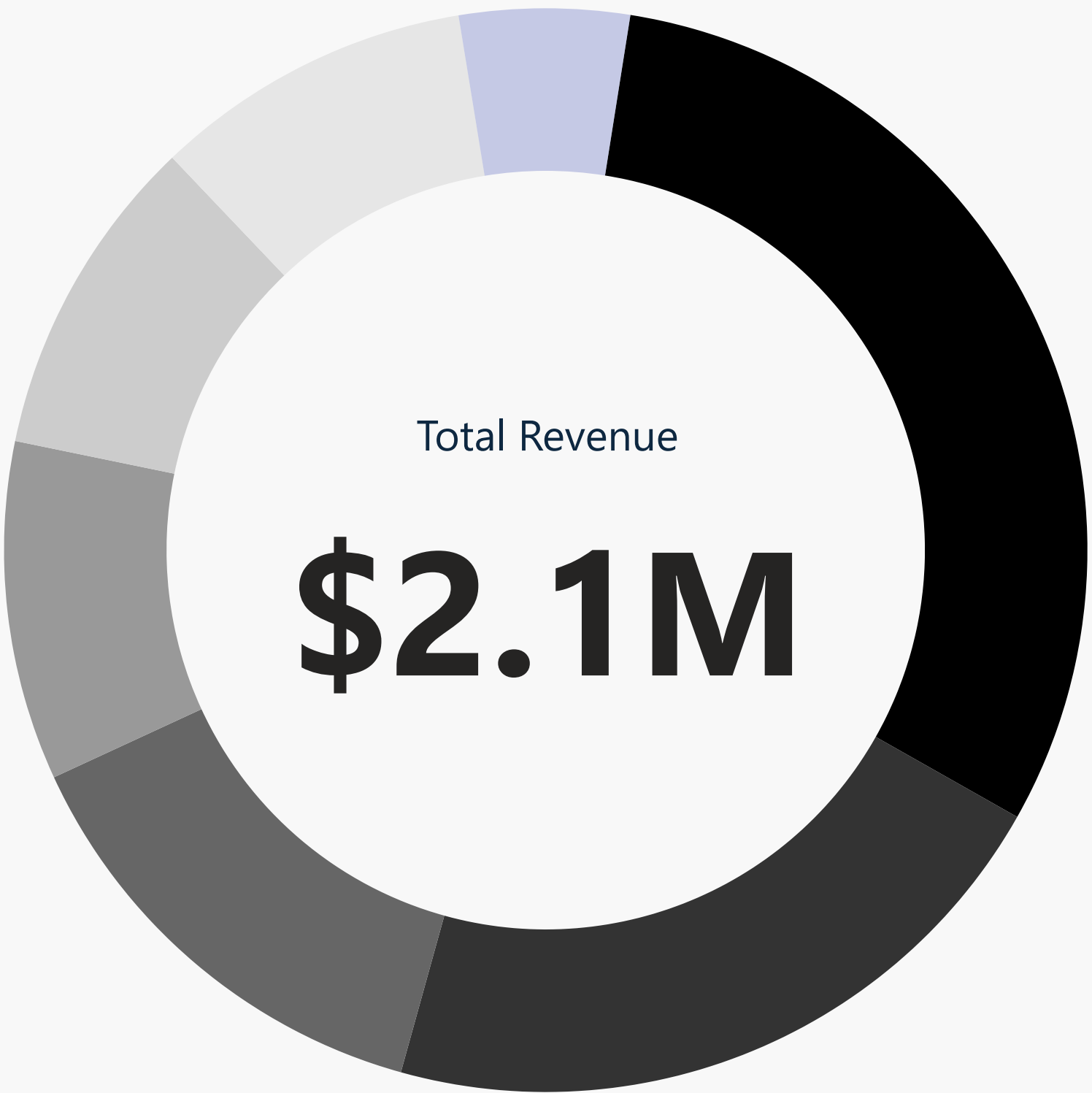


ID	Equipment	Utilization Rate (%)	Last Maintenance	Next Maintenance	Avg Downtime (hrs)	Condition
I003	Anesthesia Machine	69.9	8/4/2022	10/16/2023	5	Good
I010	Anesthesia Machine	69.9	8/4/2022	10/16/2023	5	Good
I013	Anesthesia Machine	69.9	8/4/2022	10/16/2023	5	Good
I014	Anesthesia Machine	69.9	8/4/2022	10/16/2023	5	Good
I015	Anesthesia Machine	69.9	8/4/2022	10/16/2023	5	Good
I028	Anesthesia Machine	69.9	8/4/2022	10/16/2023	5	Good
I020	Autoclave	27.7	9/8/2022	9/11/2024	10	Good
I022	Autoclave	27.7	9/8/2022	9/11/2024	10	Good
I020	Blood Pressure Monitor	98.5	6/10/2023	12/23/2024	7	Needs Repair





Revenue

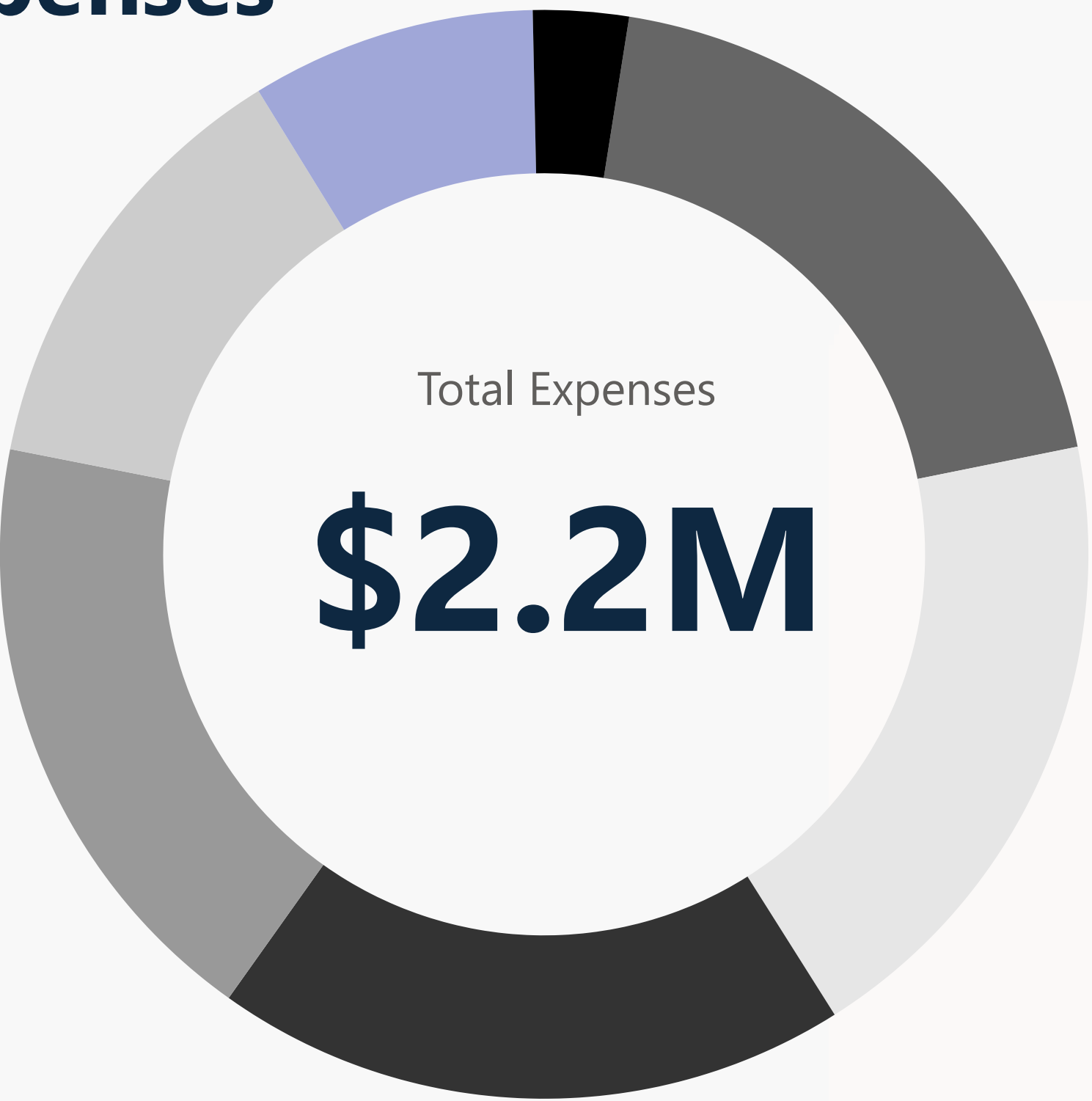


Overview

Break Down of Profit by Department (2023)

Cardiology	\$300,060.66
Dermatology	\$436,191.84
Emergency	\$196,197.06
Gastroenterology	\$137,307.05
Oncology	\$135,483.77
Orthopedics	\$143,755.54
Pediatrics	\$72,119.73

Expenses

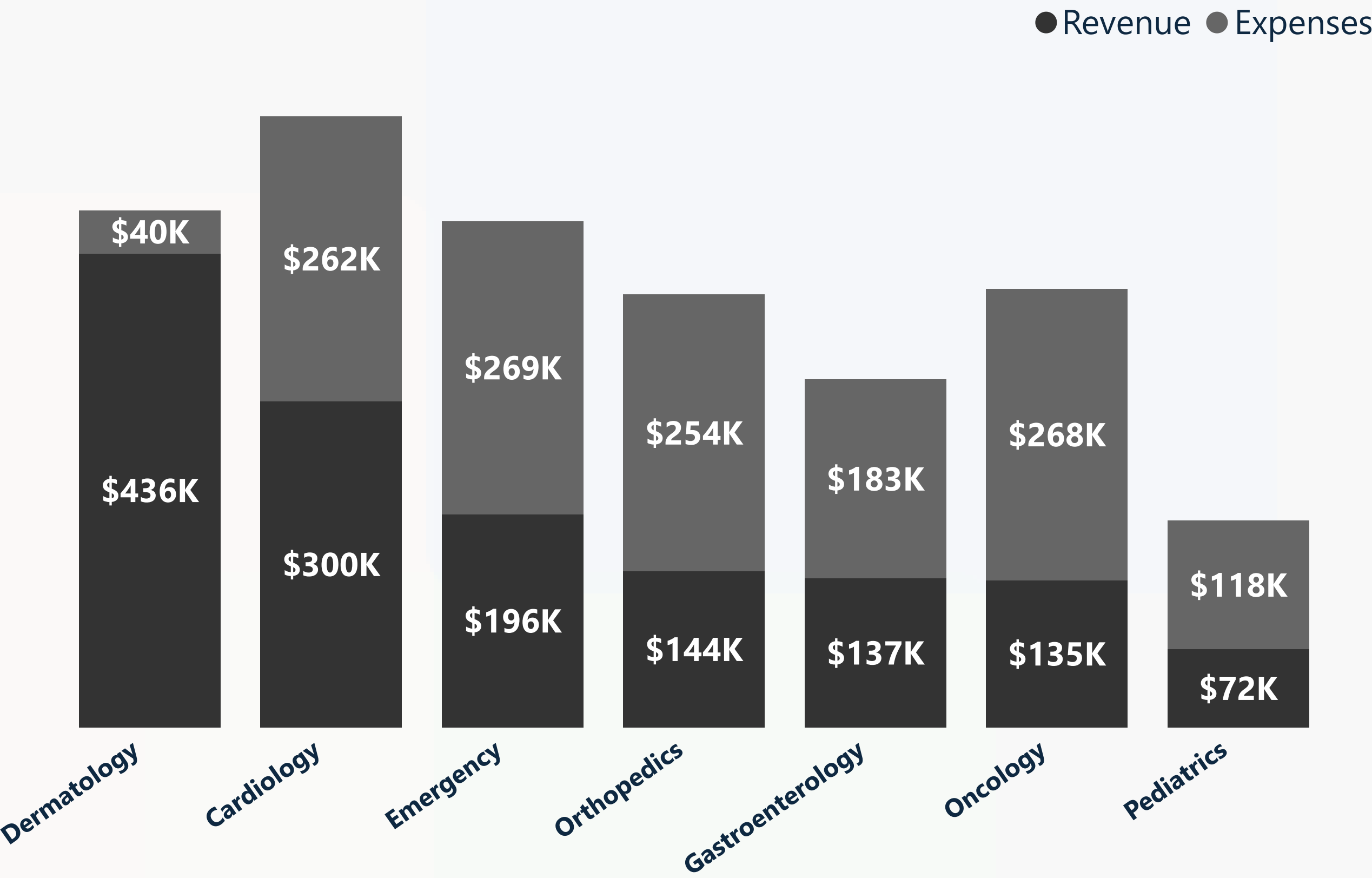


Overview

Break Down of Expenses by Department (2023)

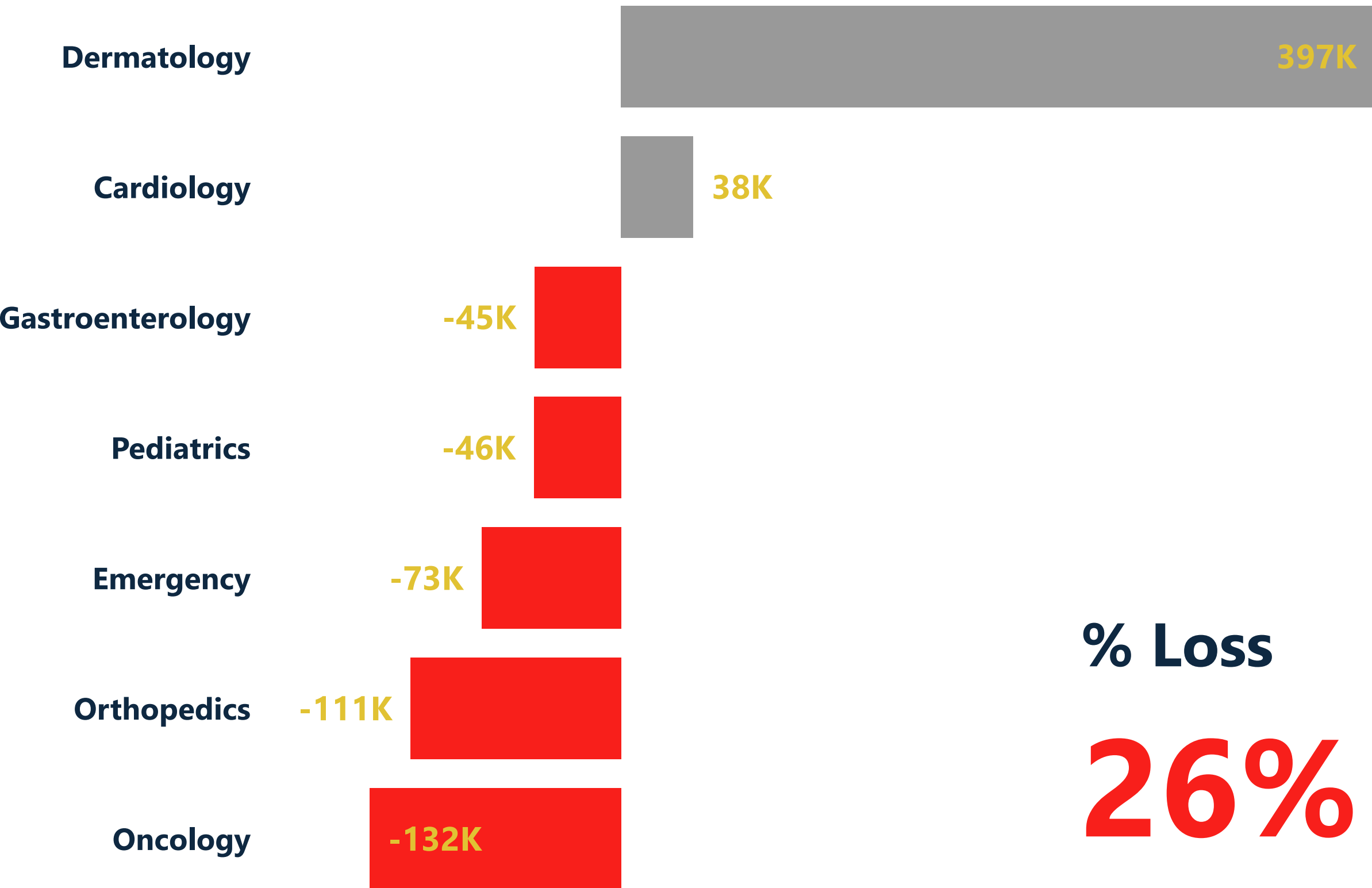
Emergency	\$269,461.39
Oncology	\$267,740.61
Cardiology	\$262,077.1
Orthopedics	\$254,495.45
Gastroenterology	\$182,728.57
Pediatrics	\$117,942.9
Dermatology	\$39,505.58

Revenue vs. Expenses



Breakdown Expenses by Department

Sum of Profit/Loss by Department\_Name



% Loss

26%



# Appointment

Manage and track your patient medical appointments.



Export

+ Add Appointment

## Staff Details

Click on any of the below names to switch view

Emily Carter  
S001

Jessica Miller  
S002

Robert Hughes  
S003

Angela Martinez  
S004

Marcus Chen  
S005

Liam O'Connor  
S006

Emily Taylor  
S007

Priya Singh  
S008

Laura Garcia  
S009

David Wilson  
S010



January 2026							Month	Day
Sun	Mon	Tue	Wed	Thu	Fri	Sat		
28	29	30	31	1	2	3		
4	5	6	7	8	9	10		
11	12	13	14	15	16	17		
18	19	20	21	22	23	24		
25	26	27	28	29	30	31		
1	2	3	4	5	6	7		



Doctor Name

David Wilson

Department

Emergency

No. of Appointment  
Today

2

Avg. Consultation  
time (Mins)

25