

# Formação Power BI Analyst

Desafio de Projeto da DIO

## Sales Report

Data:

01/09/2013



118,73 Mi

Sales

1126 Mil

Unit Sold

9,21 Mi

Total Descontos

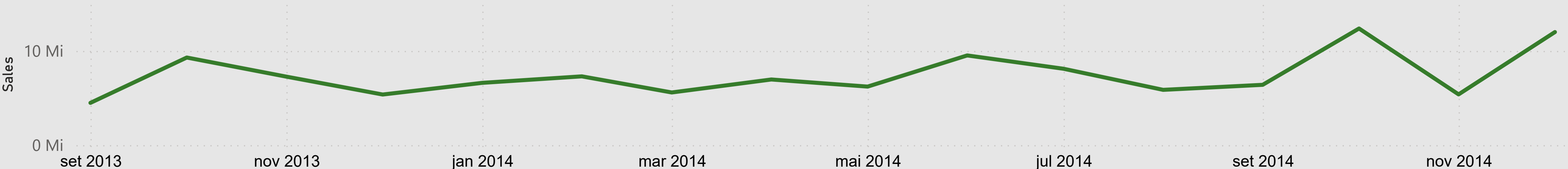
127,93 Mi

Gross Sales

101,83 Mi

COGS

### Sales por Year e Month



### Sales por Segment - Bar

Bar Chart

Pie Chart

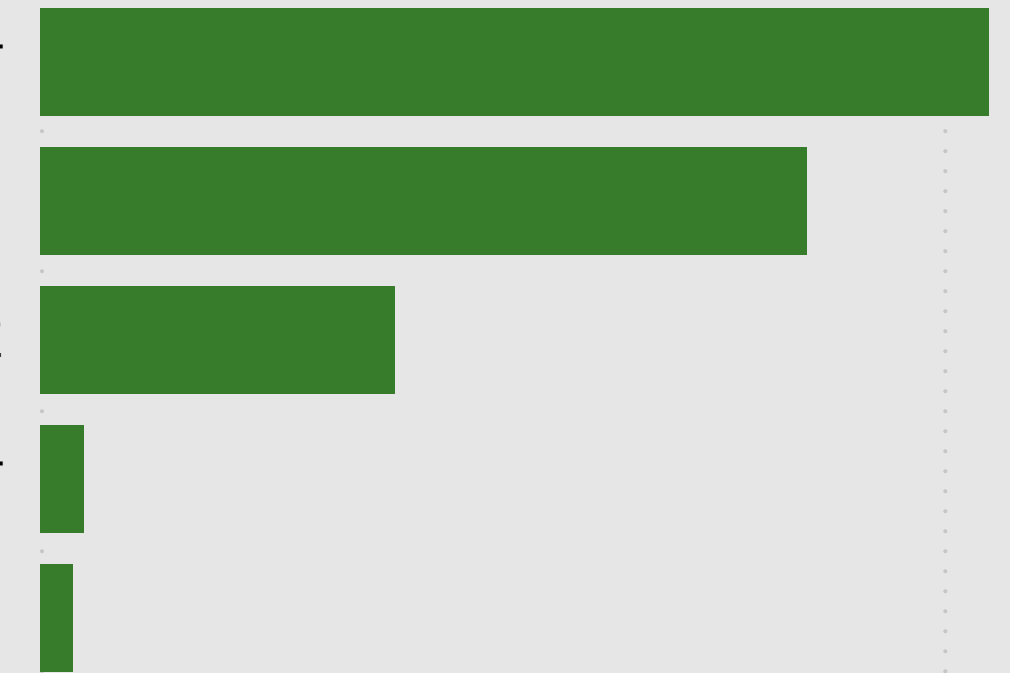
GOVERNMENT

SMALL BUSI...

ENTERPRISE

MIDMARKET

CHANNEL PA...



### Sales por Product

PASEO

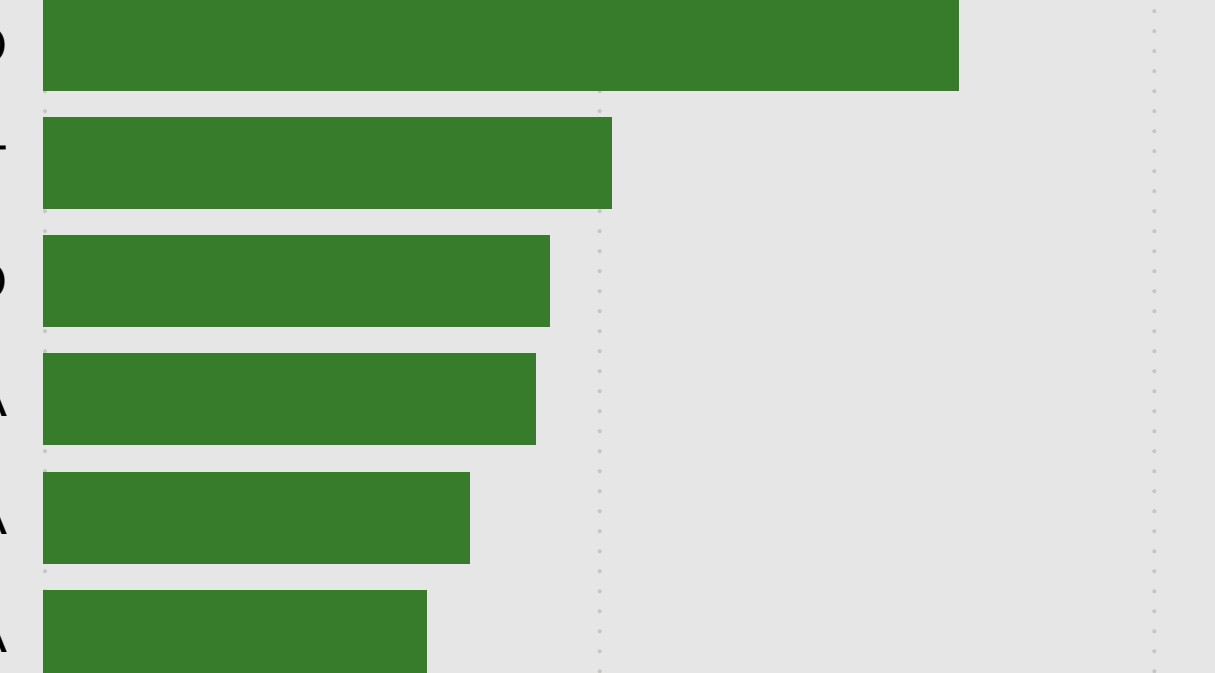
VTT

VELO

AMARILLA

MONTANA

CARRETERA



### Sales por Country - Bar

Bar Chart

Maps

UNITED STATE...

CANADA

FRANCE

GERMANY

MEXICO



# Formação Power BI Analyst

Desafio de Projeto da DIO

## Profit Detail Report

2013

2014

Year



Country

2013

Profit

16.893.702,26

2013

3.878.464,51

2014

13.015.237,75

CANADA  
803.671,78

FRANCE  
811.332,17

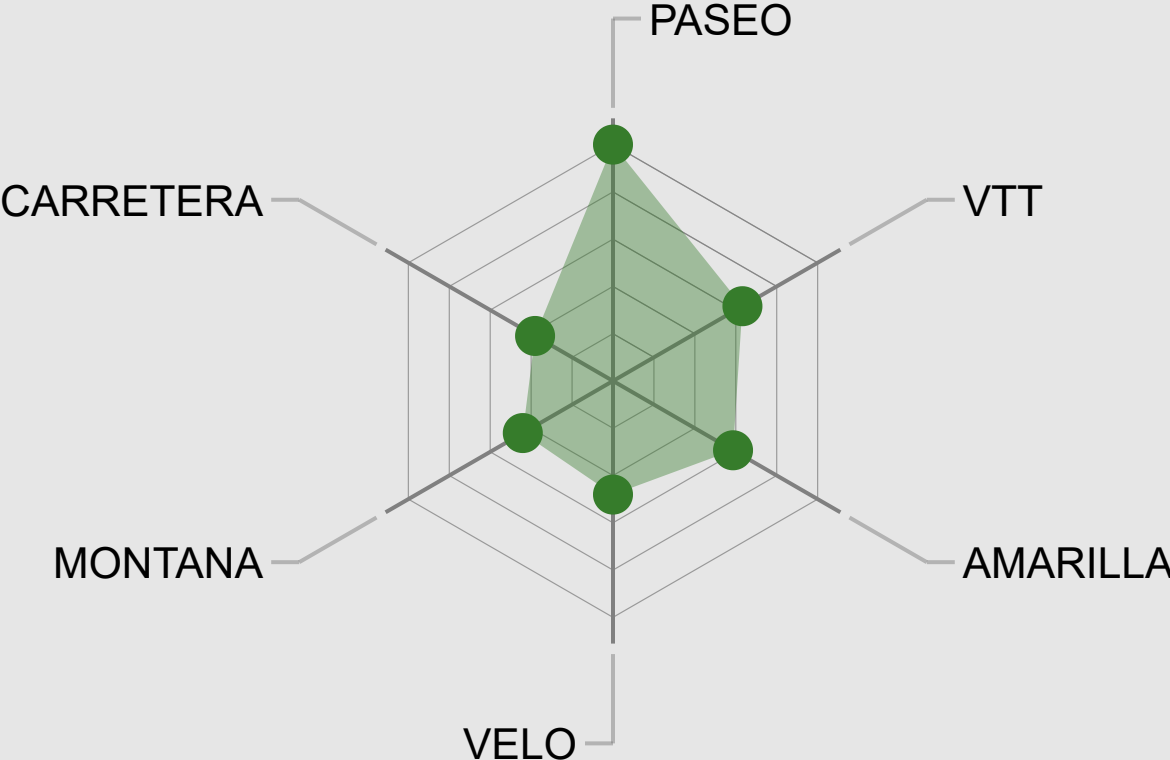
GERMANY  
1.118.219,47

MEXICO  
592.670,26

UNITED STATES OF A.  
552.570,83

### Profit por Product

Axis ● Profit



### Profit por Segment

GOVERNMENT

SMALL BUSINE...

CHANNE...

MI...

### Profit por Quarter

● Aumentar ● Diminuir ● Total

